

ASEAN+3 Regional Economic Outlook 2018 Theme: Resilience and Growth in A Changing World

Report Launch May 3, 2018, Manila



Macroeconomic Prospects and Challenges

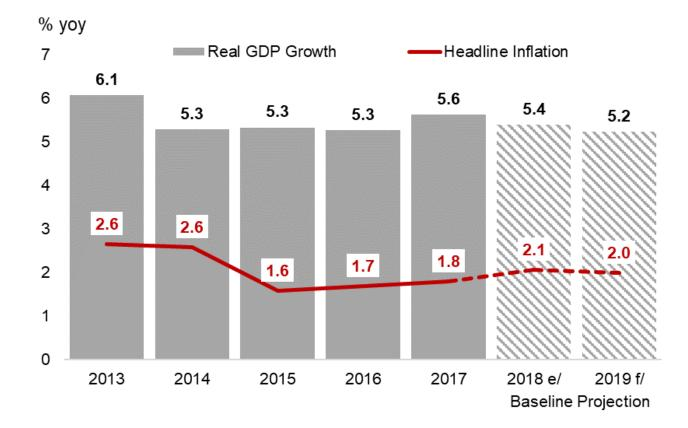
2

Theme: Resilience and Growth in a Changing World



Growth in the ASEAN+3 region is resilient at above 5 percent, boosted by external demand and favourable global economic conditions, plus domestic demand.

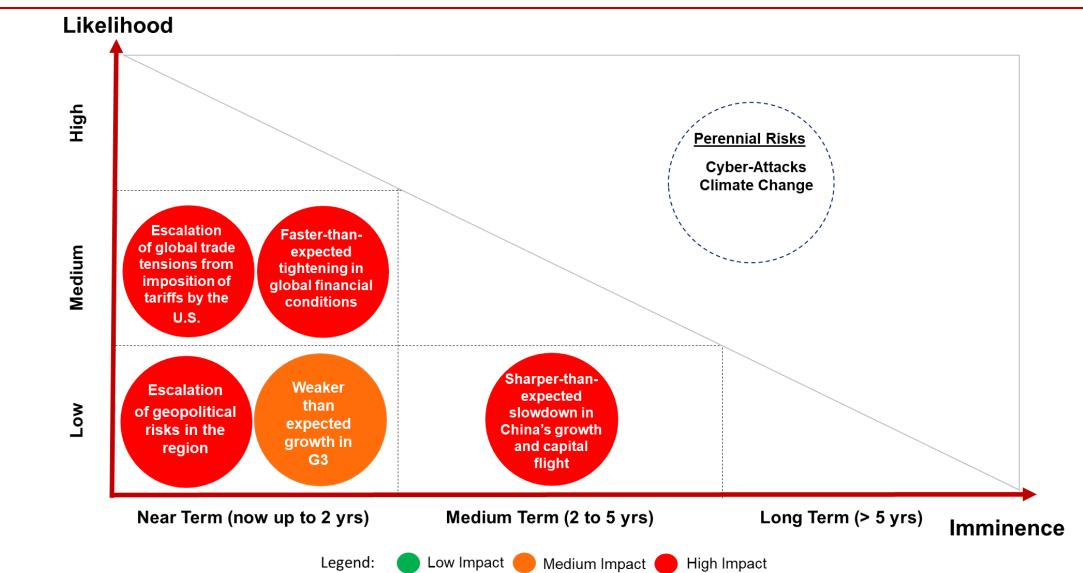
AMRO's Baseline Growth and Inflation Projections



	'17	'18 e/	'19 p/
Real GDP growth % yoy		Latest Estimates (Mar '18)	Latest Estimates (Mar'18)
China	6.9	6.6	6.4
Japan (FY)	1.8	1.3	0.7
Korea	3.1	2.9	2.8
ASEAN-4 & VN	5.4	5.3	5.3
BCLM	6.5	6.6	7.0
HK & SG	3.7	3.2	2.9
ASEAN+3	5.6	5.4	5.2

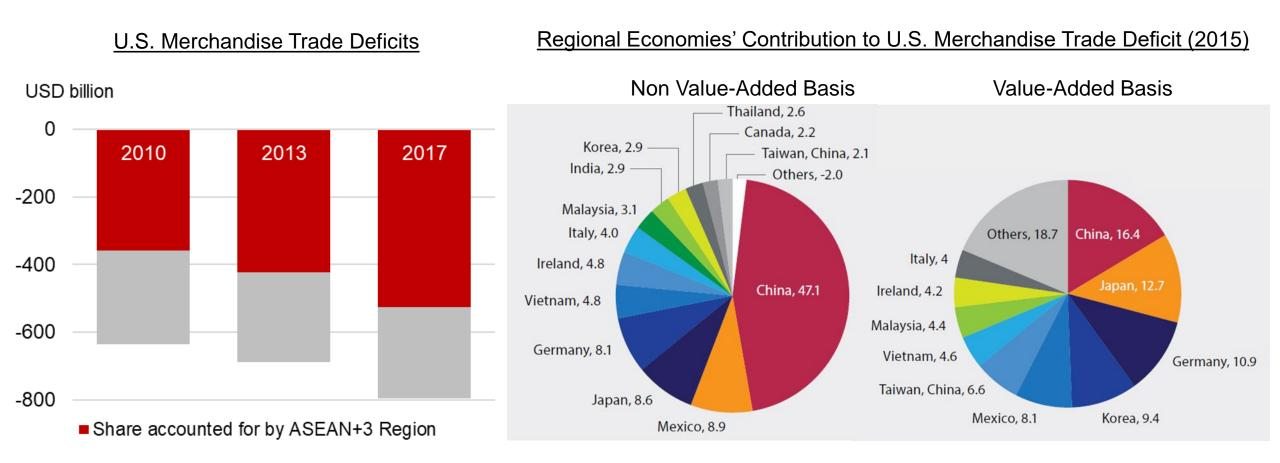


Risks confronting the region are mainly external.



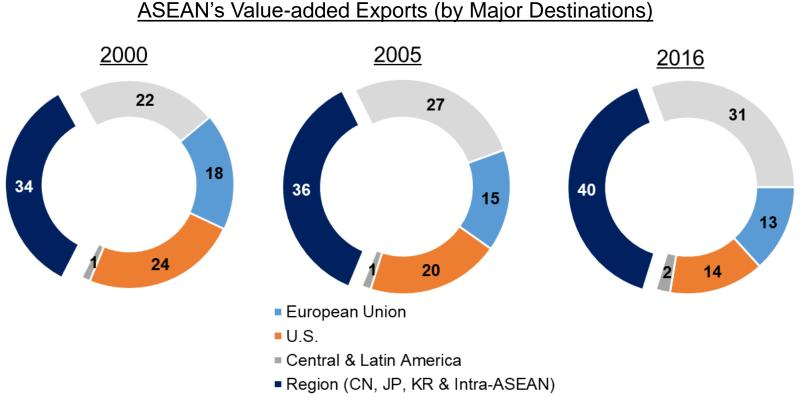


Escalating global trade tensions can derail the region's export growth given its openness to trade and extensive trade linkages through the region's supply chains.





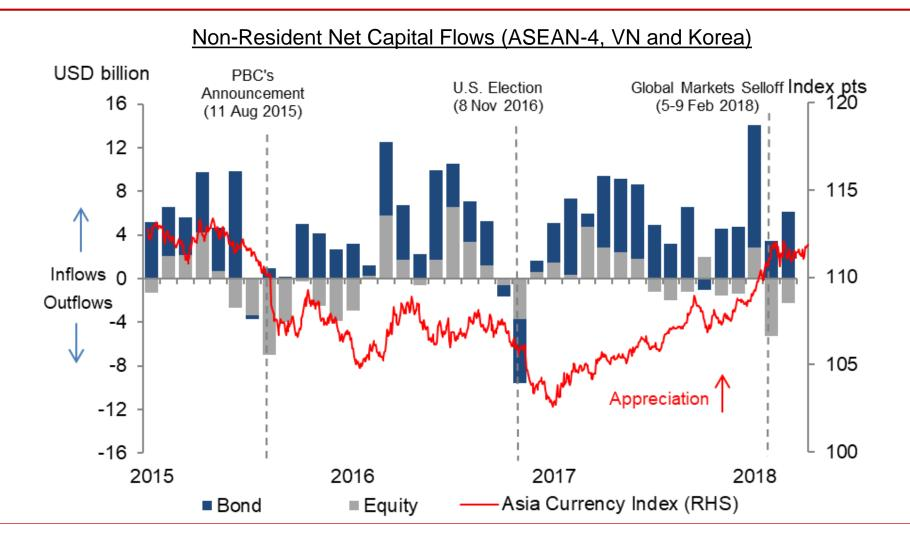
Growing intra-regional demand can partially cushion the impact of external shocks such as trade protectionism



Rest of World



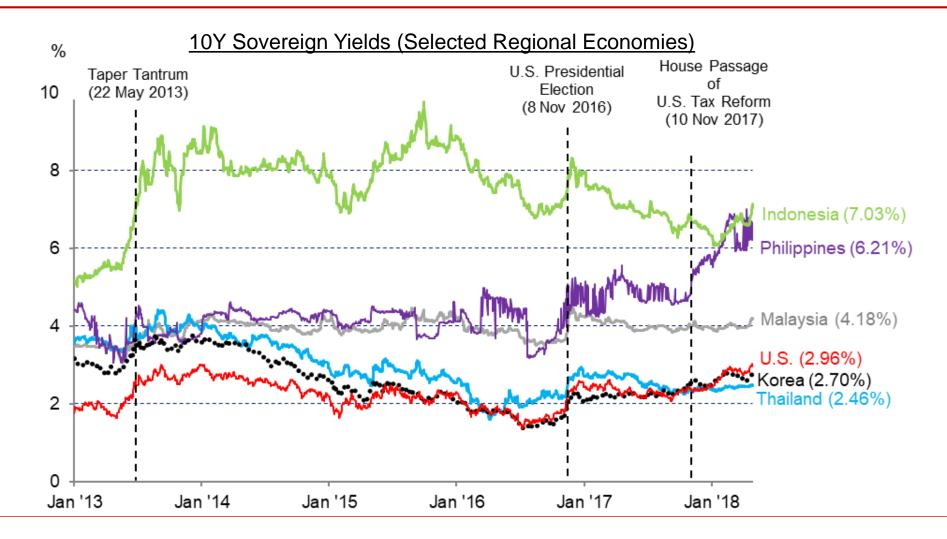
As the region has received large inflows into bond markets, the risk of outflows triggered by global tightening or confidence shocks should be closely monitored.



Source: Bloomberg



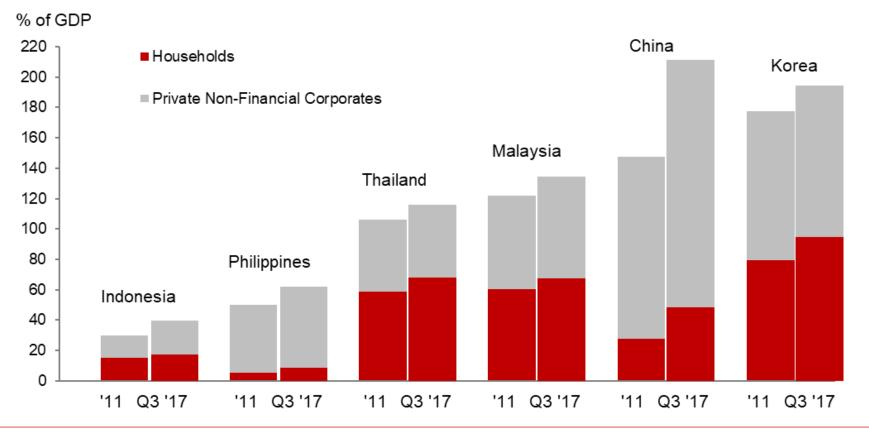
Faster-than expected tightening in global financial conditions, led by the U.S. in response to rising inflation, will pull up yields in the region.





Tightening global financial conditions would have greater impact through rising borrowing costs in economies where vulnerabilities such as debt have built up.

Selected ASEAN+3 Economies: Credit to Households and Private Non-Financial Corporates from All Sectors



Note: Data refers to total credit extended by domestic banks and other private institutions to private households and non-financial corporates. Source: BIS, Haver, AMRO



Most economies are at mid-business cycle where the output gap is small. In the credit cycle, credit growth in most economies is slowing after the peak.

• Economies in mid-business cycle would not need additional policy stimulus to support growth. With the past build-up in credit, policymakers should prioritise financial stability over the growth objective in the near term.

		Credit Cycle			
		Recovery	Expansionary	Slowing	Contractionary
Business Cycle	Early	Brunei Indonesia		Myanmar	
	Mid	Thailand	Hong Kong Vietnam	Cambodia China Korea Lao PDR Malaysia Singapore	
	Late			Japan The Philippines	
	Downturn				

ASEAN+3 Economies in Business and Credit Cycles



Monetary Policy	 Accommodative, but global tightening will constrain policy space. Tightening bias where economies do not need further stimulus and/or where external imbalances are building up. Exchange rate flexibility can continue to cushion impact of external shocks
Fiscal Policy	 Complementing monetary policy to support growth, subject to available fiscal space and fiscal rules, Where there is no need to support growth further, targeted fiscal policy to support structural adjustment.
Macropruden- tial Policy	 Safeguarding financial stability through targeted measures in sectors (e.g. property market) where vulnerabilities have built up.
Structural Policy	 Complementing demand management policies, to raise productive capacity through building physical infrastructure and human capital, and to promote economic diversification in order to improve resilience in the economy.



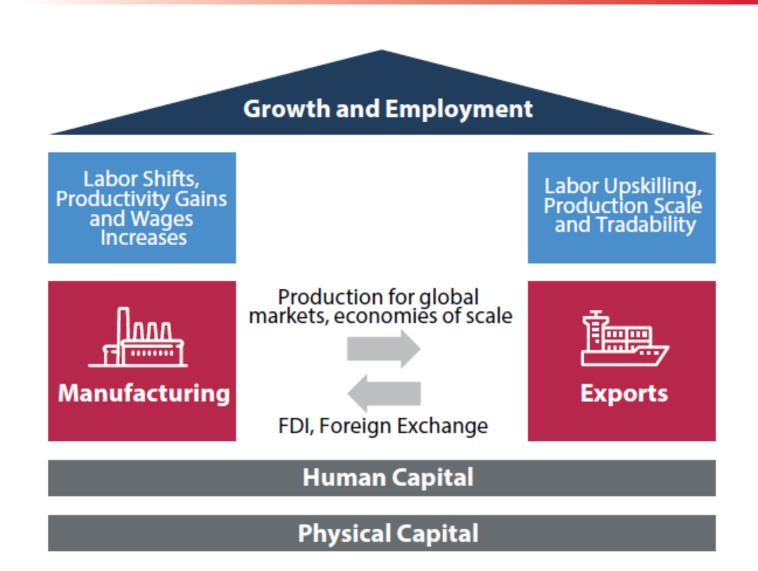
Macroeconomic Prospects and Challenges

2

Theme: Resilience and Growth in a Changing World

"Manufacturing for Exports" Strategy – Driving Growth Convergence



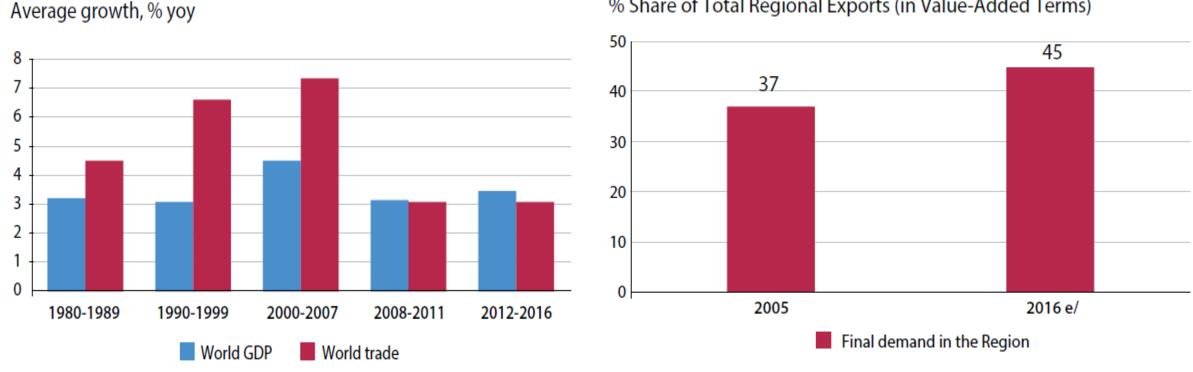




	Growth Driver	Challenges
Global Value Chains (GVCs)	 Integrated the region and made region more competitive Eased entry into global trade for developing ASEAN economies 	 Growing less as countries substitute imported inputs with their own production Amplified transmission of shocks through supply chain across region
Technology	Enabler for services sector	 Reduced demand for low-skilled labor in manufacturing
Services	 Becoming tradable Matching supply with latent demand 	 Productivity, wages and job quality still lagging compared to manufacturing



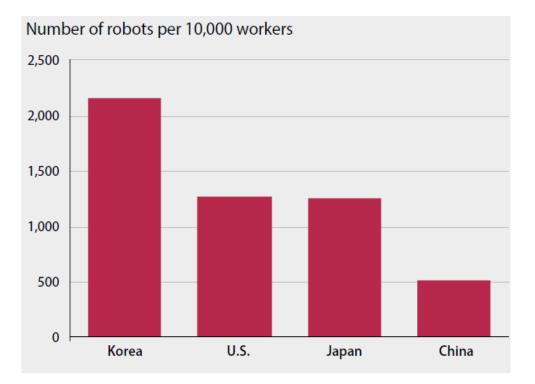
Even as global trade growth slowed, intra-regional trade continues to grow and absorb exports from within the region



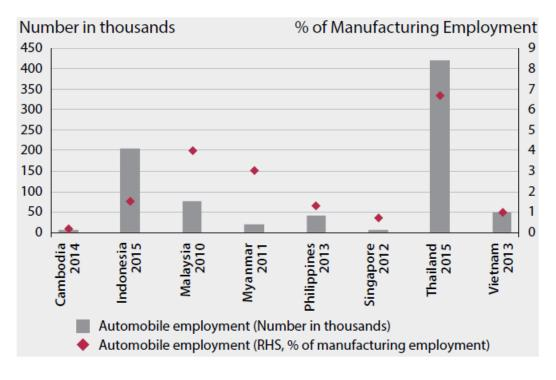
% Share of Total Regional Exports (in Value-Added Terms)



The automobile industry is one example a major industry in the region experiencing rapid technology change and automation, requiring labor to upskill



Robot Density in Automobile Sector

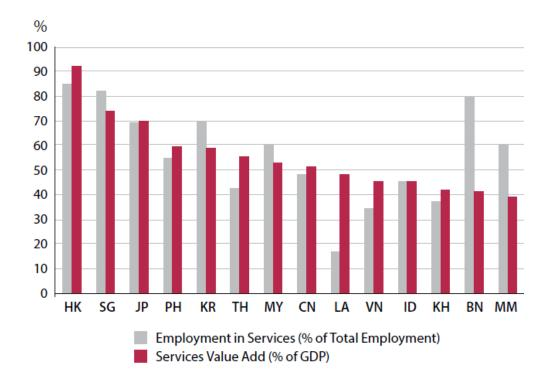


Employment in Automobile Sector

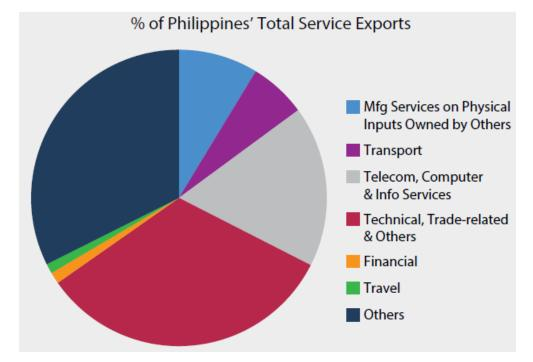


The services sector now accounts for more than half of both GDP and employment in many ASEAN+3 economies, and large shares of value-added content of exports.

Services accounts for more than half of GDP and employment in many regional economies...

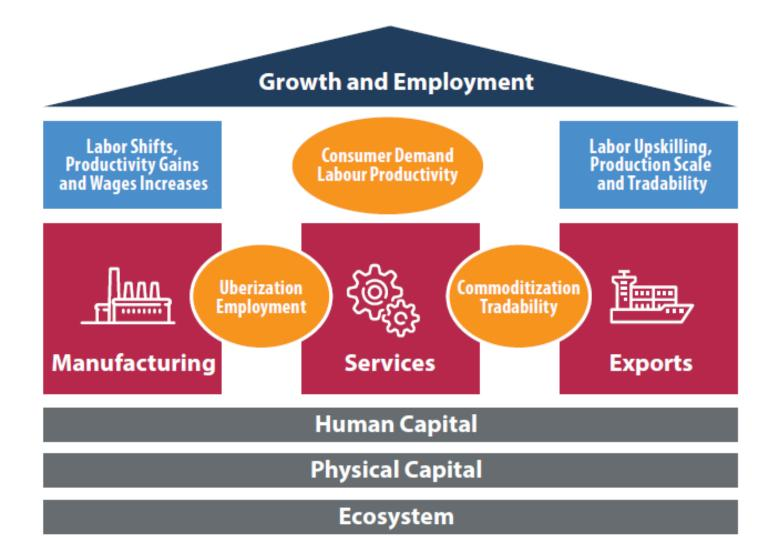


... and BPO sector in the Philippines is a success story, generating employment and growth



An Augmented "Manufacturing for Exports" Strategy?







Our region's strength: Ample buffers and resources for use in investing in region's productive capacity and to deepen integration

Trade	 Maximise benefits from GVC integration through trade facilitation, special economic zones Lower costs of trade through infrastructure investment to increase connectivity
	 Export to meet growing intra-regional demand (e.g. tourism)
Services	 Grow services sector as additional growth engine to manufacturing Raise productivity of services sector through technology and liberalisation, creating skilled jobs in services sector
Labor policies	 Upskilling labor force, while managing social impact on unskilled labor.



Thank You

Contact Us:

ASEAN+3 Macroeconomic Research Office (AMRO)	
Address: 10 Shenton Way, #15-08/9 MAS Building,	
	Singapore 079117
Tel	: +65 6323 9844
Fax	: +65 6323 9827
Email	: vulanhuong@amro-asia.org (PR)
Website	: www.amro-asia.org