

20 Years After the Asian Financial Crisis – A Retrospective and the Way Forward

12 October 2017, Washington DC

Disclaimer: The findings, interpretations, and conclusions expressed in this material represent the views of the author(s) and are not necessarily those of the ASEAN+3 Macroeconomic Research Office (AMRO) or its member authorities. Neither AMRO nor its member authorities shall be held responsible for any consequence of the use of the information contained therein.

ASEAN+3 Regional Economic Outlook (AREO) 2017



Contents



ASEAN+3 Macroeconomic Prospects and Challenges



Thematic Chapter: ASEAN+3 Region 20 Years after the Asian Financial Crisis

ASEAN+3 REGIONAL ECONOMIC OUTLOOK 2017

ASEAN+3 Region: 20 Years after the Asian Financial Crisis



Theme: 20 Years after the Asian Financial Crisis (AFC)



2017 marks twenty years after the Asian Financial Crisis (AFC), a landmark event in the ASEAN+3 region



Shaped the subsequent foundations and trajectory of economic growth and regional integration

Shaped policymakers' perspectives on crisis management and resolution

- Highlighted the urgent need for regional financial cooperation
 - → CMI (2000-09), CMIM (2010 onwards)
 - ➔ Establishment of AMRO as independent macroeconomic surveillance unit supporting the CMIM (2011)



Causes of the Asian Financial Crisis

External/Financial:

- Strong capital inflows & rapid credit growth
- Excessive short-term foreign currency borrowing (lured by the false comfort of fixed or quasi-pegs)
 - Leading to twin mismatches
 (1) Currency mismatches
 (2) Maturity mismatches

Speculative activities in the currency markets by global hedge funds

Domestic Institutional Framework

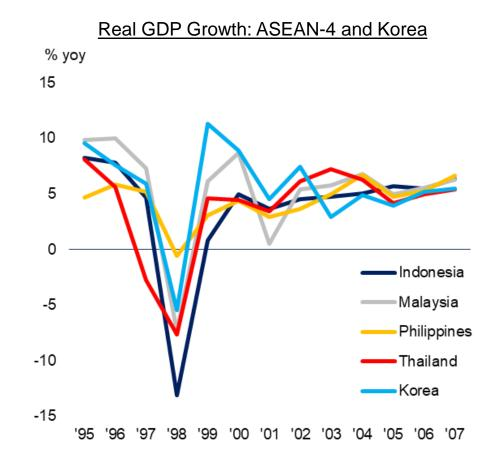
- Weaknesses in financial and corporate systems
- Lax regulation and inadequate supervisory oversight

First Decade Post-AFC: Rebuilding Foundations

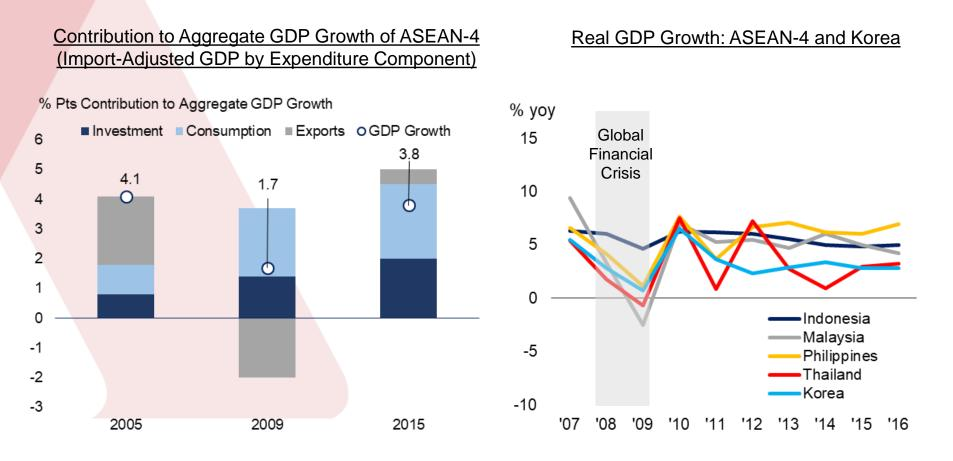


Affected economies were able to rebuild the foundations for economic growth, with exports leading the recovery

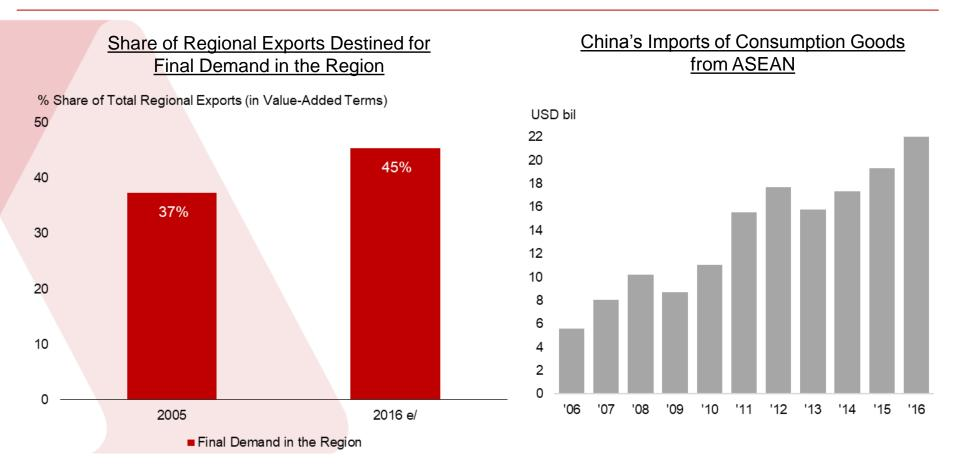
- Economic consolidation after a sharp negative shock
- Painful policy adjustments in exchange rate regimes, fiscal consolidation
- Reforms of corporate and financial sectors (incl. reforms in prudential regulation)



With the onset of the GFC and the European sovereign debt crisis, external demand collapsed, compelling regional economies to rebalance sources of growth

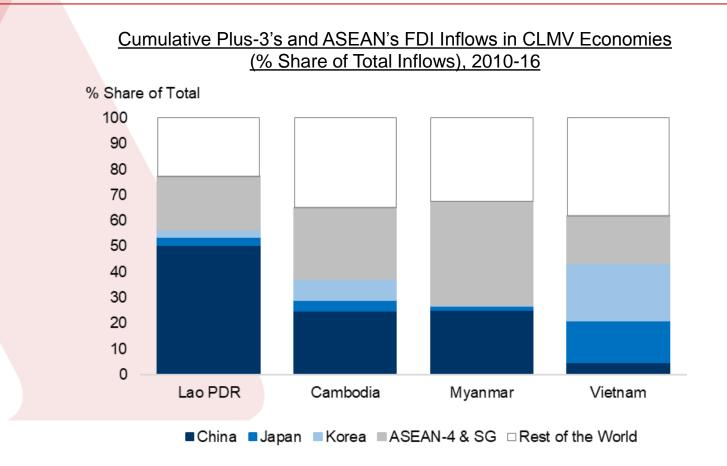


Continuous openness to trade enabled the region to reap the benefits from growing regional integration and the emergence of China



^{*} Regional value-added exports refer to the aggregate of Japan, China, Hong Kong, Korea, Brunei, Cambodia and ASEAN-5 and Singapore. Source: COMTRADE, OECD, AMRO

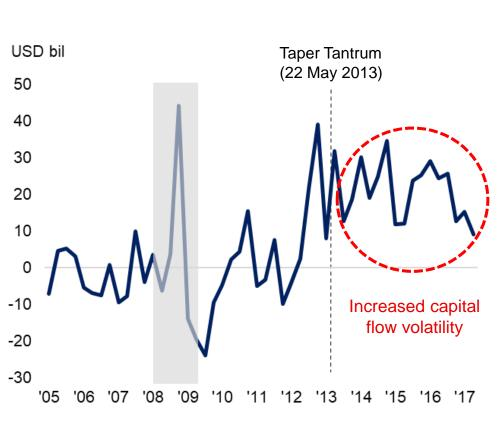
Smaller ASEAN economies (CLMV) have also benefited from the deepening of intra-regional investment, reflecting the recycling of regional savings to productive investment in the region



Challenges Post-GFC: Dealing with Volatile Capital Flows

- Openness to capital flows eased rebalancing towards domestic demand, but posed risks to financial stability
- Lessons from AFC:
 - Focus on risks arising from financial markets and capital outflows (inter-connectedness and contagion risks)
 - Flexible and responsive policy framework (incl. macropru), and strengthening of buffers
 - Greater financial cooperation within the region to deal with external shocks

Portfolio and Other Investment Capital Flows (Net), (ASEAN-4 & Korea), Q1 2005-Q2 2017







The near term risks and challenges confronting the region are mostly external-related

Potential asset price and capital flow volatility as major central banks begins withdrawing monetary stimulus



Lingering uncertainties over the near term U.S. fiscal outlook, affecting risk sentiment

Uncertainties over the potential imposition of trade tariffs by the U.S., and setbacks to multilateral trade deals (e.g. NAFTA re-negotiations), weighing on global trade recovery



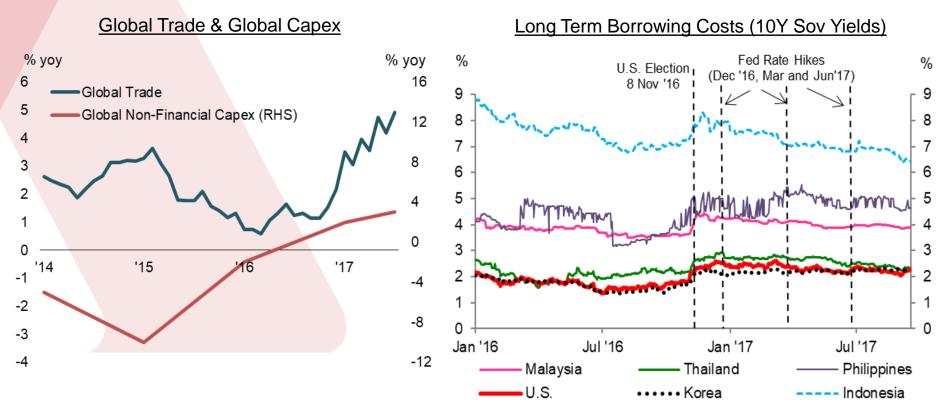
Global risk aversion from tail risks (escalation of geopolitics and weather disruptions)





➔ Balancing growth and financial stability objectives

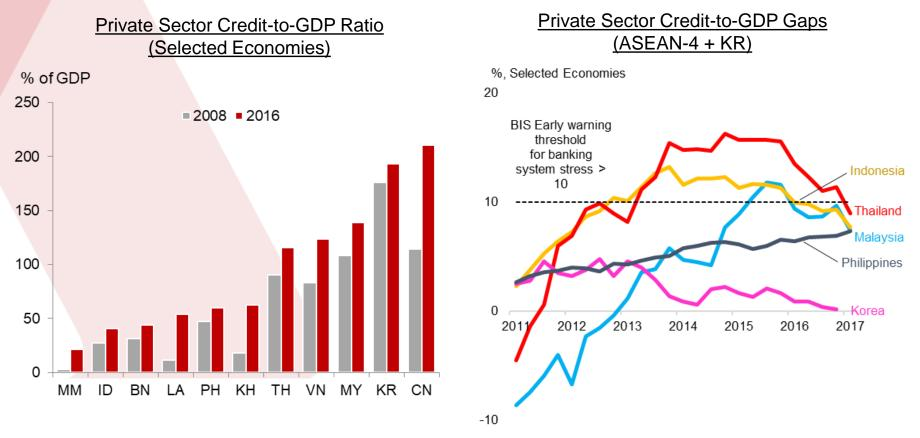
- Improving global trade and capex helped to support regional growth
- However, there are vulnerabilities from a sharper-than-expected rise in borrowing cost (esp. regional economies with large external financing needs)







- ➔ Balancing growth and financial stability objectives
 - Potential distress from stretched private sector balance sheets
 - Some regional economies' credit-to-GDP gap remains positive although narrowing



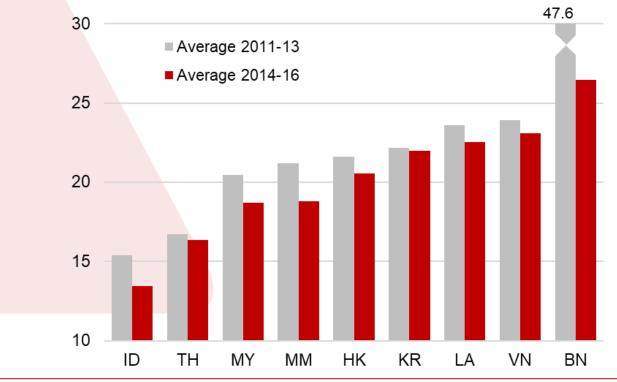




- ➔ Narrowing policy space
 - Tighter fiscal conditions from revenue shortfalls
 - Constrained monetary policy (for economies with built up of financial vulnerabilities)

Central Government Fiscal Revenue Performance

Total Revenue (% of GDP)



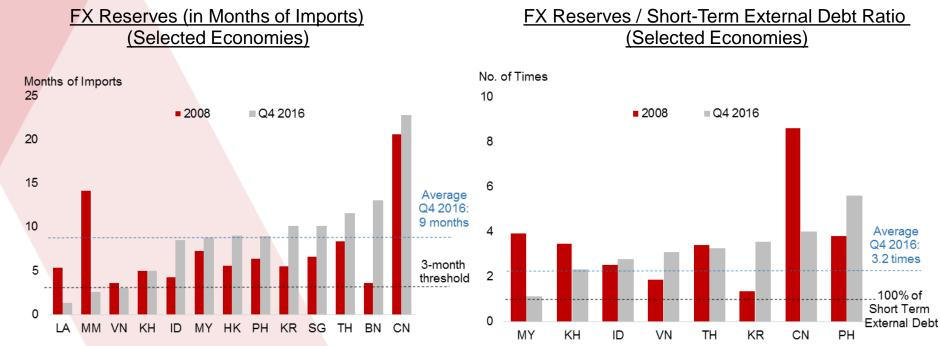
Source: National Authorities, AMRO





II. Buffers

➔ The region's reserve buffers remain adequate by conventional metrics.



Note: Latest data refers to 2012 (for Vietnam), 2014 (for Cambodia), 2015 (for Brunei), Q3 2016 (for Myanmar). For Myanmar and Lao PDR, data reflect imports of both goods and services based on AMRO's calculations. Japan is not included as the JPY is used as one of the reserve currencies.

Note: Latest data refers to 2012 (for Cambodia), Q3 2016 (for Chna), and 2014 and 2016, respectively (for Vietnam). Some member economies have adopted the latest BPM6 (such as Malaysia), which includes local currency-denominated debt held by non-residents in their short term external debt data.





III. Baseline Growth

➔ Growth outlook in the region has turned brighter, with growth in ASEAN+3 being revised upwards to 5.5% in 2017 and 5.2% in 2018 (Mar '17 estimates: +5.2% and +5.1%, respectively)

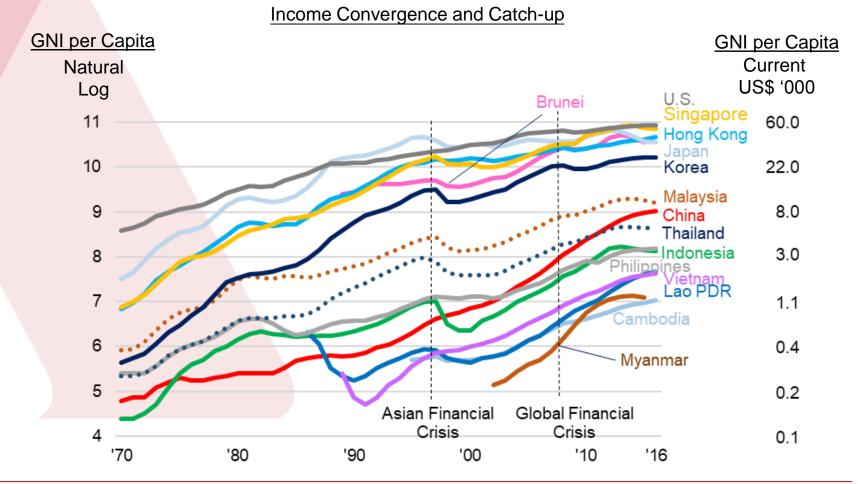
% уоу	2016	2017 e/	2018 p/
ASEAN+3	5.3	5.5	5.2
China	6.7	6.8	6.5
Japan (Fiscal Year)	1.3	1.5	1.1
KR, HK & SG	2.5	3.0	2.8
ASEAN-4 & VN	5.0	5.2	5.3
BCLM	5.5	6.5	6.7





III. Medium to longer term challenges

Stepping up reforms to foster growth potential, ensuring continuous income convergence





Short Term Outlook

→ Are the external risks identified – monetary normalisation, trade protectionism, geopolitics – the main risks to ASEAN+3's growth? Other risks?

Convergence

→ How can ASEAN+3 sustain its growth momentum in catching up to advanced economies?

Regional Integration

→ How can the region integrate further, and does this mean a "decoupling" of the region from the advanced economies?



Thank You

Contact Us:

ASEAN+3 Macroeconomic Research Office (AMRO) Address: 10 Shenton Way, #15-08/9 MAS Building, Singapore 079117 Tel : +65 6323 9844 Fax

: +65 6323 9827

Email : enquiry@amro-asia.org

Website : www.amro-asia.org