

COVID Monitor

Monday, May 11, 2020

4,101,699
Total Cases

1,408,980
Recovered Cases
(34.4%)
2,410,010
Active Cases
(58.8%)

| ASEAN+3 Coronavirus Cases | | | | | | |
|----------------------------|-----------------|--|--|--|--|--|
| 169,7 Total C | | | | | | |
| 112,627 Recovered Cases | 7,400 Deaths | | | | | |
| (66.6%) 49,2 Active (| Cases | | | | | |

| Plus-3 Coronavirus Cases | | | | | | |
|--------------------------------------|---------------------------|--|--|--|--|--|
| 110,65 Total Ca: | | | | | | |
| 96,885 Recovered Cases (87.6%) | 5,517 Deaths (5.0%) | | | | | |
| 8,249 Active Ca (7.5%) | ises | | | | | |

| ASEAN Coronavirus Cases | | | | | |
|-------------------------|--------|--|--|--|--|
| 58,5 | | | | | |
| Total Cases | | | | | |
| 15,742 | 1,883 | | | | |
| Recovered Cases | Deaths | | | | |
| (26.9%) | (3.2%) | | | | |
| 40,9 | 52 | | | | |
| Active C | Cases | | | | |
| (69.9% | %) | | | | |

Statistics

- **Worldwide** confirmed cases <u>surpassed 4 million</u>, with more than 280 thousand confirmed deaths.
- In **China**, 17 new cases were reported yesterday. On Saturday, the first case in more than a month was confirmed in **Wuhan**. On Sunday, five new cases were confirmed in the city, the highest increase in a month.
- In Korea, 35 new cases were reported yesterday, the highest in more than a month.

News

- The increase in cases in **Korea** is related to a <u>small outbreak linked to several nightclubs</u> in Seoul, forcing a temporary shutdown of all night time entertainment venues around the city.
- As of last Thursday, all <u>regions across</u> **China** have been categorized as <u>"low risk"</u>. Over the weekend, the northeastern city of <u>Shulan was reclassified as "high-risk"</u> after a small local cluster of infections was confirmed. Restrictions were re-imposed in the city.
- Japan may <u>lift the state of emergency in some prefectures</u> that have not been strongly affected lately. The nationwide state of emergency is currently set to run through May 31.
- After gradually allowing most economic activity to resume, Malaysia extended its
 <u>Conditional Movement Protection Order</u> (CMCO) until June 9. The CMCO bans large gatherings and interstate travel.
- Following news about the trans-Tasman travel bubble between Australia and New Zealand, the Baltic States (Estonia, Latvia, Lithuania) have agreed on their own travel bubble, opening borders to each other's citizens from May 15 onwards. Travelers from countries outside the bubble will have to quarantine for 14 days.



COVID Monitor

Overview of Confirmed COVID-19 Cases

Data as of 10/5/2020

| Economy | Total Cases | Cases per 1M Population | New Cases | New cases | ΔNew Cases | Δ% New Cases | Total Deaths | New Deaths | Fatality Rate (%) | Total Recovered | Recovery Rate (%) ² | Active Cases |
|-----------------------|-----------------|-------------------------|--------------|---------------|---------------|-----------------|-----------------|---------------|----------------------|--------------------|-----------------------------------|-----------------|
| Global | 4,101,699 | ropulation | 77,690 | (7-uay avg) | -8,255 | 1.9 | 282,709 | | 6.9 | 1,408,980 | 34.4 | 2,410,010 |
| | | | 1,690 | <u>~</u> | -8,255 62 | | , | 3,398 | | | | |
| ASEAN+3 | 169,228 | | | 7 | | 1.0 | 7,400 | 46 | 4.4 | 112,627 | 66.6 | 49,201 |
| Plus-3 | 110,651 | | 169 | 1, | 33 | 0.2 | 5,517 | 17 | 5.0 | 96,885 | 87.6 | 8,249 |
| ASEAN | 58,577 | | 1,521 | | 29 | 2.7 | 1,883 | 29 | 3.2 | 15,742 | 26.9 | 40,952 |
| China | 82,918 | 59 | 17 | M | 3 | 0.0 | 4,633 | 0 | 5.6 | 78,144 | 94.2 | 141 |
| Hong Kong, China | 1,047 | 137 | 3 | | 3 | 0.3 | 4 | 0 | 0.4 | 982 | 93.8 | 61 |
| Japan | 15,777 | 125 | 114 | | 26 | 0.7 | 624 | 17 | 4.0 | 8,127 | 51.5 | 7,026 |
| Korea | 10,909 | 210 | 35 | | 1 | 0.3 | 256 | 0 | 2.3 | 9,632 | 88.3 | 1,021 |
| La de la calc | 44.022 | 52 | 207 | مسم | 446 | 2.0 | 072 | - 44 | 6.0 | 2.000 | 40.3 | 10.261 |
| Indonesia Malaysia | 14,032 6,656 | 200 | 387 67 | | -146 13 | 2.8 1.0 | 973 108 | 14 0 | 6.9 1.6 | 2,698 5,025 | 19.2 75.5 | 10,361 1,523 |
| Philippines | 10,794 | 98 | 184 | ~~~ | 37 | 1.0 | 719 | 15 | 6.7 | 1,924 | 17.8 | 8,151 |
| Singapore | 23,336 | 4,093 | 876 | | 123 | 3.9 | 20 | 0 | 0.1 | 2,721 | 11.7 | 20,595 |
| Thailand | 3,009 | 4,093 | 5 | $\overline{}$ | 123 | 0.2 | 56 | 0 | 1.9 | 2,721 | 92.9 | 20,393 159 |
| mananu | 3,009 | 44 | 5 | | | 0.2 | 50 | U | 1.9 | 2,794 | 92.9 | 159 |
| Brunei Darussalam | 141 | 313 | 0 | | 0 | 0.0 | 1 | 0 | 0.7 | 134 | 95.0 | 6 |
| Cambodia | 122 | 7 | 0 | | 0 | 0.0 | 0 | 0 | 0.0 | 120 | 98.4 | 2 |
| Lao PDR | 19 | 3 | 0 | | 0 | 0.0 | 0 | 0 | 0.0 | 13 | 68.4 | 6 |
| Myanmar | 180 | 3 | 2 | | 1 | 1.1 | 6 | 0 | 3.3 | 72 | 40.0 | 102 |
| Vietnam | 288 | 3 | 0 | ^_ | 0 | 0.0 | 0 | 0 | 0.0 | 241 | 83.7 | 47 |
| | | | | arts. | | | | | | | | |
| Belgium | 53,081 | 4,609 | 485 | | -100 | 0.9 | 8,656 | 75 | 16.3 | 13,642 | 25.7 | 30,783 |
| France | 175,027 | 2,693 | 269 | | -171 | 0.2 | 26,341 | 70 | 15.0 | 55,062 | 31.5 | 93,624 |
| Germany | 171,879 | 2,071 | 555 | | -181 | 0.3 | 7,569 | 20 | 4.4 | 144,400 | 84.0 | 19,910 |
| Italy | 219,070 | 3,637 | 802 | | -281 | 0.4 | 30,560 | 165 | 13.9 | 105,186 | 48.0 | 83,324 |
| Netherlands | 42,627 | 2,467 | 245 | | -44 | 0.6 | 5,440 | 18 | 12.8 | - | - | - |
| Spain | 236,899 | 5,055 | 772 | ~~~ | 51 | 0.3 | 26,621 | 143 | 11.2 | - | - | - |
| Switzerland | 30,305 | 3,505 | 54 | | 10 | 0.2 | 1,833 | 3 | 6.0 | 26,600 | 87.8 | 1,872 |
| UK | 219,183 | 3,259 | 3,923 | | 27 | 1.8 | 31,855 | 268 | 14.5 | - | - | - |
| Australia | 6,948 | 267 | 9 | | -12 | 0.1 | 97 | 0 | 1.4 | 6,167 | 88.8 | 684 |
| Brazil | 162,699 | 770 | 6,638 | | -2,529 | 4.3 | 11,123 | 467 | 6.8 | 64,957 | 39.9 | 86,619 |
| Canada | 70,091 | 1,854 | 1,173 | | -71 | 1.7 | 4,991 | 168 | 7.1 | 32,109 | 45.8 | 32,991 |
| India | 67,161 | 49 | 4,353 | | 1,240 | 6.9 | 2,212 | 111 | 3.3 | 20,969 | 31.2 | 43,980 |
| Iran | 107,603 | 1,279 | 1,383 | | -146 | 1.3 | 6,640 | 51 | 6.2 | 86,143 | 80.1 | 14,820 |
| Russia | 209,688 | 1,430 | 11,012 | | 195 | 5.5 | 1,915 | 88 | 0.9 | 34,306 | 16.4 | 173,467 |
| Turkey | 138,657 | 1,650 | 1,542 | | -4 | 1.1 | 3,786 | 47 | 2.7 | 92,691 | 66.8 | 42,180 |
| US | 1,326,826 | 4,008 | 19,684 | | -5,919 | 1.5 | 79,404 | 728 | 6.0 | - | - | - |

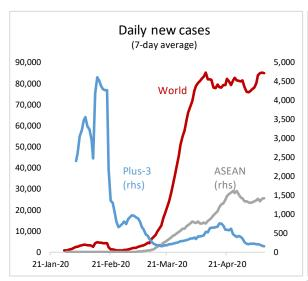
 $Source: Haver\ Analytics,\ sourced\ from\ John\ Hopkins\ University;\ AMRO\ staff\ calculations.$

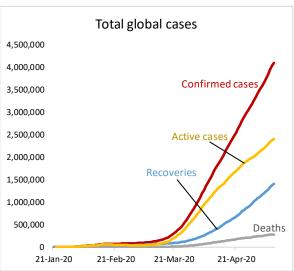
Notes: New cases since previous day. $\Delta \%$ refers to percentage change since previous day. Fatality rate measured as deaths per confirmed infections. 1/ Since January 31, 2020.

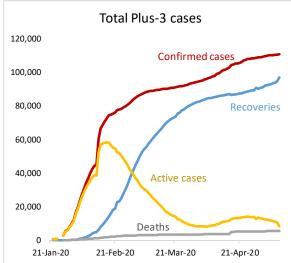
^{2/} Recovery rate is a proxy for the stage of the cycle.

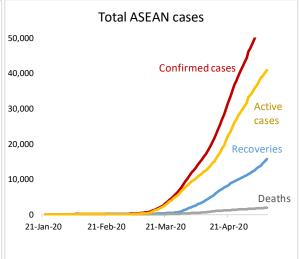


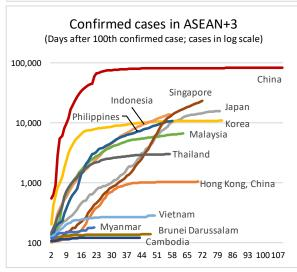
COVID Monitor

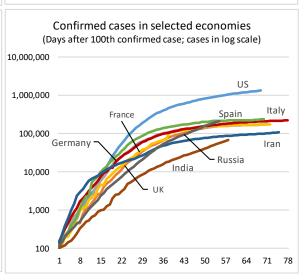












 $Source: Haver\ Analytics, sourced\ from\ John\ Hopkins\ University; AMRO\ staff\ calculations.$