

COVID Monitor

Wednesday, May 20, 2020

Global Coronavirus Cases						
4,897,492 Total Cases						
1,688,630	323,285					
Recovered Cases	Deaths					
(34.5%)	(6.6%)					
2,885,5	77					
Active Cas (58.9%)	ses					

ASEAN+3 Coronavirus Cases						
182,537 Total Cases						
127,713 Recovered Cases (70.0%)	7,926 Deaths (4.3%)					
46,8 Active C (25.79	Cases					

-1					
Plus-3 Coronavirus Cases					
111,495 Total Cases					
100,896	5,669				
Recovered Cases	Deaths				
(90.5%)	(5.1%)				
4,93	30				
Active 0	Cases				
(4.4%	6)				

ASEAN Coronavirus Cases							
71,042 Total Cases							
26,817 Recovered Cases (37.7%)	2,257 Deaths (3.2%)						
41,968 Active Case (59.1%)	s						

Statistics

- More than <u>70,000 cases</u> have now been confirmed within **ASEAN**.
- **Indonesia** and **the Philippines** continue to report elevated incidence of new cases, with <u>486</u> newly confirmed yesterday in Indonesia and <u>224</u> in the Philippines.

News

- In **Korea**, <u>schools are reopening today in a gradual manner</u>, with high school seniors heading back to school first. The school reopening had been delayed by one week amid a new cluster of cases around nightclubs in Seoul.
- In Singapore, new cases outside foreign worker dormitories remain in the lower single digits, with only one new case reported yesterday. The government announced the <u>end of its</u> "circuit breaker" period on June 1 as planned. The opening will be in three phases, starting with further businesses and graduating cohort students. Restaurants, retail stores and all schools will re-open in the second phase.
- The **Philippines** is considering to move its lockdown from the regional to the village level, to better balance reopening its economy with controlling the outbreak.



COVID Monitor

Overview of Confirmed COVID-19 Cases

Data as of 19/5/2020

Economy	Total	Cases per 1M	New	New Cases		ΔNew	Δ% New	Total	New	Fatality	Total	Recovery	Active
Lectionity	Cases	Population	Cases	per 1M Pop.	(7-day avg) ¹	Cases	Cases	Deaths	Deaths	Rate (%)	Recovered	Rate (%) ²	Cases
Global	4,897,492		95,549			7,226	2.0	323,285	4,804	6.6	1,688,630	34.5	2,885,577
ASEAN+3	182,537		1,296		M	187	0.7	7,926	56	4.3	127,713	70.0	46,898
Plus-3	111,495		94		M	52	0.1	5,669	19	5.1	100,896	90.5	4,930
ASEAN	71,042		1,202			135	1.7	2,257	37	3.2	26,817	37.7	41,968
China	82,963	59	0	0.0	M	-9	0.0	4,634	0	5.6	78,241	94.3	88
Hong Kong, China	1,055	138	0	0.0		0	0.0	4	0	0.4	1,025	97.2	26
Japan	16,367	130	62	0.5		42	0.4	768	19	4.7	11,564	70.7	4,035
Korea	11,110	213	32	0.6	_^	19	0.3	263	0	2.4	10,066	90.6	781
Indonesia	18,496	69	486	1.8		-10	2.7	1,221	30	6.6	4,467	24.2	12,808
Malaysia	6,978	210	37	1.1		-10	0.5	114	1	1.6	5,646	80.9	1,218
Philippines	12,942	118	224	2.0		19	1.8	837	6	6.5	2,843	22.0	9,262
Singapore	28,794	5,050	451	79.1		146	1.6	22	0	0.1	10,365	36.0	18,407
Thailand	3,033	45	2	0.0		-1	0.1	56	0	1.8	2,857	94.2	120
Brunei Darussalam	141	313	0	0.0	Λ.,	0	0.0	1	0	0.7	136	96.5	4
Cambodia	122	7	0	0.0		0	0.0	0	0	0.0	122	100.0	0
Lao PDR	19	3	0	0.0	M	0	0.0	0	0	0.0	14	73.7	5
Myanmar	193	4	2	0.0	- 1	-5	1.0	6	0	3.1	104	53.9	83
Vietnam	324	3	0	0.0		-4	0.0	0	0	0.0	263	81.2	61
Belgium	55,791	4,844	232	20.1		-47	0.4	9,108	28	16.3	14,687	26.3	31,996
France	178,428	2,745	874	13.4		560	0.4	28,193	-168	15.8	61,246	34.3	89,157
Germany	177,778	2,142	1,227	14.8		1,045	0.7	8,081	78	4.5	155,681	87.6	14,016
Italy	226,699	3,764	813	13.5		362	0.4	32,169	162	14.2	129,401	57.1	65,129
Netherlands	44,249	2,561	108	6.2		-38	0.2	5,715	21	12.9	-	-	-
Spain	236,899	5,055	431	9.2		-477	0.2	27,778	69	11.7	_	_	_
Switzerland	30,618	3,541	21	2.4	\sim	11	0.1	1,891	5	6.2	27,700	90.5	1,027
UK	248,818	3,700	2,412	35.9		-299	1.0	35,341	545	14.2		-	-
Australia	7,072	272	4	0.2		-10	0.1	100	1	1.4	6,431	90.9	541
Brazil	271,885	1,286	16,517	78.1	مبــــــــــــــــــــــــــــــــــــ	2,229	6.5	17,983	1,130	6.6	106,794	39.3	147,108
Canada	80,493	2,129	1,082	28.6		3	1.4	6,028	68	7.5	40,069	49.8	34,396
India	106,475	78	6,147	4.5	ممسب	1,517	6.1	3,302	146	3.1	42,309	39.7	60,864
Iran	124,603	1,481	2,111	25.1	~_	-183	1.7	7,119	62	5.7	97,173	78.0	20,311
Russia	299,941	2,046	9,263	63.2		337	3.2	2,837	115	0.9	76,130	25.4	220,974
Turkey	151,615	1,804	1,022	12.2		-136	0.7	4,199	28	2.8	112,895	74.5	34,521
US	1,525,519	4,608	20,165	60.9		-1,322	1.3	91,784	1,574	6.0	289,392	19.0	1,144,343

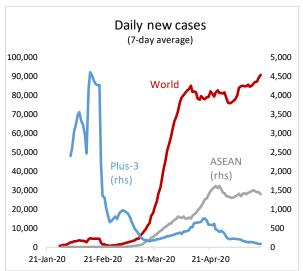
 $Source: Haver\ Analytics,\ sourced\ from\ John\ Hopkins\ University;\ AMRO\ staff\ calculations.$

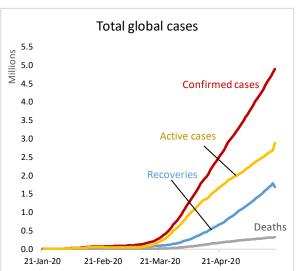
Notes: New cases since previous day. Δ % refers to percentage change since previous day. Fatality rate measured as deaths per confirmed infections. 1/ Since January 31, 2020.

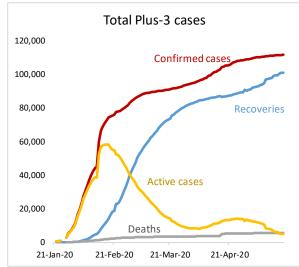
^{2/} Recovery rate is a proxy for the stage of the cycle.

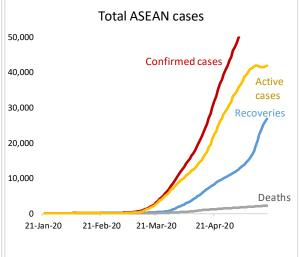


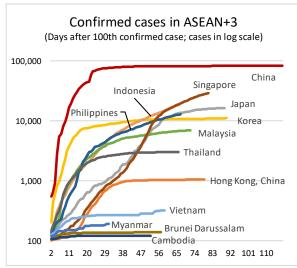
COVID Monitor

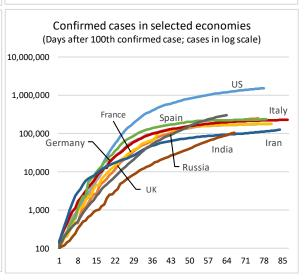












 $Source: Haver\ Analytics, sourced\ from\ John\ Hopkins\ University; AMRO\ staff\ calculations.$