

COVID Monitor

Thursday, May 21, 2020

Global Coronavirus Cases

4,996,472
Total Cases

1,897,466
Recovered Cases
(38.0%)

2,770,891
Active Cases
(55.5%)

ASEAN+3 Coronavirus Cases					
184,129 Total Cases					
128,916 Recovered Cases (70.0%)	7,953 Deaths (4.3%)				
47,260 Active Cases (25.7%)	. ,				

Plus-3 Coronavirus Cases						
111,507 Total Cases						
100,965 Recovered Cases (90.5%)	5,670 Deaths (5.1%)					
	4,872 tive Cases (4.4%)					

ASEAN Coronavirus Cases						
72,622 Total Cases						
27,951 Recovered Cases (38.5%)	2,283 Deaths (3.1%)					
42,388 Active Cases (58.4%)						

Statistics

- Worldwide confirmed cases surpassed 4.9 million.
- Around <u>1,600 new cases</u> were reported across the **ASEAN+3 region** yesterday.
- Indonesia reported its <u>highest daily increase with 693 newly confirmed cases</u>.
- Around the globe, Latin America continues to be the latest major hotspot for infections.
 Brazil reported its two highest daily incidences in a row, with almost 20,000 new cases yesterday or 93 new cases per million population. Cases in Peru have surpassed 100,000;
 Mexico and Chile have reported more than 56 and 53 thousand cases, respectively.

News

- **Japan** will <u>lift the state of emergency in Osaka, Kyoto and Hyogo prefectures</u> as early as today, while the emergency restrictions will remain in place in Tokyo, three neighboring prefectures and Hokkaido. The decision is expected to be formalized today.
- Chinese doctors observe that the <u>coronavirus pathogen has changed from the original outbreak</u> in Wuhan to the latest clusters in Jilin and Heilongjiang province. Recent cases appear to have a longer incubation period without symptoms—making it even harder to catch before they spread—and take longer to recover.
- Cambodia has <u>lifted a travel ban</u> on visitors from Iran, Italy, Germany, Spain, France and the
 United States. Visitors from those countries need to present a recent negative test
 certificate and \$50,000 health insurance coverage. The country will also <u>reopen museums</u>
 amid protective measures. Cambodia has not reported any new cases in more than 5 weeks;
 all of its infected patients have recovered.



COVID Monitor

Overview of Confirmed COVID-19 Cases

Data as of 20/5/2020

Economy	Total Cases	Cases per 1M Population	New Cases	New Cases per 1M Pop.	New Cases (7-day avg) ¹	ΔNew Cases	Δ% New Cases	Total Deaths	New Deaths	Fatality Rate (%)	Total Recovered	Recovery Rate (%) ²	Active Cases
Global	4,996,472		98,980			3,431	2.0	328,115	4,830	6.6	1,897,466	38.0	2,770,891
ASEAN+3	184,129		1,592		<u>^</u>	296	0.9	7,953	27	4.3	128,916	70.0	47,260
Plus-3	111,507		12		<u>^</u>	-82	0.0	5,670	1	5.1	100,965	90.5	4,872
ASEAN	72,622		1,580			378	2.2	2,283	26	3.1	27,951	38.5	42,388
China	82,963	59	0	0.0	M	0	0.0	4,634	0	5.6	78,241	94.3	88
Hong Kong, China	1,055	138	0	0.0	,	0	0.0	4	0	0.4	1,025	97.2	26
Japan	16,367	130	0	0.0	~ ~	-62	0.0	768	0	4.7	11,564	70.7	4,035
Korea	11,122	214	12	0.2	$\overline{}$	-20	0.0	264	1	2.4	10,135	91.1	723
Korea	11,122	214	12	0.2		-20	0.1	204		2.4	10,133	31.1	723
Indonesia	19,189	71	693	2.6		207	3.7	1,242	21	6.5	4,575	23.8	13,372
Malaysia	7,009	211	31	0.9		-6	0.4	114	0	1.6	5,706	81.4	1,189
Philippines	13,221	120	279	2.5		55	2.2	842	5	6.4	2,932	22.2	9,447
Singapore	29,364	5,150	570	100.0		119	2.0	22	0	0.1	11,207	38.2	18,135
Thailand	3,034	45	1	0.0		-1	0.0	56	0	1.8	2,888	95.2	90
Brunei Darussalam	141	313	0	0.0	<u>~</u>	0	0.0	1	0	0.7	136	96.5	4
Cambodia	122	7	0	0.0	, <u></u>	0	0.0	0	0	0.0	122	100.0	0
Lao PDR	19	3	0	0.0	M	0	0.0	0	0	0.0	14	73.7	5
Myanmar	199	4	6	0.1	——————————————————————————————————————	4	3.1	6	0	3.0	108	54.3	85
Vietnam	324	3	0	0.0	~~~	0	0.0	0	0	0.0	263	81.2	61
Belgium	55,983	4,861	192	16.7		-40	0.3	9,150	42	16.3	14,847	26.5	31,986
France	181,700	2,796	3,272	50.3		2,398	1.8	28,193	110	15.5	61,713	34.0	91,852
Germany	178,473	2,151	695	8.4		-532	0.4	8,144	63	4.6	156,966	87.9	13,363
Italy	227,364	3,775	665	11.0		-148	0.3	32,330	161	14.2	132,282	58.2	62,752
Netherlands	44,447	2,572	198	11.5		90	0.4	5,748	33	12.9	-	-	-
Spain	236,899	5,055	518	11.1	~~	87	0.2	27,888	110	11.8	-	-	-
Switzerland	30,658	3,546	40	4.6		19	0.1	1,892	1	6.2	27,800	90.7	966
UK	249,619	3,712	801	11.9		-1,611	0.3	35,704	363	14.3	-	-	-
	7.004	272		0.0			0.1	100			6.470	04.4	F44
Australia	7,081	273	9	0.3		5	0.1	100	0	1.4	6,470	91.4	511
Brazil	291,579	1,379	19,694	93.2		3,177	7.2	18,859	876	6.5	116,683	40.0	156,037
Canada	81,575	2,157	1,082	28.6		0	1.3	6,150	122	7.5	40,793	50.0	34,632
India	112,028	82	5,553	4.1		-594	5.2	3,434	132	3.1	45,422	40.5	63,172
Iran	126,949	1,509	2,346	27.9		235	1.9	7,183	64	5.7	98,808	77.8	20,958
Russia	308,705	2,106	8,764	59.8		-499	2.9	2,972	135	1.0	85,392	27.7	220,341
Turkey	152,587	1,816	972	11.6		-50	0.6	4,222	23	2.8	113,987	74.7	34,378
US	1,548,743	4,678	23,224	70.2		3,059	1.5	93,301	1,517	6.0	294,312	19.0	1,161,130

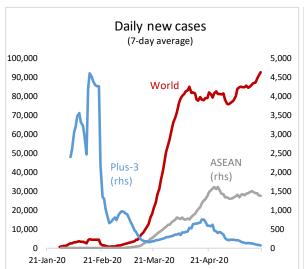
Source: Haver Analytics, sourced from John Hopkins University; AMRO staff calculations.

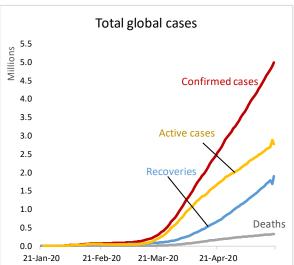
Notes: New cases since previous day. Δ% refers to percentage change since previous day. Fatality rate measured as deaths per confirmed infections.

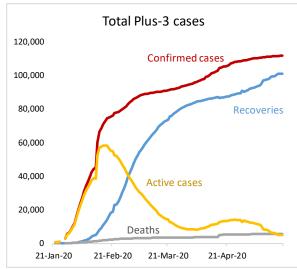
^{1/} Since January 31, 2020.
2/ Recovery rate is a proxy for the stage of the cycle.

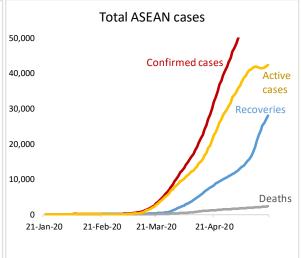


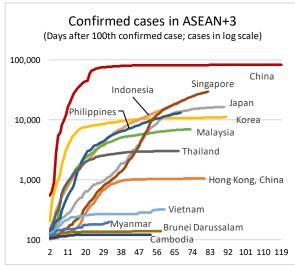
COVID Monitor

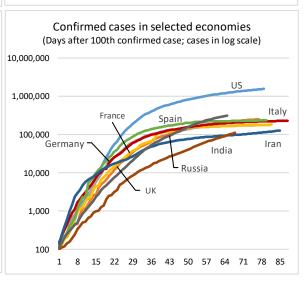












Source: Haver Analytics, sourced from John Hopkins University; AMRO staff calculations.