

COVID Monitor

Wednesday, May 06, 2020

Global Coronavirus Cases					
	3,662,691 Total Cases				
1,198,832 Recovered Cases (32.7%)		257,239 Deaths (7.0%)			
	2,206,620 Active Cases (60.2%)				

ASEAN+3 Coronavirus Cases					
161,229 Total Cases					
106,575 Recovered Cases (66.1%)	7,142 Deaths (4.4%)				
47,51 Active Ca (29.5%)	ises				

Plus-3 Coronavirus Cases						
109,98 Total Cas						
93,596 Recovered Cases	5,448					
(85.1%)	(5.0%)					
10,93	8					
Active Ca	ises					
(9.9%)						

ASEAN Coronavirus Cases						
51,247 Total Cases						
1,694 Deaths						
(3.3%)						

Statistics

- More than 160,000 cases have been confirmed across the ASEAN+3 region.
- Indonesia confirmed 484 new cases, its highest daily increase yet.
- Malaysia recorded 30 new cases yesterday, the lowest number in almost 8 weeks.
- Outside of the region, cases in **Russia**, **India**, and **Brazil** continue to grow rapidly.
- In the **United States**, deaths from COVID-10 have surpassed 70,000 among more than 1.2 million confirmed cases.

News

- In **China**, several <u>tourist attractions have reopened</u> after three months, under strict social distancing and health measures, and with limited visitor traffic. In Beijing, the Palace Museum, known as the Forbidden City, and several other museums opened on May 1. Shanghai Disneyland will reopen on May 11.
- Hong Kong announced a <u>further relaxation of its social distancing measures</u>. From Friday, as
 long as certain precautionary measures are in place, most public entertainment venues can
 reopen and people will be allowed to go out in groups of up to eight. The government also
 announced plans for students to return to school, starting May 27.

Due to a public holiday, the Covid Monitor will resume on Friday, May 8.



COVID Monitor

Overview of Confirmed COVID-19 Cases

Data as of 5/5/2020

Economy	Total Cases	Cases per 1M Population	New Cases	New cases (7-day avg) ¹	ΔNew Cases	Δ% New Cases	Total Deaths	New Deaths	Fatality Rate (%)	Total Recovered	Recovery Rate (%) ²	Active Cases
Global	3,662,691	ropulation	79,636	(/-day avg)	3,310	2.2	257,239	5,702	7.0	1,198,832	32.7	2,206,620
ASEAN+3	161,229		1,525	~	10	1.0	7,142	44	4.4	106,575	66.1	47,512
Plus-3	109,982		179	M	-27	0.2	5,448	21	5.0	93,596	85.1	10,938
ASEAN	51,247		1,346	. ~~~	37	2.7	1,694	23	3.3	12,979	25.3	36,574
7.527.114	31,247		1,540		- 37	2.7	1,054	23	3.3	12,575	25.5	30,374
China	82,883	59	2	W	1	0.0	4,633	0	5.6	78,847	95.1	-597
Hong Kong, China	1,040	136	0		-1	0.0	4	0	0.4	920	88.5	116
Japan	15,253	121	175		-26	1.2	556	20	3.6	4,496	29.5	10,201
Korea	10,806	208	2		-1	0.0	255	1	2.4	9,333	86.4	1,218
				مس ر								
Indonesia	12,071	45	484		89	4.2	872	8	7.2	2,197	18.2	9,002
Malaysia	6,383	192	30		-25	0.5	106	1	1.7	4,567	71.5	1,710
Philippines	9,684	88	199		-63	2.1	637	14	6.6	1,408	14.5	7,639
Singapore	19,410	3,404	632	`	59	3.4	18	0	0.1	1,519	7.8	17,873
Thailand	2,988	44	1		-17	0.0	54	0	1.8	2,747	91.9	187
Brunei Darussalam	138	306	0	M	0	0.0	1	0	0.7	131	94.9	6
Cambodia	122	7	0		0	0.0	0	0	0.0	120	98.4	2
Lao PDR	19	3	0	$\overline{\mathcal{M}}$	0	0.0	0	0	0.0	9	47.4	10
Myanmar	161	3	0		-6	0.0	6	0	3.7	49	30.4	106
Vietnam	271	3	0	~~~	0	0.0	0	0	0.0	232	85.6	39
Victiaiii	2/1	3		~ ~	- 0	0.0		<u> </u>	0.0	232	05.0	33
Belgium	50,509	4,386	242		-119	0.5	8,016	92	15.9	12,441	24.6	30,052
France	168,935	2,599	1,049		435	0.6	25,498	330	15.1	51,803	30.7	91,634
Germany	167,007	2,013	855		367	0.5	6,993	0	4.2	135,100	80.9	24,914
Italy	213,013	3,536	1,075		-146	0.5	29,315	236	13.8	85,231	40.0	98,467
Netherlands	41,087	2,378	317		118	0.8	5,168	86	12.6	-	-	-
Spain	236,899	5,055	1,318		773	0.6	25,613	185	10.8	-	-	-
Switzerland	30,009	3,470	28		-48	0.1	1,795	11	6.0	25,400	84.6	2,814
UK	194,990	2,899	4,406		421	2.3	29,427	693	15.1	-	-	-
Australia	6,875	265	28		3	0.4	97	1	1.4	5,975	86.9	803
Brazil	115,455	546	6,835		41	6.3	7,938	571	6.9	48,221	41.8	59,296
Canada	63,215	1,672	1,258		-195	2.0	4,190	187	6.6	27,006	42.7	32,019
India	49,400	36	2,963		-969	6.4	1,693	127	3.4	14,142	28.6	33,565
Iran	99,970	1,188	1,323		100	1.3	6,340	63	6.3	80,475	80.5	13,155
Russia	155,370	1,060	10,102		-479	7.0	1,451	95	0.9	19,865	12.8	134,054
Turkey	129,491	1,541	1,832		218	1.4	3,520	59	2.7	73,285	56.6	52,686
US	1,202,202	3,631	23,895		1,595	2.0	70,954	2,140	5.9	-	-	-

 $Source: Haver\ Analytics,\ sourced\ from\ John\ Hopkins\ University;\ AMRO\ staff\ calculations.$

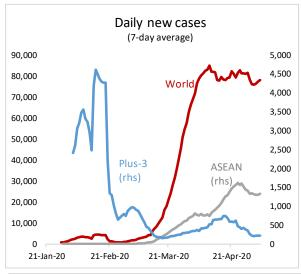
Notes: New cases since previous day. $\Delta\%$ refers to percentage change since previous day. Fatality rate measured as deaths per confirmed infections.

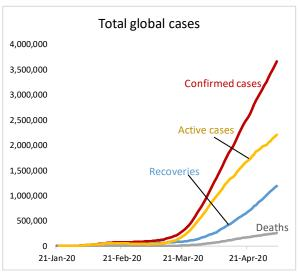
^{1/} Since January 31, 2020.

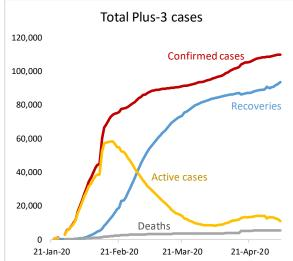
 $[\]ensuremath{\mathrm{2/\,Recovery}}$ rate is a proxy for the stage of the cycle.

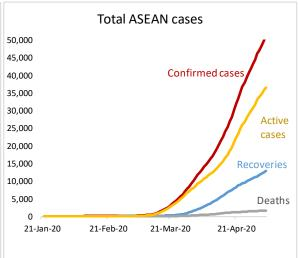


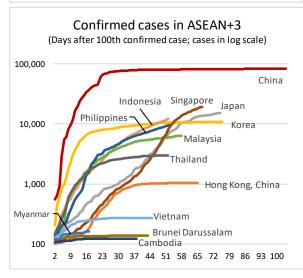
COVID Monitor

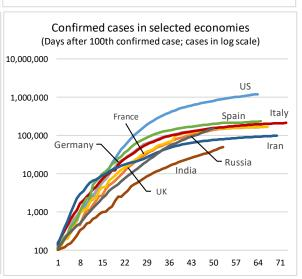












Source: Haver Analytics, sourced from John Hopkins University; AMRO staff calculations.