

COVID Monitor

Friday, April 17, 2020

| Global Coronavirus Cases | | | | | | |
|----------------------------|-------------------|--|--|--|--|--|
| 2,152,646 Total Cases | | | | | | |
| 542,107 Recovered Cases | 143,801 Deaths | | | | | |
| (25.2%) | (6.7%) | | | | | |
| 1,466 | ,738 | | | | | |
| Active | Cases | | | | | |
| (68.1 | 1%) | | | | | |

| ASEAN+3 Coronavirus Cases | | | | | | | |
|---------------------------|---------|--|--|--|--|--|--|
| 126,684 Total Cases | | | | | | | |
| 93,455 | 4,756 | | | | | | |
| Recovered Cases | Deaths | | | | | | |
| (73.8%) | (3.8%) | | | | | | |
| 28,473 | | | | | | | |
| Active | e Cases | | | | | | |
| (22 | .5%) | | | | | | |

| Plus-3 Coronavirus Cases | | | | | | | |
|--------------------------|--------|--|--|--|--|--|--|
| 102,597 Total Cases | | | | | | | |
| 87,043 | 3,753 | | | | | | |
| Recovered Cases | Deaths | | | | | | |
| (84.8%) | (3.7%) | | | | | | |
| 11,80 |)1 | | | | | | |
| Active Ca | ases | | | | | | |
| (11.5% | 5) | | | | | | |
| | | | | | | | |

| ASEAN Coronavirus Cases | | | | | | | |
|--|-----------------|--|--|--|--|--|--|
| 24,087 Total Cases | | | | | | | |
| 6,412 Recovered Cases | 1,003 Deaths | | | | | | |
| (26.6%) 16,6 7 Active C (69.2% | ases | | | | | | |

Statistics

- **Worldwide**, almost <u>100,000 new cases</u> were confirmed yesterday. Total confirmed cases surpassed 2.15 million.
- More than 2,000 new cases were reported across the ASEAN+3 region yesterday, bringing total confirmed cases to 126,684.
- Japan confirmed 526 new cases, Indonesia confirmed 380. In both countries, daily new
 cases increased from the previous day.
- **Singapore** confirmed a record <u>728 new cases</u>, bringing the total to 4,427. Around 90% of the new cases were reported among residents of migrant worker dormitories.
- Several countries in **Europe** recorded another increase in daily cases. **France** confirmed 12,490 new cases yesterday, up from 3,217 a day earlier.

News

- In **Japan**, Prime Minister Abe declared a <u>nationwide state of emergency</u>, expanding it beyond the seven prefectures originally included. The state of emergency will run through May 6.
- Vietnam has extended its <u>social distancing measures</u> for <u>12 high-risk localities</u> until at least April 22, including Hanoi and Ho Chi Minh City. In addition, it has classified <u>15 localities</u> as <u>atrisk</u>. The rest of the country is deemed <u>low-risk</u>. General regulation, including wearing face masks, avoiding mass gatherings, keeping a two-meter distance in social interactions, and observing strict hygiene standards will remain in place.



COVID Monitor

Overview of COVID-19 Cases Data as of 16/4/2020

| Economy | Total | Cases per 1M | New | New cases | ΔNew | Δ% New | Total | New | Fatality | Total | Recovery | Active |
|-------------------|-----------|--------------|--------|--|--------------------|--------|---------|--------|----------|-----------|-----------------------|-----------|
| Leonomy | Cases | Population | Cases | (7-day avg) ¹ | Cases ² | Cases | Deaths | Deaths | Rate (%) | Recovered | Rate (%) ³ | Cases |
| Global | 2,152,646 | | 96,592 | | 14,252 | 4.7 | 143,801 | 9,624 | 6.7 | 542,107 | 25.2 | 1,466,738 |
| ASEAN+3 | 126,684 | | 2,061 | \sim | 428 | 1.7 | 4,756 | 80 | 3.8 | 93,455 | 73.8 | 28,473 |
| Plus-3 | 102,597 | | 595 | ~ | 63 | 0.6 | 3,753 | 36 | 3.7 | 87,043 | 84.8 | 11,801 |
| ASEAN | 24,087 | | 1,466 | | 365 | 6.5 | 1,003 | 44 | 4.2 | 6,412 | 26.6 | 16,672 |
| China | 82,341 | 59 | 47 | ~ | 2 | 0.1 | 3,342 | 0 | 4.1 | 77,900 | 94.6 | 1,099 |
| Hong Kong, China | 1,017 | 133 | 0 | | -5 | 0.0 | 4 | 0 | 0.4 | 485 | 47.7 | 528 |
| Japan | 8,626 | 69 | 526 | | 71 | 6.5 | 178 | 32 | 2.1 | 901 | 10.4 | 7,547 |
| Korea | 10,613 | 204 | 22 | | -5 | 0.2 | 229 | 4 | 2.2 | 7,757 | 73.1 | 2,627 |
| Indonesia | 5,516 | 20 | 380 | | 83 | 7.4 | 496 | 27 | 9.0 | 548 | 9.9 | 4,472 |
| Malaysia | 5,182 | 156 | 110 | | 25 | 2.2 | 84 | 1 | 1.6 | 2,766 | 53.4 | 2,332 |
| Philippines | 5,660 | 51 | 207 | | -23 | 3.8 | 362 | 13 | 6.4 | 435 | 7.7 | 4,863 |
| Singapore | 4,427 | 776 | 728 | | 281 | 19.7 | 10 | 0 | 0.2 | 683 | 15.4 | 3,734 |
| Thailand | 2,672 | 39 | 29 | | -1 | 1.1 | 46 | 3 | 1.7 | 1,593 | 59.6 | 1,033 |
| | | | | | | | | | | | | |
| Brunei Darussalam | 136 | 302 | 0 | | 0 | 0.0 | 1 | 0 | 0.7 | 108 | 79.4 | 27 |
| Cambodia | 122 | 7 | 0 | | 0 | 0.0 | 0 | 0 | 0.0 | 98 | 80.3 | 24 |
| Lao PDR | 19 | 3 | 0 | ^ | 0 | 0.0 | 0 | 0 | 0.0 | 2 | 10.5 | 17 |
| Myanmar | 85 | 2 | 11 | | 0 | 14.9 | 4 | 0 | 4.7 | 2 | 2.4 | 79 |
| Vietnam | 268 | 3 | 1 | | 0 | 0.4 | 0 | 0 | 0.0 | 177 | 66.0 | 91 |
| Belgium | 34,809 | 3,022 | 1,236 | ــــــــــــــــــــــــــــــــــــــ | -1,218 | 3.7 | 4,857 | 417 | 14.0 | 7,562 | 21.7 | 22,390 |
| France | 145,960 | 2,246 | 12,490 | | 9,273 | 9.4 | 17,920 | 753 | 12.3 | 32,812 | 22.5 | 95,228 |
| Germany | 137,698 | 1,659 | 2,945 | | -449 | 2.2 | 4,052 | 248 | 2.9 | 77,000 | 55.9 | 56,646 |
| Italy | 168,941 | 2,805 | 3,786 | | 1,119 | 2.3 | 22,170 | 525 | 13.1 | 40,164 | 23.8 | 106,607 |
| Netherlands | 29,214 | 1,691 | 1,061 | | 327 | 3.8 | 3,315 | 181 | 11.3 | , - | - | , - |
| Spain | 184,948 | 3,946 | 7,304 | | 2,201 | 4.1 | 19,315 | 607 | 10.4 | 74,797 | 40.4 | 90,836 |
| Switzerland | 26,732 | 3,091 | 396 | | -4 | 1.5 | 1,281 | 42 | 4.8 | 15,900 | 59.5 | 9,551 |
| UK | 103,093 | 1,533 | 4,617 | | 14 | 4.7 | 13,729 | 861 | 13.3 | - | - | - |
| | | | | | | | | | | | | |
| Australia | 6,462 | 249 | 22 | | -3 | 0.3 | 63 | 0 | 1.0 | 2,355 | 36.4 | 4,044 |
| Brazil | 30,425 | 144 | 2,105 | | -953 | 7.4 | 1,924 | 188 | 6.3 | 14,026 | 46.1 | 14,475 |
| Canada | 30,808 | 815 | 2,600 | | 1,426 | 9.2 | 1,257 | 251 | 4.1 | 9,698 | 31.5 | 19,853 |
| India | 13,430 | 10 | 1,108 | | 273 | 9.0 | 448 | 43 | 3.3 | 1,768 | 13.2 | 11,214 |
| Iran | 77,995 | 927 | 1,606 | | 94 | 2.1 | 4,869 | 92 | 6.2 | 52,229 | 67.0 | 20,897 |
| Turkey | 74,193 | 883 | 4,801 | | 520 | 6.9 | 1,643 | 125 | 2.2 | 7,089 | 9.6 | 65,461 |
| US | 666,559 | 2,013 | 30,209 | | -948 | 4.7 | 32,917 | 4,591 | 4.9 | 54,703 | 8.2 | 578,939 |

 $Source: Haver\ Analytics,\ sourced\ from\ John\ Hopkins\ University;\ AMRO\ staff\ calculations.$

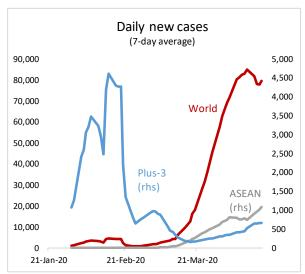
Notes: New cases since last business day. Monday's data includes weekend data. Day refers to percentage change since last business day. Fatality rate measured as deaths per confirmed infections.

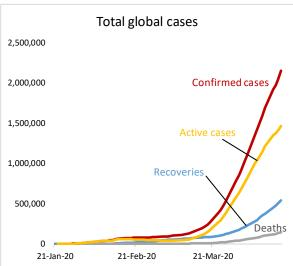
^{1/} Since January 31, 2020.

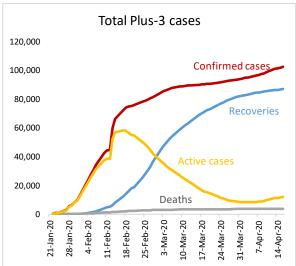
^{2/} As new data is recorded on business days only, Monday's data includes weekend data. For ease of comparison, \(\Delta\)New Cases for Monday's data is based on the 3-day Saturday-Monday average.

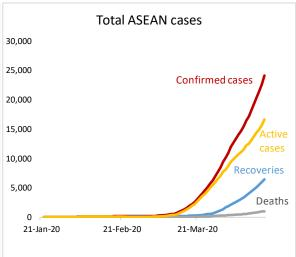


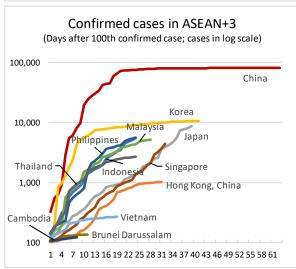
COVID Monitor

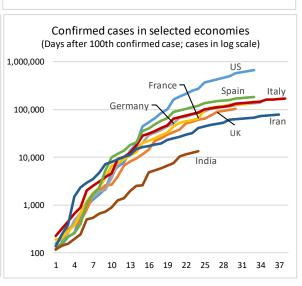












 $Source: Haver\ Analytics, sourced\ from\ John\ Hopkins\ University; AMRO\ staff\ calculations.$