

### **COVID Monitor**

Tuesday, May 05, 2020

3,583,055
Total Cases

1,162,724
Recovered Cases
(32.5%)

2,168,794
Active Cases
(60.5%)

ASEAN+3 Coronavirus Cases

159,704
Total Cases

104,669
Recovered Cases
(65.5%)
47,937
Active Cases
(30.%)

Plus-3 Coronavirus Cases							
	.09,803 otal Cases						
92,192 Recovered Cases	5,427 Deaths						
(84.%) <b>A</b>	(4.9%) 12,184 ctive Cases (11.1%)						

ASEAN Coronavirus	Cases					
49,901						
lotal Cases						
12,477 Recovered Cases	1,671 Deaths					
Recovered Cases	Deaths					
(25.0%)	(3.3%)					
35,753						
Active Cases (71.6%)	•					

#### **Statistics**

- Worldwide confirmed cases <u>surpassed 3.58 million</u>, with more than 250,000 confirmed deaths.
- Around <u>1,500 new cases</u> were reported across the **ASEAN+3 region** yesterday, 235 less than the previous day.
- In **China**, <u>no local transmission</u> has been reported. One new imported case was confirmed yesterday.

### News

- In **Lao PDR**, a gradual <u>loosening of its lockdown restrictions</u> started yesterday after no new cases were reported since mid-April. Many businesses and restaurants are allowed to reopen, while maintaining strict preventative health measures.
- Japan's state of emergency has been extended until May 31. The situation will next be reviewed at an advisory panel of medical experts around May 14.
- In **Korea**, <u>further easing of restrictions</u> will commence tomorrow. Public facilities such as parks, libraries, museums and sports stadiums will be allowed to reopen. <u>Schools will reopen</u> next week after more than two months. The opening will be done on a gradual basis.
- <u>Expo 2020</u>, this year's World Expo hosted by Dubai, has been <u>postponed by one year</u> to October 2021.
- Australia and New Zealand are reportedly considering a "travel bubble" in the coming
  months that would allow individuals to travel between the two countries without the
  currently mandatory 14-day quarantine. New Zealand reported no new cases for the first
  time since mid-March.
- In **Austria**, one of the first European country to ease restrictions, travelers arriving from other European countries are permitted under a 14-day quarantine, but it will <u>waive the quarantine for individuals with a negative SARS-CoV-2 diagnostic test</u> (within 4 days of arrival). Vienna Airport is now offering a test for travelers for around USD200, with results available within 3 hours.



# **COVID Monitor**

### Overview of Confirmed COVID-19 Cases

Data as of 4/5/2020

Economy	Total	Cases per 1M	New	New cases	ΔNew	Δ% New	Total	New	Fatality	Total	Recovery	Active
Economy	Cases	Population	Cases	(7-day avg) <sup>1</sup>	Cases	Cases	Deaths	Deaths	Rate (%)	Recovered	Rate (%) <sup>2</sup>	Cases
Global	3,583,055		76,326		-3,060	2.2	251,537	4,067	7.0	1,162,724	32.5	2,168,794
ASEAN+3	159,704		1,515	M	-235	1.0	7,098	86	4.4	104,669	65.5	47,937
Plus-3	109,803		206	<i>^^</i> \	-113	0.2	5,427	51	4.9	92,192	84.0	12,184
ASEAN	49,901		1,309		-122	2.7	1,671	35	3.3	12,477	25.0	35,753
China	82,881	59	1	٠٨٠	-4	0.0	4,633	0	5.6	77,853	93.9	395
Hong Kong, China	1,040	136	1		1	0.1	4	0	0.4	900	86.5	136
Japan	15,078	120	201		-105	1.4	536	49	3.6	4,156	27.6	10,386
Korea	10,804	208	3		-5	0.0	254	2	2.4	9,283	85.9	1,267
Indonesia	11,587	43	395		46	3.5	864	19	7.5	1,954	16.9	8,769
Malaysia	6,353	191	55		-67	0.9	105	0	1.7	4,484	70.6	1,764
Philippines	9,485	86	262		-33	2.8	623	16	6.6	1,315	13.9	7,547
Singapore	18,778	3,293	573		-84	3.1	18	0	0.1	1,457	7.8	17,303
Thailand	2,987	44	18		15	0.6	54	0	1.8	2,740	91.7	193
Brunei Darussalam	138	306	0		0	0.0	1	0	0.7	130	94.2	7
Cambodia	122	7	0		0	0.0	0	0	0.0	120	98.4	2
Lao PDR	19	3	0		0	0.0	0	0	0.0	9	47.4	10
Myanmar	161	3	6	~~~	2	3.9	6	0	3.7	49	30.4	106
Vietnam	271	3	0		-1	0.0	0	0	0.0	219	80.8	52
Belgium	50,267	4,365	361		-28	0.7	7,924	80	15.8	12,378	24.6	29,965
France	167,886	2,583	614		318	0.7	25,168	304	15.0	50,438	30.0	92,280
			488			0.4	6,993					
Germany	166,152 211,938	2,002 3,519	1,221		-209 -168	0.3	29,079	127 195	4.2 13.7	132,700 82,879	79.9 39.1	26,459 99,980
Italy Netherlands	40,770	2,359	1,221		-108 -136	0.6	5,082	26	12.5	82,879	39.1	99,980
Spain	236,899	5,055	545		-339	0.3	25,428	164	10.7	-	-	-
Switzerland	29,981	3,467	76		-559 -12	0.3	1,784	22	6.0	25,200	84.1	2,997
UK	190,584	2,834	3,985		-354	2.1	28,734	288	15.1	23,200	04.1	2,997
OK .	190,384	2,634	3,363		-334	2.1	20,734	200	13.1			
Australia	6,847	264	25	$\wedge$	2	0.4	96	1	1.4	5,887	86.0	864
Brazil	108,620	514	6,794	<b>一</b> テ	2,068	6.7	7,367	316	6.8	45,815	42.2	55,438
Canada	61,957	1,638	1,453	-	-1,125	2.4	4,003	208	6.5	26,030	42.0	31,924
India	46,437	34	3,932		1,126	9.3	1,566	175	3.4	12,847	27.7	32,024
Iran	98,647	1,172	1,223		247	1.3	6,277	74	6.4	79,379	80.5	12,991
Russia	145,268	991	10,581		-52	7.9	1,356	7 <b>-</b> 76	0.9	18,095	12.5	125,817
Turkey	127,659	1,519	1,614		-56	1.3	3,461	64	2.7	68,166	53.4	56,032
US	1,178,307	3,559	22,300		-3,150	1.9	68,814	1,240	5.8	08,100	33.4	50,032
03	1,170,307	3,333	22,300		3,130	1.9	00,014	1,240	5.0	-		-

 $Source: Haver\ Analytics, sourced\ from\ John\ Hopkins\ University;\ AMRO\ staff\ calculations.$ 

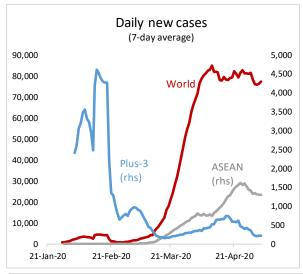
Notes: New cases since previous day.  $\Delta\%$  refers to percentage change since previous day. Fatality rate measured as deaths per confirmed infections.

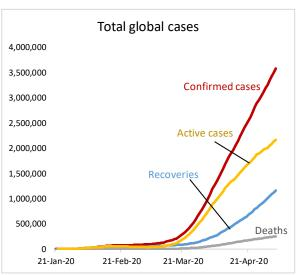
<sup>1/</sup> Since January 31, 2020.

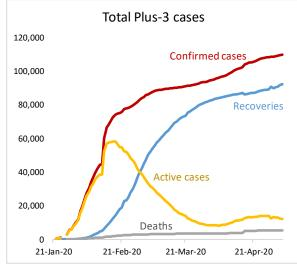
<sup>2/</sup> Recovery rate is a proxy for the stage of the cycle.

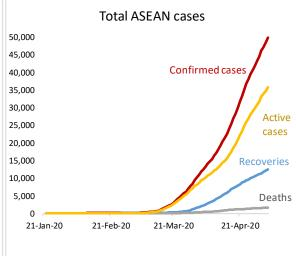


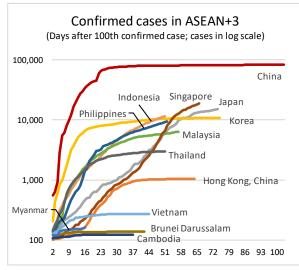
## **COVID Monitor**

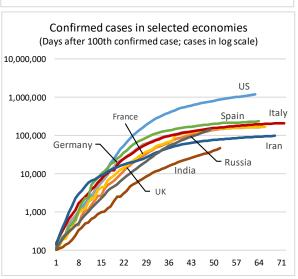












Source: Haver Analytics, sourced from John Hopkins University; AMRO staff calculations.