

COVID Monitor

Tuesday, May 19, 2020

Global Coronavirus Cases						
4,801,943 Total Cases						
1,786,875 Recovered Cases (37.2%)	318,481 Deaths (6.6%)					
2,696 Active ((56.2	Cases					

ASEAN+3 Coronavirus Cases						
181,241 Total Cases						
126,764 Recovered Cases (69.9%)	7,870 Deaths (4.3%)					
46,60 Active Ca (25.7%	ases					

Plus-3 Coronavirus Cases						
111,401 Total Cases						
5,650						
Deaths						
(5.1%)						
es						

ASEAN Coronavirus Cases							
69,840 Total Cases							
25,996 Recovered Cases (37.2%)	2,220 Deaths (3.2%)						
Ac	11,624 tive Cases (59.6%)						

Statistics

- Worldwide confirmed cases <u>surpassed 4.8 million</u>.
- Around than <u>1,100 new cases</u> were reported across the **ASEAN+3 region** yesterday.
- Indonesia confirmed almost 500 new cases and around 200 new cases were recorded in the Philippines. Out of 305 new cases in Singapore, only 2 were recorded outside foreign worker dormitories.
- Myanmar recorded 7 new cases, up from 2 the previous day.
- The pandemic continues to spread in countries around the world. **Russia** and **Brazil** now record the second and third highest number of total cases worldwide. **Peru** has confirmed more cases in total than China.
- **India** recorded its <u>three highest daily increases</u> in infections for the last three days, for a total of more than <u>100,000 cases confirmed</u> in total.
- In the **United States**, more than <u>1.5 million cases</u> have been confirmed, while its death toll has surpassed 90,000.

News

- Amid concerns over a second wave of infections, **Jilin** province in **China** is tightening <u>lockdown measures</u> for some 108 million people. The quick and powerful reaction comes as the province has recorded 151 cases so far.
- Moderna, a US biotech company, announced <u>promising early results for a human clinical vaccine trial</u>. The vaccine, the first to be tested in the United States, produced protective antibodies in a group of eight volunteers. The vaccine is one of more than 100 currently under development.



COVID Monitor

Overview of Confirmed COVID-19 Cases

Data as of 18/5/2020

Economy	Total Cases	Cases per 1M Population	New Cases	New Cases per 1M Pop.	New Cases (7-day avg) ¹	ΔNew Cases	Δ% New Cases	Total Deaths	New Deaths	Fatality Rate (%)	Total Recovered	Recovery Rate (%) ²	Active Cases
Global	4,801,943		88,323			8,771	1.9	318,481	3,296	6.6	1,786,875	37.2	2,696,587
ASEAN+3	181,241		1,109		^ \	-372	0.6	7,870	55	4.3	126,764	69.9	46,607
Plus-3	111,401		42		<u>^</u>	-31	0.0	5,650	5	5.1	100,768	90.5	4,983
ASEAN	69,840		1,067			-341	1.6	2,220	50	3.2	25,996	37.2	41,624
China	82,963	59	9	0.0	M	2	0.0	4,634	0	5.6	78,241	94.3	88
Hong Kong, China	1,055	138	0	0.0		-3	0.0	4	0	0.4	1,025	97.2	26
Japan	16,305	130	20	0.2	~	-28	0.1	749	5	4.6	11,564	70.9	3,992
Korea	11,078	213	13	0.2	$\overline{}$	-2	0.1	263	0	2.4	9,938	89.7	877
Korea	11,070	213	13	0.2		-2	0.1	203		2.4	3,336	65.7	6//
Indonesia	18,010	67	496	1.8		7	2.8	1,191	43	6.6	4,324	24.0	12,495
Malaysia	6,941	209	47	1.4		25	0.7	113	0	1.6	5,615	80.9	1,213
Philippines	12,718	116	205	1.9		-3	1.6	831	7	6.5	2,729	21.5	9,158
Singapore	28,343	4,971	305	53.5		-377	1.1	22	0	0.1	9,835	34.7	18,486
Thailand	3,031	45	3	0.0		0	0.1	56	0	1.8	2,857	94.3	118
Brunei Darussalam	141	313	0	0.0	M.	0	0.0	1	0	0.7	136	96.5	4
Cambodia	122	7	0	0.0	,	0	0.0	0	0	0.0	122	100.0	0
Lao PDR	19	3	0	0.0		0	0.0	0	0	0.0	14	73.7	5
Myanmar	191	4	7	0.0		5	3.8	6	0	3.1	101	52.9	84
Vietnam	324	3	4	0.1	~~~	2	1.3	0	0	0.0	263	81.2	61
Victiani	324	3		0.0	~~~		1.5			0.0	203	01.2	01
Belgium	55,559	4,824	279	24.2		-12	0.5	9,080	28	16.3	14,657	26.4	31,822
France	177,554	2,732	314	4.8		281	0.2	28,193	131	15.9	60,416	34.0	88,945
Germany	176,551	2,128	182	2.2		-435	0.1	8,003	41	4.5	155,041	87.8	13,507
Italy	225,886	3,750	451	7.5		-224	0.2	32,007	99	14.2	127,326	56.4	66,553
Netherlands	44,141	2,554	146	8.4		21	0.3	5,694	14	12.9	-	-	-
Spain	236,899	5,055	908	19.4	~~	908	0.4	27,709	146	11.7	150,376	63.5	53,521
Switzerland	30,597	3,538	10	1.2		-5	0.0	1,886	5	6.2	27,600	90.2	1,111
UK	246,406	3,664	2,711	40.3		-823	1.1	34,796	160	14.1	-	-	-
A	7.000	272	11	0.5	^	4	0.3	00		1.4	C 412	00.7	550
Australia	7,068		14	0.5		6 710	0.2	99	0	1.4	6,413	90.7	556
Brazil	255,368	1,208	14,288	67.6		6,719	5.9	16,853	735	6.6	100,459	39.3	138,056
Canada	79,411	2,100	1,079	28.5		-47	1.4	5,960	57	7.5	39,251	49.4	34,200
India	100,328	73	4,630	3.4		-420	4.8	3,156	131	3.1	39,233	39.1	57,939
Iran	122,492	1,456	2,294	27.3		488	1.9	7,057	69	5.8	95,661	78.1	19,774
Russia	290,678	1,983	8,926	60.9		-783	3.2	2,722	91	0.9	70,209	24.2	217,747
Turkey	150,593	1,792	1,158	13.8		-210	0.8	4,171	31	2.8	111,577	74.1	34,845
US	1,505,354	4,547	21,487	64.9		2,607	1.4	90,210	784	6.0	283,178	18.8	1,131,966

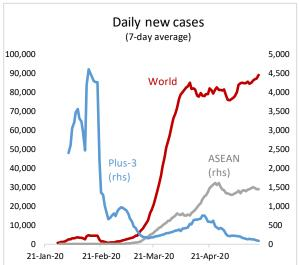
 $Source: Haver\ Analytics,\ sourced\ from\ John\ Hopkins\ University;\ AMRO\ staff\ calculations.$

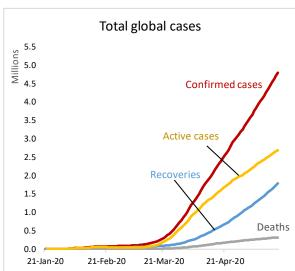
Notes: New cases since previous day. \(\Delta \) refers to percentage change since previous day. Fatality rate measured as deaths per confirmed infections.

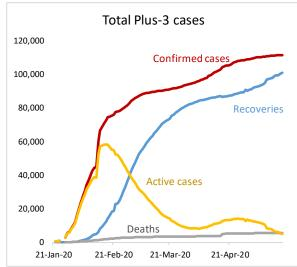
^{1/} Since January 31, 2020.
2/ Recovery rate is a proxy for the stage of the cycle.

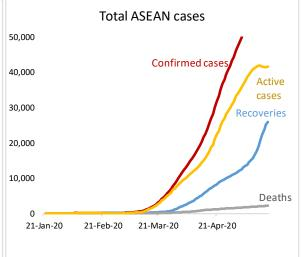


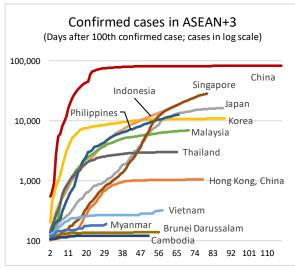
COVID Monitor

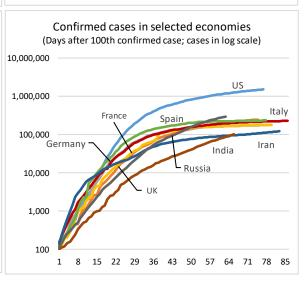












 $Source: Haver\ Analytics, sourced\ from\ John\ Hopkins\ University; AMRO\ staff\ calculations.$