

COVID Monitor

Friday, May 29, 2020

5,808,946
Total Cases

2,415,960
Recovered Cases
(41.6%)
3,032,678
Active Cases
(52.2%)

ASEAN+3 Coronavirus Cases						
197,0. Total Ca						
141,711 Recovered Cases (71.9%)	8,408 Deaths (4.3%)					
46,91 Active Ca (23.8%	ases					

Plus-3 Coronavirus Cases						
112,1 Total C						
103,785 Recovered Cases (92.5%)	5,788 Deaths					
2,57 Active C	73 Cases					

ASEAN Coronavirus Cases					
36					
Total Cases					
2,620					
Deaths					
(3.1%)					
40					
ases					
6)					

Statistics

- Worldwide confirmed cases <u>surpassed 5.8 million</u>, with <u>more than 117,000 new cases</u> <u>yesterday</u>, the highest daily increase so far. Most new cases were reported in Brazil and the United States.
- After two days of elevated increase in new cases earlier this week, Malaysia reported only 10 new cases yesterday—its lowest daily increase since March.
- Thailand reported 11 new cases, all among quarantined repatriated citizens.
- **Korea** reported 58 new cases, down from 79 the previous day, but higher than averages over the last weeks.

News

- In **Korea**, in response to a new cluster of cases at a logistics center in Seoul, <u>public facilities</u> <u>such as museums and parks in the Seoul metro area will be temporarily closed</u>. Residents will be encouraged to work from home and to avoid going out for the next two weeks. Stricter social distancing measures will be implemented if the situation worsens.
- In Japan, a <u>new cluster in the city of Kitakyushu</u> has emerged with 43 cases over the past six days. The transmission route remains unclear for several of the cases, raising concerns about a second wave of infections.
- Thailand is <u>aiming for a full reopening by July 1.</u> This would include lifting all business restrictions and activity lockdowns, domestic and international travel, as well as the end of the emergency decree and curfew. Leading up to it, the third phase of the lockdown relaxation will take place in June.
- In **Europe**, more professional soccer leagues will resume play. The <u>English Premier League</u> is set to restart on June 17 and <u>Italy's Serie A</u> on June 20. Germany's Bundesliga already resumed play on May 16. Games are taking place in empty stadiums.



COVID Monitor

Overview of Confirmed COVID-19 Cases

Data as of 28/5/2020

Economy	Total Cases	Cases per 1M Population	New Cases	New Cases per 1M Pop.	New Cases (7-day avg) ¹	ΔNew Cases	Δ% New Cases	Total Deaths	New Deaths	Fatality Rate (%)	Total Recovered	Recovery Rate (%) ²	Active Cases
Global	5.808.946	ropalation	117,156	per zivi i op.	(/ day avg/	14.992	2.1	360,308	4,679	6.2	2,415,960	41.6	3,032,678
ASEAN+3	197,032		1,710		<u>M</u>	-23	0.9	8,408	63	4.3	141,711	71.9	46,913
Plus-3	112,146		90		M	-20	0.1	5,788	23	5.2	103,785	92.5	2,573
ASEAN	84,886		1,620		, ~	-3	1.9	2,620	40	3.1	37,926	44.7	44,340
ASEAIT	04,000		1,020				1.5	2,020		5.1	37,320	44.7	44,540
China	82,995	59	0	0.0	Λ	-2	0.0	4,634	0	5.6	78,291	94.3	70
Hong Kong, China	1,066	140	0	0.0		-1	0.0	4	0	0.4	1,035	97.1	27
Japan	16,683	133	32	0.3		4	0.2	881	23	5.3	14,096	84.5	1,706
Korea	11,402	219	58	1.1		-21	0.5	269	0	2.4	10,363	90.9	770
Indonesia	24,538	91	687	2.5		1	2.9	1,496	23	6.1	6,240	25.4	16,802
Malaysia	7,629	230	10	0.3		-5	0.1	115	0	1.5	6,169	80.9	1,345
Philippines	15,588	142	539	4.9		159	3.6	921	17	5.9	3,598	23.1	11,069
Singapore	33,249	5,831	373	65.4		-160	1.1	23	0	0.1	18,294	55.0	14,932
Thailand	3,065	45	11	0.2		2	0.4	57	0	1.9	2,945	96.1	63
Brunei Darussalam	141	313	0	0.0	/ €4	0	0.0	2	0	1.4	138	97.9	1
Cambodia	124	7	0	0.0	,	0	0.0	0	0	0.0	122	98.4	2
Lao PDR	124	3	0	0.0		0	0.0	0	0	0.0	16	84.2	3
	206	4	0	0.0		0	0.0	6	0	2.9	126	61.2	5 74
Myanmar Vietnam	327	3	0	0.0	~~~	0	0.0	0	0	0.0	278	85.0	74 49
vietnam	327	3	U	0.0	~~ ~~	U	0.0	U	U	0.0	2/6	85.0	49
Belgium	57,849	5,023	257	22.3		120	0.4	9,388	24	16.2	15,572	26.9	32,889
France	183,309	2,820	3,265	50.2		3,108	1.8	28,611	65	15.6	65,098	35.5	89,600
Germany	182,196	2,196	672	8.1		348	0.4	8,470	42	4.6	163,360	89.7	10,366
Italy	231,732	3,847	593	9.8		9	0.3	33,142	70	14.3	150,604	65.0	47,986
Netherlands	45,950	2,659	182	10.5		-8	0.4	5,903	32	12.8	-	-	-
Spain	237,906	5,076	1,647	35.1		1,647	0.7	28,752	2	12.1	150,376	63.2	53,521
Switzerland	30,796	3,561	20	2.3	\sim	5	0.1	1,919	2	6.2	28,300	91.9	577
United Kingdom	269,127	4,002	1,887	28.1		-126	0.7	37,837	377	14.1	-	-	-
			,					,					
Brazil	438,238	2,073	26,417	125.0		5,818	6.4	26,754	1,156	6.1	177,604	40.5	233,880
Canada	89,976	2,379	987	26.1		88	1.1	6,982	106	7.8	46,961	52.2	36,033
Chile	86,943	4,468	4,654	239.2		326	5.7	890	49	1.0	36,115	41.5	49,938
Mexico	81,400	640	3,377	26.6		-86	4.3	9,044	447	11.1	56,041	68.8	16,315
Peru	141,779	4,319	5,874	179.0		-280	4.3	4,099	116	2.9	59,442	41.9	78,238
United States	1,718,005	5,190	22,487	67.9		4,300	1.3	101,472	1,196	5.9	399,991	23.3	1,216,542
Australia	7,165	276	15	0.6		4	0.2	103	0	1.4	6,576	91.8	486
India	165,386	121	7,300	5.3	مربي	7	4.6	4,711	177	2.8	70,920	42.9	89,755
Iran	143,849	1,709	2,258	26.8		178	1.6	7,627	63	5.3	112,988	78.5	23,234
Russia	379,051	2,585	8,371	57.1		33	2.3	4,142	174	1.1	150,993	39.8	223,916
Saudi Arabia	80,185	2,307	1,644	47.3		-171	2.1	441	16	0.5	54,553	68.0	25,191
Turkey	160,979	1,916	1,182	14.1	~	147	0.7	4,461	30	2.8	124,369	77.3	32,149

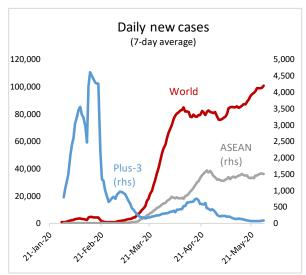
 $Source: Haver\ Analytics, sourced\ from\ John\ Hopkins\ University; AMRO\ staff\ calculations.$

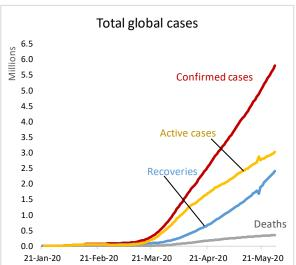
Notes: New cases since previous day. Δ% refers to percentage change since previous day. Fatality rate measured as deaths per confirmed infections. 1/ Since January 31, 2020.

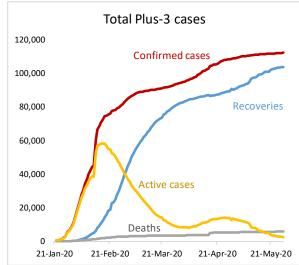
^{2/} Recovery rate is a proxy for the stage of the cycle.

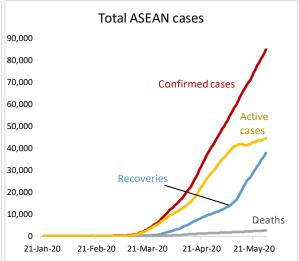


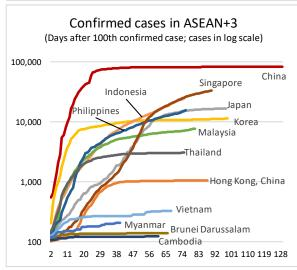
COVID Monitor

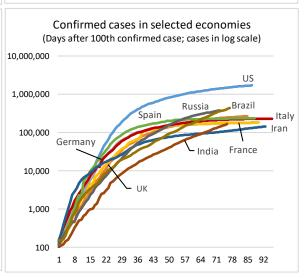












 $Source: Haver\ Analytics, sourced\ from\ John\ Hopkins\ University; AMRO\ staff\ calculations.$