

COVID Monitor

Wednesday, May 13, 2020

Global Coronavirus Cases						
4,261,955 Total Cases						
1,493,414 Recovered Cases (35.0%)	291,964 Deaths (6.9%)					
	476,577 tive Cases (58.1%)					

ASEAN+3 Coronavirus Cases						
172,182 Total Cases						
115,043 Recovered Cases (66.8%)	7,504 Deaths (4.4%)					
49,63 Active Ca (28.8%	ases					

Plus-3 Coronavirus Cases						
110,90 Total Cas						
97,406 Recovered Cases (87.8%)	5,553 Deaths (5.0%)					
7,944 Active Cas (7.2%)						

ASEAN Coronavirus Cases							
61,279							
Total Cases							
17,637	1,951						
Recovered Cases	Deaths						
(28.8%)	(3.2%)						
41,691							
Active Case: (68.0%)	S						

Statistics

- 1,769 new cases were reported across the **ASEAN+3 region** yesterday.
- <u>484 new cases</u> were confirmed in **Indonesia**, one of its highest daily increases so far. Total confirmed cases reached 14,749.
- Malaysia confirmed <u>16 new cases</u>, the lowest daily increase in over two months.

News

- In the **Philippines**, the <u>lockdown in Metro Manila and two other areas will be extended</u> until the end of the month. Some restrictions under the "modified enhanced community quarantine" will be eased, including reopening some businesses under social distancing guidelines. Lockdown restrictions will be eased for the rest of the country after May 15.
- After a new cluster in **Wuhan, China**, emerged over the weekend, the government will reportedly perform <u>nucleic acid testing for all 11 million residents</u> over a period of 10 days.
- New York, the most heavily affected state in the United States, has announced its <u>plan to</u> <u>ease social distancing restrictions region-by-region</u>. The plan will allow regions to resume activity in phases if they meet designated metrics, including number of new cases, mortality, health system capacity, and contact tracing and testing capacity.
- Cases in Russia continue to rise rapidly. <u>Total cases are now second highest in any country worldwide</u>, trailing only the United States. Despite a seemingly low fatality rate, several news outlets estimate that the number of COVID-19 deaths could be three times higher than official data, based on recently published mortality data for Moscow.
- "Excess deaths"—a sharp increase in mortality data over historical averages which cannot fully be accounted for by officially reported COVID-19 deaths—have been observed in many other countries. Excess deaths can be explained by additional, not recorded COVID-19 deaths (for example due to the way the cause of death is registered) or deaths from other causes which could not be treated due to overwhelmed health care facilities.



COVID Monitor

Overview of Confirmed COVID-19 Cases

Data as of 12/5/2020

	Total	Cases per 1M	New	New cases	ΔNew	Δ% New	Total	New	Fatality	Total	Recovery	Active
Economy	Cases	Population	Cases	(7-day avg) ¹	Cases	Cases	Deaths	Deaths	Rate (%)	Recovered	Rate (%) ²	Cases
Global	4,261,955		84,451		8,646	2.0	291,964	5,634	6.9	1,493,414	35.0	2,476,577
ASEAN+3	172,182		1,769	M	584	1.0	7,504	66	4.4	115,043	66.8	49,635
Plus-3	110,903		154	M	56	0.1	5,553	25	5.0	97,406	87.8	7,944
ASEAN	61,279		1,615		528	2.7	1,951	41	3.2	17,637	28.8	41,691
			,				,			•		,
China	82,926	59	7	71	6	0.0	4,633	0	5.6	78,189	94.3	104
Hong Kong, China	1,047	137	0		0	0.0	4	0	0.4	991	94.7	52
Japan	15,968	127	121		51	0.8	657	24	4.1	8,531	53.4	6,780
Korea	10,962	211	26		-1	0.2	259	1	2.4	9,695	88.4	1,008
Indonesia	14,749	55	484		251	3.4	1,007	16	6.8	3,063	20.8	10,679
Malaysia	6,742	203	16		-54	0.2	109	0	1.6	5,223	77.5	1,410
Philippines	11,350	103	264		-28	2.4	751	25	6.6	2,106	18.6	8,493
Singapore	24,671	4,327	849		363	3.6	21	0	0.1	3,851	15.6	20,799
Thailand	3,017	44	2		-4	0.1	56	0	1.9	2,798	92.7	163
Brunei Darussalam	141	313	0		0	0.0	1	0	0.7	134	95.0	6
Cambodia	122	7	0		0	0.0	0	0	0.0	121	99.2	1
Lao PDR	19	3	0	M	0	0.0	0	0	0.0	13	68.4	6
Myanmar	180	3	0	^	0	0.0	6	0	3.3	76	42.2	98
Vietnam	288	3	0	<u>~~~</u>	0	0.0	0	0	0.0	252	87.5	36
Belgium	53,779	4,670	330		-38	0.6	8,761	54	16.3	13,732	25.5	31,286
France	176,198	2,711	719		267	0.4	26,951	347	15.3	56,615	32.1	92,632
Germany	173,171	2,087	595		-102	0.3	7,738	77	4.5	147,200	85.0	18,233
Italy	221,216	3,673	1,402		658	0.6	30,911	172	14.0	109,039	49.3	81,266
Netherlands	42,984	2,487	196		35	0.5	5,510	54	12.8	-	-	-
Spain	236,899	5,055	594		-2,492	0.3	26,920	176	11.4	138,980	58.7	62,130
Switzerland	30,380	3,513	36		-3	0.1	1,867	22	6.1	26,800	88.2	1,713
UK	226,463	3,367	3,403		-474	1.5	32,692	627	14.4	-	-	-
Australia	6,980	269	10		-12	0.1	98	1	1.4	6,270	89.8	612
Brazil	178,214	843	8,620		1,725	5.1	12,461	808	7.0	72,597	40.7	93,156
Canada	72,419	1,915	1,155		-18	1.6	5,300	185	7.3	34,055	47.0	33,064
India	74,292	54	3,524		-83	5.0	2,415	121	3.3	24,420	32.9	47,457
Iran	110,767	1,316	1,481	_~~_	-202	1.4	6,733	48	6.1	88,357	79.8	15,677
Russia	232,243	1,584	10,899		-757	4.9	2,116	107	0.9	43,512	18.7	186,615
Turkey	141,475	1,683	1,704		590	1.2	3,894	53	2.8	98,889	69.9	38,692
US	1,367,035	4,129	21,649		3,089	1.6	82,249	1,692	6.0	230,287	16.8	1,054,499

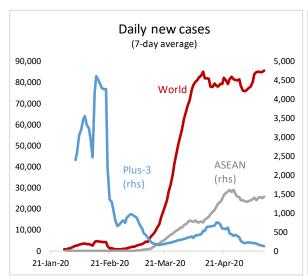
 $Source: Haver\ Analytics, sourced\ from\ John\ Hopkins\ University; AMRO\ staff\ calculations.$

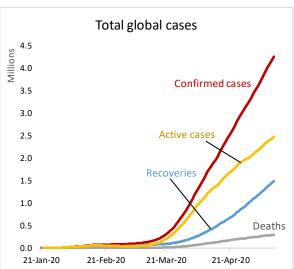
Notes: New cases since previous day. $\Delta\%$ refers to percentage change since previous day. Fatality rate measured as deaths per confirmed infections. 1/ Since January 31, 2020.

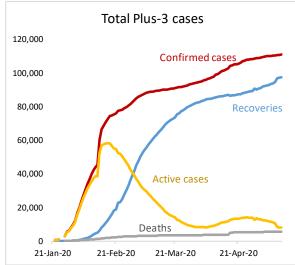
 $[\]ensuremath{\mathrm{2/\,Recovery}}$ rate is a proxy for the stage of the cycle.

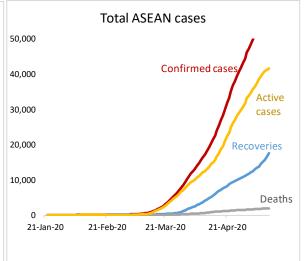


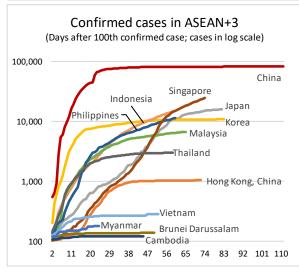
COVID Monitor

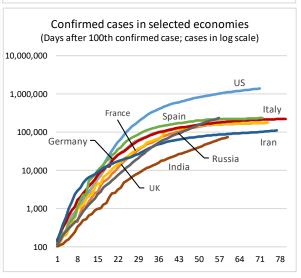












 $Source: Haver\ Analytics, sourced\ from\ John\ Hopkins\ University; AMRO\ staff\ calculations.$