

COVID Monitor

Thursday, May 14, 2020

Global Coronavirus Cases

4,347,018
Total Cases

1,548,547
Recovered Cases
(35.6%)

2,501,274
Active Cases
(57.5%)

ASEAN+3 Coronavirus Cases						
173,96 Total Cas						
116,957 Recovered Cases (67.2%)	7,570 Deaths (4.4%)					
49,44	1					
Active Ca (28.4%)						

Plus-3 Coronavirus Cases						
111,019 Total Cases						
97,885 Recovered Cases (88.2%)	5,575 Deaths (5.0%)					
7,559 Active Cases (6.8%)						

ASEAN Coronavirus Cases							
62,949 Total Cases							
19,072 Recovered Cases (30.3%)	1,995 Deaths (3.2%)						
41,882 Active Case (66.5%)	es						

Statistics

- For the first time in more than two months, **Thailand** has not reported any new cases.
- In **Indonesia**, <u>689 new cases</u> were confirmed, its <u>biggest daily increase</u> so far.
- <u>2 new locally transmitted cases</u> were reported in **Hong Kong**, the first in more than three weeks
- Infections elsewhere in the world continue to rise rapidly. With more than 190,000 confirmed cases, **Brazil** now has the sixth highest number of cases in the world, surpassing France.
- New cases per million population remain high in Russia, the United States and the United Kingdom, as well as in economies around the world such as Belarus, the United Arab Emirates, Chile, Peru or Saudi Arabia.

News

- In Japan, the <u>state of emergency ends early</u> today in 39 of it 47 prefectures. Greater Tokyo and Osaka will remain under the state of emergency.
- **Singapore** is aiming to <u>test all of the 323,000 foreign worker dormitory residents</u>, which make up around 90 percent of all its coronavirus cases. With the mass testing strategy, the authorities expect reported new cases to remain elevated for some time, but will bring the outbreak under control through identification and isolation.
- The **Chinese** city of **Jilin** has imposed a <u>partial lockdown</u> after new local transmission of cases was reported in the province.
- Over the last two months, many countries in Europe temporarily reintroduced border controls within the Schengen area. Several borders will now gradually reopen, including all of Germany's Schengen-internal borders by June 15. Entry from third countries remains mostly restricted.
- As Iceland plans to <u>restart its tourism industry</u>, new rules will give international arrivals the
 choice of a 14-day quarantine, a virus test at the airport, or a negative test certificate from
 abroad. Rules will be introduced by June 15. It remains unclear who will pay for testing.



COVID Monitor

Overview of Confirmed COVID-19 Cases

Data as of 13/5/2020

Economy	Total Cases	Cases per 1M Population	New Cases	New Cases per 1M Pop.	New Cases (7-day avg) ¹	ΔNew Cases	Δ% New Cases	Total Deaths	New Deaths	Fatality Rate (%)	Total Recovered	Recovery Rate (%) ²	Active Cases
Global	4,347,018		85,063			612	2.0	297,197	5,233	6.8	1,548,547	35.6	2,501,274
ASEAN+3	173,968		1,786		M	17	1.0	7,570	66	4.4	116,957	67.2	49,441
Plus-3	111,019		116		M	-38	0.1	5,575	22	5.0	97,885	88.2	7,559
ASEAN	62,949		1,670			55	2.7	1,995	44	3.2	19,072	30.3	41,882
	,		,					,			,		<u> </u>
China	82,929	59	3	0.0	M	-4	0.0	4,633	0	5.6	78,195	94.3	101
Hong Kong, China	1,050	138	3	0.4		3	0.3	4	0	0.4	1,008	96.0	38
Japan	16,049	128	81	0.6		-40	0.5	678	21	4.2	8,920	55.6	6,451
Korea	10,991	211	29	0.6		3	0.3	260	1	2.4	9,762	88.8	969
Indonesia	15,438	57	689	2.6		205	4.7	1,028	21	6.7	3,287	21.3	11,123
Malaysia	6,779	204	37	1.1		21	0.5	111	2	1.6	5,281	77.9	1,387
Philippines	11,618	106	268	2.4		4	2.4	772	21	6.6	2,251	19.4	8,595
Singapore	25,346	4,445	675	118.4		-174	2.7	21	0	0.1	4,809	19.0	20,516
Thailand	3,017	44	0	0.0		-2	0.0	56	0	1.9	2,844	94.3	117
Brunei Darussalam	141	313	0	0.0		0	0.0	1	0	0.7	134	95.0	6
Cambodia	122	7	0	0.0		0	0.0	0	0	0.0	121	99.2	1
Lao PDR	19	3	0	0.0		0	0.0	0	0	0.0	14	73.7	5
Myanmar	181	3	1	0.0	^~	1	0.6	6	0	3.3	79	43.6	96
Vietnam	288	3	0	0.0	~~~	0	0.0	0	0	0.0	252	87.5	36
Belgium	53,981	4,687	202	17.5		-128	0.4	8,843	82	16.4	13,937	25.8	31,201
France	178,184	2,742	1,977	30.4		1,249	1.1	27,032	81	15.2	57,368	32.2	93,784
Germany	174,098	2,098	927	11.2		332	0.5	7,861	123	4.5	148,700	85.4	17,537
Italy	222,104	3,687	888	14.7		-514	0.4	31,106	195	14.0	112,541	50.7	78,457
Netherlands	43,211	2,500	227	13.1		31	0.5	5,562	52	12.9	-	-	-
Spain	236,899	5,055	661	14.1		67	0.3	27,104	184	11.4	140,823	59.4	60,764
Switzerland	30,413	3,517	33	3.8		-3	0.1	1,870	3	6.1	27,100	89.1	1,443
UK	229,705	3,415	3,242	48.2		-161	1.4	33,186	494	14.4	-	-	-
Australia	6,989	269	9	0.3		-1	0.1	98	0	1.4	6,297	90.1	594
Brazil	190,137	900	11,923	56.4		3,303	6.7	13,240	779	7.0	78,424	41.2	98,473
Canada	73,568	1,946	1,149	30.4		-6	1.6	5,425	125	7.4	35,177	47.8	32,966
India	78,055	57	3,763	2.7		239	5.1	2,551	136	3.3	26,400	33.8	49,104
Iran	112,725	1,340	1,958	23.3	_~~_	477	1.8	6,783	50	6.0	89,428	79.3	16,514
Russia	242,271	1,652	10,028	68.4		-871	4.3	2,212	96	0.9	48,003	19.8	192,056
Turkey	143,114	1,703	1,639	19.5		-65	1.2	3,952	58	2.8	101,715	71.1	37,447
US	1,387,837	4,192	20,802	62.8		-847	1.5	83,991	1,742	6.1	243,430	17.5	1,060,416

Source: Haver Analytics, sourced from John Hopkins University; AMRO staff calculations.

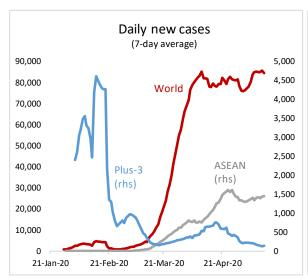
Notes: New cases since previous day. \(\Delta \) refers to percentage change since previous day. Fatality rate measured as deaths per confirmed infections.

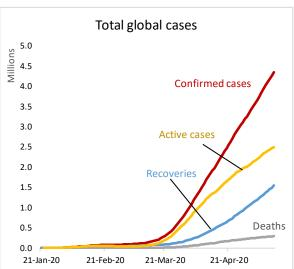
^{1/} Since January 31, 2020.

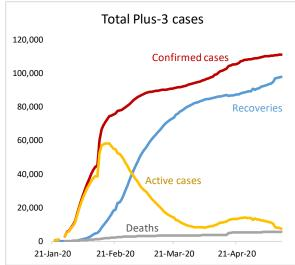
 $[\]ensuremath{\mathrm{2/\,Recovery}}$ rate is a proxy for the stage of the cycle.

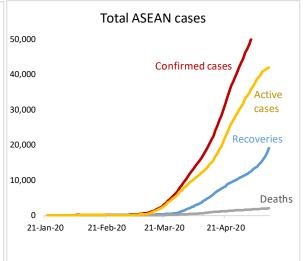


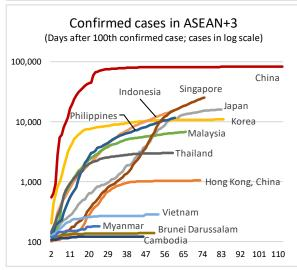
COVID Monitor

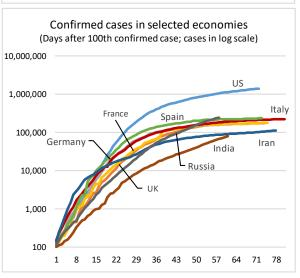












Source: Haver Analytics, sourced from John Hopkins University; AMRO staff calculations.