

COVID Monitor

Friday, June 05, 2020

Global Coronavirus Cases

6,632,985
Total Cases

2,869,963
Recovered Cases
(43.3%)
3,371,886
Active Cases
(50.8%)

ASEAN+3 Coronavirus Cases						
211,024 Total Cases						
151,961 Recovered Cases		8,732 Deaths				
(72.0%)		(4.1%)				
	50,331					
	Active Cases					
	(23.9%)					

Plus-3 Coronavirus Cases					
112,70 Total Ca					
104,661	5,822				
Recovered Cases	Deaths				
(92.9%)	(5.2%)				
2,22	2				
Active Ca	ases				
(2.0%))				

ASEAN Coronavir	rus Cases					
98,319 Total Cases						
47,300 Recovered Cases (48.1%)	2,910 Deaths (3.0%)					
48,10 Active Ca (48.9%,	ises					

Statistics

- More than 2,000 new cases were reported across the **ASEAN+3 region** yesterday.
- Malaysia reported <u>277 new cases</u>, the highest daily increase it has reported so far. Most of the new cases were found amid a <u>new cluster at an immigration detention center</u>.
- Around the globe, <u>more than 30,000 new cases</u> were reported in **Brazil** yesterday. The
 United States reported <u>more than 20,000 new cases</u>.

News

- Japan is planning on <u>negotiating immigration restrictions for business travellers from</u>
 <u>Thailand, Vietnam, Australia and New Zealand</u>. Once an agreement is reached, business travellers from these countries could skip the 14-day quarantine upon arrival with proof of a negative coronavirus test result.
- Jakarta, the coronavirus epicenter in Indonesia, will extend its large-scale social restrictions (PSSB) Jakarta for a third time. Some restrictions will gradually be eased over the next two weeks, including the reopening of houses of worship, malls, and offices, though with restrictions. Schools will remain closed until further notice.



COVID Monitor

Overview of Confirmed COVID-19 Cases

Data as of

_	Total	Cases per 1M	New	New Cases	New Cases	ΔNew	Δ% New	Total	New	Fatality	Total	Recovery
Economy	Cases	Population	Cases	per 1M Pop.	(7-day avg) ¹	Cases	Cases	Deaths	Deaths	Rate (%)	Recovered	Rate (%) ²
Global	6,632,985		124,350			-6,047	1.9	391,136	5,189	5.9	2,869,963	43.3
ASEAN+3	211,024		2,127		M	-42	1.0	8,732	39	4.1	151,961	72.0
Plus-3	112,705		94		Λ	24	0.1	5,822	6	5.2	104,661	92.9
ASEAN	98,319		2,033		<u>^</u>	-66	2.1	2,910	33	3.0	47,300	48.1
China	83,027	59	5	0.0	Λ	4	0.0	4,634	0	5.6	78,328	94.3
Hong Kong, China	1,099	144	6	0.8		6	0.5	4	0	0.4	1,042	94.8
Japan	16,911	134	44	0.3		14	0.3	911	6	5.4	14,785	87.4
Korea	11,668	224	39	0.7		0	0.3	273	0	2.3	10,506	90.0
Indonesia	28,818	107	585	2.2		-99	2.1	1,721	23	6.0	8,892	30.9
Malaysia	8,247	248	277	8.3		184	3.5	115	0	1.4	6,559	79.5
Philippines	20,382	185	634	5.8		-117	3.2	984	10	4.8	4,248	20.8
Singapore	36,922	6,475	517	90.7		-52	1.4	24	0	0.1	23,904	64.7
Thailand	3,101	46	17	0.2		16	0.6	58	0	1.9	2,968	95.7
Daniel Daniel	444	242		0.0	٨.		0.0	2		1.1	420	07.0
Brunei Darussalam	141	313	0	0.0		0	0.0		0	1.4	138	97.9
Cambodia	125	7	0	0.0	M	0	0.0	0	0	0.0	123	98.4
Lao PDR	19 236	3	0	0.0		0	0.0	0 6	0	0.0	18	94.7
Myanmar Vietnam	236 328	4 3	3 0	0.1 0.0	^~~	2	1.3 0.0	0	0	2.5 0.0	148 302	62.7 92.1
Vietnam	320	3	U	0.0	~~ ~~	- 0	0.0	- 0	- 0	0.0	302	92.1
Belgium	58,767	5,103	82	7.1		12	0.1	9,548	26	16.2	16,048	27.3
France	188,836	2,905	-	-			-	29,010	43	15.4	67,510	35.8
Germany	184,472	2,223	351	4.2		109	0.2	8,635	33	4.7	167,909	91.0
Italy	234,013	3,885	177	2.9		-144	0.1	33,689	88	14.4	161,895	69.2
Netherlands	46,942	2,716	209	12.1		123	0.4	5,990	13	12.8		-
Spain	240,660	5,135	334	7.1		-60	0.1	28,752	5	11.9	150,376	62.5
Switzerland	30,913	3,575	20	2.3		1	0.1	1,921	0	6.2	28,600	92.5
United Kingdom	281,661	4,188	1,805	26.8		-66	0.6	39,904	176	14.2	· -	-
	-		-									
Brazil	614,941	2,909	30,925	146.3		2,292	5.3	34,021	1,473	5.5	254,963	41.5
Canada	95,269	2,519	628	16.6		-53	0.7	7,717	138	8.1	52,184	54.8
Chile	118,292	6,079	4,664	239.7		-278	4.1	1,356	81	1.1	44,946	38.0
Mexico	105,680	832	4,442	35.0		530	4.4	12,545	816	11.9	74,758	70.7
Peru	183,198	5,581	4,284	130.5		-4,591	2.4	5,031	137	2.7	76,228	41.6
United States	1,867,876	5,642	20,650	62.4		1,042	1.1	108,044	1,036	5.8	485,002	26.0
Australia	7,247	279	7	0.3		-4	0.1	103	0	1.4	6,683	92.2
India	226,713	166	9,889	7.2		256	4.6	6,363	275	2.8	108,450	47.8
Iran	164,270	1,952	3,574	42.5		440	2.2	8,071	59	4.9	127,485	77.6
Russia	440,538	3,005	8,823	60.2		294	2.0	5,376	168	1.2	204,197	46.4
Saudi Arabia	93,157	2,680	1,975	56.8	^	-196	2.2	611	32	0.7	68,965	74.0
Turkey	167,410	1,992	988	11.8		121	0.6	4,630	21	2.8	131,778	78.7

 ${\it Source: Haver Analytics, sourced from John Hopkins University; AMRO staff calculations.}$

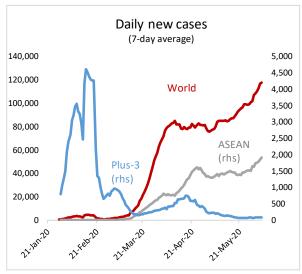
Notes: New cases since previous day. \(\Delta \) refers to percentage change since previous day. Fatality rate measured as deaths per confirmed infections.

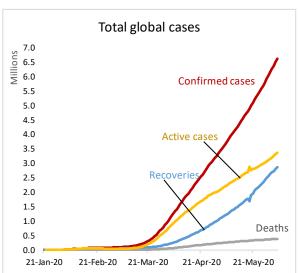
^{1/} Since January 31, 2020.

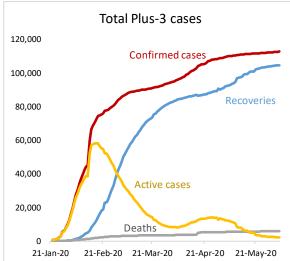
^{2/} Recovery rate is a proxy for the stage of the cycle.

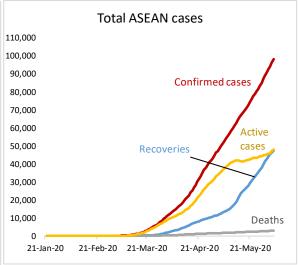


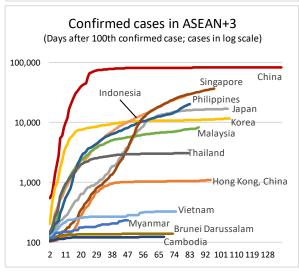
COVID Monitor

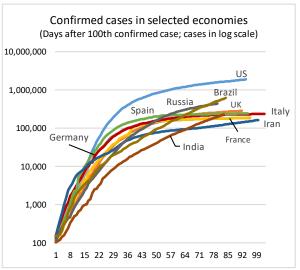












Source: Haver Analytics, sourced from John Hopkins University; AMRO staff calculations.