

COVID Monitor

Monday, June 01, 2020

Global Coronavirus Cases

6,166,946
Total Cases

2,641,329
372,035
Recovered Cases
(42.8%)
(6.0%)
3,153,582
Active Cases
(51.1%)

ASEAN+3 Coronavirus Cases						
203,! Total C						
147,034 Recovered Cases (72.2%)	8,580 Deaths (4.2%)					
47,9	21					
Active ((23.5						

Plus-3 Coronavir	us Cases
112,3 Total Ca	
104,108 Recovered Cases (92.7%)	5,807 Deaths (5.2%)
2,44 Active Ca (2.2%)	ases

ASEAN Coronavirus Cases						
91,180 Total Cases						
42,926 Recovered Cases	2,773 Deaths					
(47.1%) 45,481	(3.0%)					
Active Case (49.9%)	es					

Statistics

- Worldwide confirmed cases surpassed 6 million, with more than 370,000 confirmed deaths.
- More than 200,000 cases have been confirmed across the **ASEAN+3 region**, with more than 8,500 confirmed deaths.
- The **Philippines** reported its <u>highest daily increase with more than 1,000 new cases</u> on Friday, though the majority seems to be due to testing backlog, and not constituting newly discovered cases.

News

- **Singapore** and **China** agreed to establish a <u>fast-lane arrangement to facilitate essential travel</u> for business and official purposes between the two countries. This is the first such arrangement for Singapore, but discussions around similar arrangements with Malaysia, Korea, Australia and New Zealand are ongoing. **China** and **Korea** established a fast-track entry arrangement last month.
- Thailand's Phase 3 of lockdown easing begins today, including shortened curfew hours, extended mall hours, some reopening of schools, gyms and cinemas.
- Brunei Darussalam has not reported any new cases for more than 3 weeks. <u>Schools will</u>
 gradually reopen tomorrow. <u>Mosques reopened last week</u> after closing for more than two
 months.
- Among the more than 100 vaccines against the coronavirus under development globally, an inactivated vaccine (which employs a killed version of the virus which still triggers an immune response) developed jointly by the Beijing Institute of Biological Products and China National Biotec Group Co., has completed Phase II testing. Safety and effectiveness have been shown among more than 2,000 vaccinated people. The vaccine will move to Phase III now, and may be ready to launch at the end of this year or early next year.



COVID Monitor

Overview of Confirmed COVID-19 Cases

Data as of 31/5/2020

Economy	Total	Cases per 1M	New	New Cases	New Cases	ΔNew	Δ% New	Total	New	Fatality	Total	Recovery	Active
Economy	Cases	Population	Cases	per 1M Pop.	(7-day avg) ¹	Cases	Cases	Deaths	Deaths	Rate (%)	Recovered	Rate (%) ²	Cases
Global	6,166,946		107,929			-26,813	1.8	372,035	2,909	6.0	2,641,329	42.8	3,153,582
ASEAN+3	203,535		2,229		M	452	1.1	8,580	52	4.2	147,034	72.2	47,921
Plus-3	112,355		88		Λ	13	0.1	5,807	5	5.2	104,108	92.7	2,440
ASEAN	91,180		2,141			439	2.4	2,773	47	3.0	42,926	47.1	45,481
China	83,017	59	16	0.0	đ	14	0.0	4,634	0	5.6	78,307	94.3	76
	1,084	142	2	0.0		-1	0.0	4,654	0	0.4	1,037	94.3	43
Hong Kong, China	1,084	133	35	0.3		-1 -8	0.2	4 898	4	5.4	1,037	95.7 85.6	43 1,511
Japan	11,503	221	35	0.3		-o 8	0.2	271	1	2.4	10,422	90.6	810
Korea	11,505	221	33	0.7		0	0.5	2/1	1	2.4	10,422	90.6	810
Indonesia	26,473	98	700	2.6		143	2.7	1,613	40	6.1	7,308	27.6	17,552
Malaysia	7,819	235	57	1.7	~~~	27	0.7	115	0	1.5	6,353	81.3	1,351
Philippines	18,086	164	862	7.8	رسبر	272	5.0	957	7	5.3	3,909	21.6	13,220
Singapore	34,884	6,118	518	90.8		12	1.5	23	0	0.1	21,699	62.2	13,162
Thailand	3,081	45	4	0.1		3	0.1	57	0	1.9	2,963	96.2	61
	-,							-	-		,		-
Brunei Darussalam	141	313	0	0.0		0	0.0	2	0	1.4	138	97.9	1
Cambodia	125	7	0	0.0		-1	0.0	0	0	0.0	123	98.4	2
Lao PDR	19	3	0	0.0		0	0.0	0	0	0.0	16	84.2	3
Myanmar	224	4	0	0.0	^~	-17	0.0	6	0	2.7	138	61.6	80
Vietnam	328	3	0	0.0	\sim	0	0.0	0	0	0.0	279	85.1	49
Belgium	58,381	5,069	195	16.9		70	0.3	9,467	14	16.2	15,887	27.2	33,027
France	185,851	2,860	235	3.6	~~~	-1,565	0.1	28,751	31	15.5	66,123	35.6	90,977
Germany	183,410	2,210	221	2.7		-46	0.1	8,540	10	4.7	165,352	90.2	9,518
Italy	232,997	3,868	333	5.5		-83	0.1	33,415	75	14.3	157,507	67.6	42,075
Netherlands	46,442	2,687	185	10.7		54	0.4	5,956	5	12.8	-	-	-
Spain	239,479	5,110	251	5.4		-413	0.1	28,752	2	12.0	150,376	62.8	53,521
Switzerland	30,862	3,569	17	2.0		0	0.1	1,920	1	6.2	28,500	92.3	442
United Kingdom	274,762	4,085	1,936	28.8		332	0.7	38,489	113	14.0	-	-	-
Brazil	514,849	2,436	16,409	77.6		-16,865	3.3	29,314	480	5.7	206,555	40.1	278,980
Canada	92,479	2,446	798	21.1		26	0.9	7,374	215	8.0	49,213	53.2	35,892
Chile	99,688	5,123	4,830	248.2		610	5.1	1,054	57	1.1	42,727	42.9	55,907
Mexico	90,664	713	3,152	24.8		267	3.6	9,930	151	11.0	63,772	70.3	16,962
Peru	164,476	5,011	8,805	268.2		-5,087	5.7	4,506	135	2.7	67,208	40.9	92,762
United States	1,786,133	5,395	19,949	60.3		-4,126	1.1	104,232	602	5.8	444,758	24.9	1,237,143
	,,	-,	-,-			, -		,			,	_	, - , -
Australia	7,202	277	10	0.4	$\overline{}$	2	0.1	103	0	1.4	6,618	91.9	481
India	190,609	139	8,782	6.4		446	4.8	5,408	223	2.8	91,852	48.2	93,349
Iran	151,466	1,800	2,516	29.9		234	1.7	7,797	63	5.1	118,848	78.5	24,821
Russia	405,843	2,768	9,268	63.2		316	2.3	4,693	138	1.2	171,883	42.4	229,267
Saudi Arabia	85,261	2,453	1,877	54.0	^	259	2.3	503	23	0.6	62,442	73.2	22,316
Turkey	163,942	1,951	839	10.0		-144	0.5	4,540	25	2.8	127,973	78.1	31,429

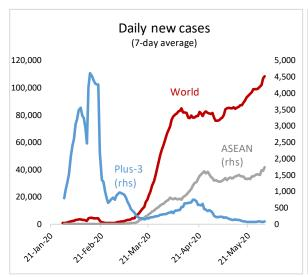
Source: Haver Analytics, sourced from John Hopkins University; AMRO staff calculations.

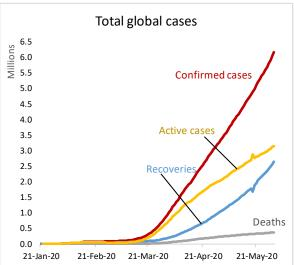
Notes: New cases since previous day. $\Delta\%$ refers to percentage change since previous day. Fatality rate measured as deaths per confirmed infections.

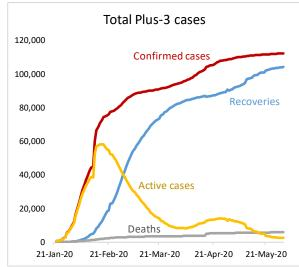
^{1/} Since January 31, 2020. 2/ Recovery rate is a proxy for the stage of the cycle.

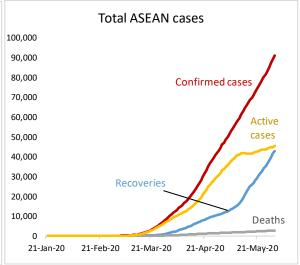


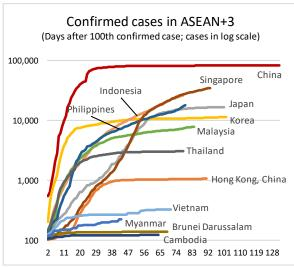
COVID Monitor

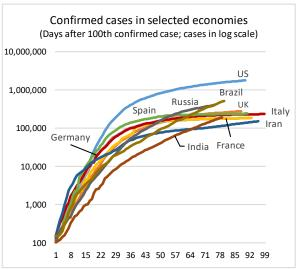












Source: Haver Analytics, sourced from John Hopkins University; AMRO staff calculations.