

COVID Monitor

Wednesday, June 17, 2020

Global Coronavirus Cases							
8,173,940 Total Cases							
	443,685 Deaths						
3,775,086 Active Cases	(5.4%)						
	3,173,940 Total Cases 3,775,086						

ASEAN+3 Coronavirus Cases						
234, ⁻ Total C						
170,805	9,399					
Recovered Cases	Deaths					
(72.8%)	(4.0%)					
54,5	29					
Active	Cases					
(23.2	%)					

Plus-3 Coronavirus Cases						
114,0 Total C						
105,874 Recovered Cases (92.8%)	5,851 Deaths (5.1%)					
2,33 Active 0 (2.0%	Cases					

ASEAN Coronavirus Cases							
120,674 Total Cases							
64,931 Recovered Cases (53.8%)	3,548 Deaths (2.9%)						
52,199 Active Cas (43.3%)							

Statistics

- <u>1,761 new cases</u> were reported across the **ASEAN+3 region** yesterday and 45 new deaths.
- Indonesia reported 1,106 new cases, for a total of 40,400 cases.
- China confirmed 44 new cases, out of which 31 were reported in Beijing.
- **Brazil** reported a <u>new daily high of 34,918 new cases</u>, pushing the total to 923,189. Brazil also reported 1,282 new deaths, bringing the total to 45,241.

News

- In the **Philippines**, partial restrictions under the <u>"general community quarantine" in Manila will remain in place for at least another two weeks</u>. Strict stay-at-home orders were reimposed in Cebu City, the country's fifth most populous city, due to a rise in new cases. Restrictions were further eased in regions with low virus risk.
- In **China**, Beijing has <u>closed all schools and raised its emergency response to level two</u>. As the new outbreak has been linked to a wholesale seafood and meat market, authorities are increasing inspections of imported meat and seafood.
- **Hong Kong** is <u>lifting more social distancing restrictions</u>, including increasing the limit on public gatherings from 8 to 50 people and allowing restaurants to operate at full capacity.
- In a <u>clinical trial of 6,000 patients</u> led by Oxford University, an inexpensive, widely available low-dose steroid called <u>dexamethasone has been shown to reduce death rates among severe cases of Covid-19</u>. Scientist called it the first drug proven to reduce coronavirus-related deaths.



COVID Monitor

Overview of Confirmed COVID-19 Cases

Data as of 16/6/2020

Economy	Total	Cases per 1M	New	New Cases	New Cases	ΔNew	Δ% New	Total	New	Fatality	Total	Recovery	Active
Economy	Cases	Population	Cases	per 1M Pop.	(7-day avg) ¹	Cases	Cases	Deaths	Deaths	Rate (%)	Recovered	Rate (%) ²	Cases
Global	8,173,940		139,436			5,856	1.7	443,685	6,786	5.4	3,955,169	48.4	3,775,086
ASEAN+3	234,733		1,761		A	-149	0.8	9,399	45	4.0	170,805	72.8	54,529
Plus-3	114,059		132		Λ	-15	0.1	5,851	6	5.1	105,874	92.8	2,334
ASEAN	120,674		1,629			-134	1.4	3,548	39	2.9	64,931	53.8	52,195
China	83,265	59	44	0.0	Λ	4	0.1	4,634	0	5.6	78,379	94.1	252
Hong Kong, China	1,112	146	0	0.0		-3	0.0	4	0	0.4	1,069	96.1	39
Japan	17,484	139	45	0.4		-25	0.3	934	5	5.3	15,652	89.5	898
Korea	12,198	234	43	0.8	_^	9	0.4	279	1	2.3	10,774	88.3	1,145
Indonesia	40,400	150	1,106	4.1	مسبب	89	2.8	2,231	33	5.5	15,703	38.9	22,466
Malaysia	8,505	256	11	0.3		-30	0.1	121	0	1.4	7,733	90.9	651
Philippines	26,781	243	361	3.3		-129	1.4	1,103	5	4.1	6,552	24.5	19,126
Singapore	40,969	7,185	151	26.5		-63	0.4	26	0	0.1	31,163	76.1	9,780
Thailand	3,135	46	0	0.0		0	0.0	58	0	1.9	2,993	95.5	84
Brunei Darussalam	141	313	0	0.0		0	0.0	3	1	2.1	138	97.9	0
Cambodia	128	8	0	0.0	\	0	0.0	0	0	0.0	126	98.4	2
Lao PDR	19	3	0	0.0	M	0	0.0	0	0	0.0	19	100.0	0
Myanmar	262	5	0	0.0	^	-1	0.0	6	0	2.3	179	68.3	77
Vietnam	334	3	0	0.0	~^~	0	0.0	0	0	0.0	325	97.3	9
Belgium	60,155	5,223	55	4.8		-68	0.1	9,663	2	16.1	16,625	27.6	33,867
France	189,670	2,918	0	0.0		-26	0.0	29,484	109	15.5	69,943	36.9	90,168
Germany	188,252	2,269	570	6.9		406	0.3	8,820	13	4.7	172,842	91.8	6,590
Italy	237,500	3,943	210	3.5		-91	0.1	34,405	34	14.5	178,526	75.2	24,569
Netherlands	49,087	2,841	139	8.0		-26	0.3	6,070	5	12.4	-	-	-
Spain	244,328	5,213	219	4.7		38	0.1	28,752	0	11.8	150,376	61.5	53,521
Switzerland	31,154	3,603	23	2.7		9	0.1	1,954	15	6.3	28,900	92.8	300
United Kingdom	299,600	4,455	1,285	19.1	_~_	312	0.4	42,054	233	14.0	-	-	-
Brazil	923,189	4,368	34,918	165.2		14,271	3.9	45,241	1,282	4.9	490,005	53.1	387,943
Canada	101,087	2,673	324	8.6		-35	0.3	8,271	43	8.2	61,899	61.2	30,917
Chile	184,449	9,479	5,013	257.6		-130	2.8	3,383	21	1.8	156,232	84.7	24,834
Mexico	154,863	1,219	4,599	36.2		1,172	3.1	18,310	730	11.8	115,394	74.5	21,159
Peru	237,156	7,225	4,164	126.9		908	1.8	7,056	196	3.0	125,205	52.8	104,895
United States	2,131,492	6,439	23,643	71.4		3,756	1.1	116,803	836	5.5	583,503	27.4	1,431,186
Australia	7,370	284	23	0.9		11	0.3	103	0	1.4	6,861	93.1	407
India	354,065	259	11,039	8.1		796	3.2	11,903	2,003	3.4	186,935	52.8	155,227
Iran	192,439	2,287	2,563	30.5	~~	114	1.3	9,065	115	4.7	152,675	79.3	30,699
Russia	544,725	3,715	8,241	56.2		24	1.5	7,274	193	1.3	293,780	53.9	243,671
Saudi Arabia	136,315	3,921	4,267	122.7		-240	3.2	1,052	41	0.8	89,540	65.7	45,723
Turkey	181,298	2,157	1,467	17.5	~	-125	0.8	4,842	17	2.7	153,379	84.6	23,077

Source: Haver Analytics, sourced from John Hopkins University; AMRO staff calculations.

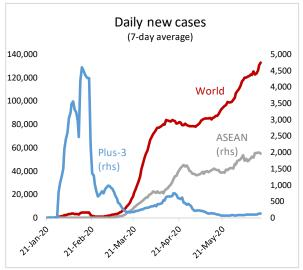
Notes: New cases since previous day. $\Delta\%$ refers to percentage change since previous day. Fatality rate measured as deaths per confirmed infections.

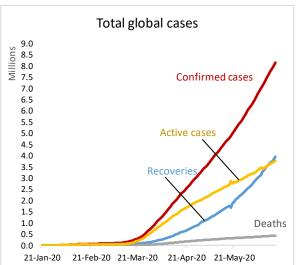
^{1/} Since January 31, 2020.

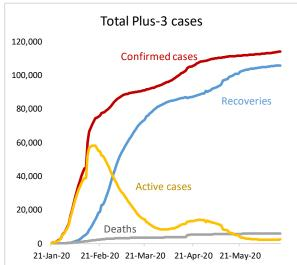
^{2/} Recovery rate is a proxy for the stage of the cycle.

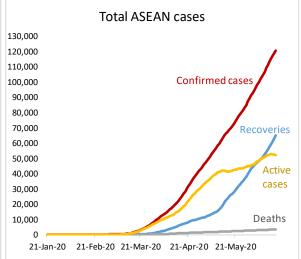


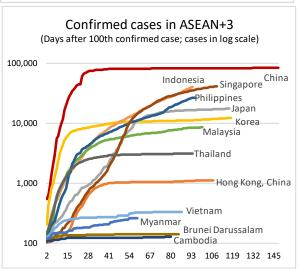
COVID Monitor

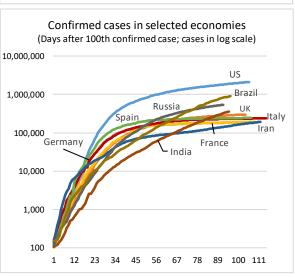












Source: Haver Analytics, sourced from John Hopkins University; AMRO staff calculations.