

COVID Monitor

Tuesday, June 30, 2020

10,278,458
Total Cases

5,219,513
Recovered Cases
(50.8%)
4,554,009
Active Cases
(44.3%)

ASEAN+3 Coronavirus Cases

263,962
Total Cases

191,470
Recovered Cases
(72.5%)
62,323
Active Cases
(23.6%)

Plus-3 Coronavirus Cases						
	116,010 Total Cases					
107,499		5,895				
Recovered Cases		Deaths				
(92.7%)		(5.1%)				
	2,616					
	Active Cases					
	(2.3%)					

ASEAN Coronavirus Cases							
147,952 Total Cases							
83,971 Recovered Cases (56.8%)		4,274 Deaths (2.9%)					
	59,707 Active Cases (40.4%)						

Statistics

- Almost 2,500 new cases were reported across the ASEAN+3 region yesterday, including around 1,000 each in Indonesia and the Philippines.
- **Japan** reported <u>110 new cases</u> yesterday, the third time in the last four days it reported more than 100 new cases.
- No new cases were reported across the BCLMV economies.

News

- The emergency decree in **Thailand** was extended another month until the end of July even as no local transmission has been reported in more than a month. Thailand will enter Phase 5 of its reopening plan tomorrow, allowing all schools, bars, nightclubs and other entertainment venues to reopen.
- **Myanmar** <u>extended its travel restrictions</u>, including a ban on all international commercial passenger flights, until the end of July.
- One of the eight vaccine candidates in China has received approval to be administered in the
 Chinese military. The vaccine, Ad5-nCoV, was developed in collaboration between the
 military's research unit and CanSino Biologics, and clinical trials proved it was safe and
 showed some efficacy. The vaccine is currently limited to military use only and large scale
 phase 3 clinical trials are still needed to better understand the immune response associated
 with the vaccine necessary for any wide spread approval.
- As the epidemic is accelerating again in the United States, many states have begun to
 postpone their reopening plans or have reinstated previously lifted restrictions, including
 heavily affected Texas, Florida, Arizona and California.



COVID Monitor

Overview of Confirmed COVID-19 Cases

Data as of 29/6/2020

	Total	Cases per 1M	New	New Cases per	New Cases	ΔNew	Δ% New	Total	New	Fatality	Total	Recovery	Active
Economy	Cases	Population	Cases	1M Pop.	(7-day avg) ¹	Cases	Cases	Deaths	Deaths	Rate (%)	Recovered	Rate (%) ²	Cases
Global	10,278,458		132,667		مسسر	-33,589	1.3	504,936	3,043	4.9	5,219,513	50.8	4,554,009
ASEAN+3	263,962		2,453		<u>M</u>	201	0.9	10,169	62	3.9	191,470	72.5	62,323
Plus-3	116,010		176		M	8	0.2	5,895	0	5.1	107,499	92.7	2,616
ASEAN	147,952		2,277			193	1.6	4,274	62	2.9	83,971	56.8	59,707
	,				_			.,			55,5: 2		20,101
China	83,531	59	19	0.0	Λ	7	0.0	4,634	0	5.5	78,469	93.9	428
Hong Kong, China	1,203	158	4	0.5		2	0.3	7	0	0.6	1,105	91.9	91
Japan	18,476	147	110	0.9	^_	-2	0.6	972	0	5.3	16,388	88.7	1,116
Korea	12,800	246	43	0.8	_^	1	0.3	282	0	2.2	11,537	90.1	981
Indonesia	55,092	204	1,082	4.0		-116	2.0	2,805	51	5.1	23,800	43.2	28,487
Malaysia	8,637	260	3	0.1		-15	0.0	121	0	1.4	8,334	96.5	182
Philippines	36,438	331	983	8.9		331	2.8	1,255	11	3.4	9,956	27.3	25,227
Singapore	43,661	7,657	202	35.4		-11	0.5	26	0	0.1	37,985	87.0	5,650
Thailand	3,169	47	7	0.1		7	0.2	58	0	1.8	3,053	96.3	58
Davis el Democraticos	4.44	242		0.0	/ _		0.0			2.1	120	07.0	
Brunei Darussalam	141	313	0	0.0	— <u>~</u> —	0	0.0	3	0	2.1	138	97.9	0
Cambodia	141	8	0	0.0		0	0.0	0	0	0.0	130	92.2	11
Lao PDR	19	3	0	0.0		0	0.0	0	0	0.0	19	100.0	0
Myanmar	299	6	0	0.0	/\/\	-3	0.0	6	0	2.0	221	73.9	72
Vietnam	355	4	0	0.0	~~ \~~	0	0.0	0	0	0.0	335	94.4	20
Belgium	61,361	5,328	66	5.7	<u></u>	1,680	0.1	9,732	0	15.9	16,941	27.6	34,688
France	194,109	2,987	-	5.7		-,000	-	29,781	0	15.3	71,595	36.9	92,778
Germany	195,042	2,351	349	4.2		114	0.2	8,976	8	4.6	177,770	91.1	8,296
Italy	240,436	3,992	126	2.1		-48	0.2	34,744	6	14.5	189,196	78.7	16,496
Netherlands	50,223	2,906	76	4.4		3	0.2	6,107	2	12.2	103,130	-	10,430
Spain	248,970	5,312	200	4.3		-101	0.2	28,752	3	11.5	150,376	60.4	53,521
Switzerland	31,652	3,660	35	4.0		-27	0.1	1,962	0	6.2	29,100	91.9	590
United Kingdom	313,470	4,661	830	12.3	\sim	-83	0.3	43,659	25	13.9	23,100	-	330
Onited Kingdom	313,470	4,001	030	12.3		03	0.5	43,033		13.3			
Brazil	1,368,195	6,473	24,052	113.8	مر	-6,424	1.8	58,314	692	4.3	757,811	55.4	552,070
Canada	105,830	2,799	637	16.8		322	0.6	8,628	46	8.2	68,698	64.9	28,504
Chile	275,999	14,184	4,017	206.4		-199	1.5	5,575	66	2.0	236,154	85.6	34,270
Mexico	220,657	1,736	3,805	29.9		-245	1.8	27,121	473	12.3	170,147	77.1	23,389
Peru	282,365	8,602	2,946	89.8		-484	1.1	9,504	187	3.4	171,159	60.6	101,702
United States	2,580,968	7,796	39,519	119.4		797	1.6	125,967	330	4.9	705,203	27.3	1,749,798
	, ,												
Australia	7,836	302	72	2.8		-6	0.9	104	0	1.3	7,008	89.4	724
India	548,318	400	0	0.0	^	-19,459	0.0	16,475	0	3.0	321,723	58.7	210,120
Iran	225,205	2,676	2,536	30.1	~~	47	1.1	10,670	162	4.7	186,180	82.7	28,355
Russia	640,246	4,367	6,683	45.6		-101	1.1	9,152	92	1.4	402,778	62.9	228,316
Saudi Arabia	186,436	5,363	3,943	113.4	^	-46	2.2	1,599	48	0.9	127,118	68.2	57,719
Turkey	198,613	2,363	1,374	16.3	^_	18	0.7	5,115	18	2.6	171,809	86.5	21,689

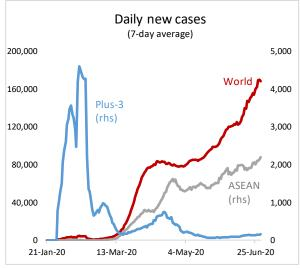
Source: Haver Analytics, sourced from John Hopkins University; AMRO staff calculations.

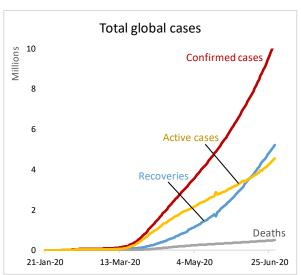
Notes: New cases since previous day. Δ% refers to percentage change since previous day. Fatality rate measured as deaths per confirmed infections. 1/ Since January 31, 2020.

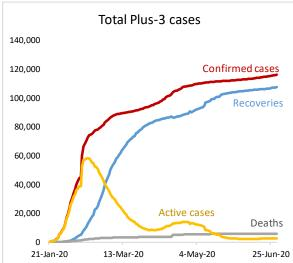
2/ Recovery rate is a proxy for the stage of the cycle.

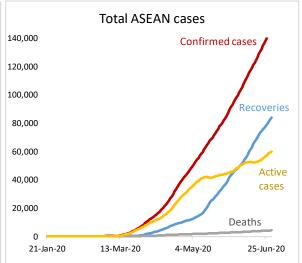


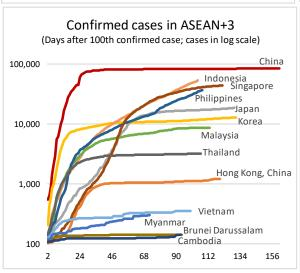
COVID Monitor

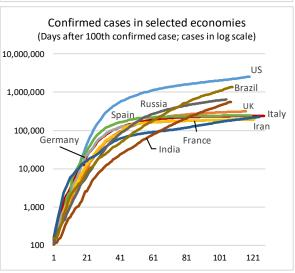












 $Source: Haver \ Analytics, sourced \ from \ John \ Hopkins \ University; AMRO \ staff \ calculations.$