

COVID Monitor

Wednesday, June 10, 2020

7,242,235
Total Cases

3,375,668
411,277
Recovered Cases
(46.6%)
(5.7%)
3,455,290
Active Cases
(47.7%)

ASEAN+3 Coronavirus Cases						
220,0 Total C						
157,890 Recovered Cases (71.7%)	8,982 Deaths (4.1%)					
53,1 Active ((24.2:	Cases					

Plus-3 Coronavi	rus Cases
113,1 Total Ca	
105,158	5,834
Recovered Cases	Deaths
(92.9%)	(5.2%)
2,17	4
Active C	ases
(1.9%	5)

ASEAN Coronavirus Cases						
106,903 Total Cases						
52,732 Recovered Cases (49.3%)	3,148 Deaths (2.9%)					
51,02 Active Ca (47.7%	ases					

Statistics

- Confirmed cases in the ASEAN+3 region <u>surpassed 220,000</u>, with almost 9,000 confirmed deaths.
- **Indonesia** reported <u>1,043 newly confirmed cases</u> yesterday, its highest daily increase so far. In total, more than 33,000 infections have been confirmed, with 1,923 deaths.

News

- In Vietnam, <u>bars and other entertainment venues will be allowed to reopen</u>—the last businesses to receive permission. Vietnam has not reported local transmission of cases for 54 days. Foreign nationals have been banned from entering the country since March; but international flights are set to reopen gradually, depending on the coronavirus situation in the countries involved.
- In Korea, it is now mandatory to <u>register with a smartphone-based QR code when going to bars, nightclubs or other entertainment venues</u>. The new measure is part of the overall contact tracing system and was introduced after several new clusters, including one in Seoul's nightclub district, emerged over recent weeks.
- From today, **Indonesia** is allowing airlines to <u>resume domestic air travel at 70% of their</u> <u>passenger capacity</u>. Strict social-distancing rules and mandatory virus testing for passengers
- **Singapore** will soon start <u>issuing a wearable device for contact tracing called "TraceTogether Token".</u> The token will be based on short-distance Bluetooth signals, logging interactions with nearby tokens. The device might be issued to everyone in Singapore.
- After stopping to report the cumulative number of infections and deaths over the weekend, the Brazilian government <u>resumed publishing the data</u> following a Supreme Court ruling.
 The number of confirmed cases in Brazil is currently almost 740,000 with more than 38,000 confirmed deaths.



COVID Monitor

Overview of Confirmed COVID-19 Cases

Data as of 9/6/2020

Economy	Total	Cases per 1M	New	New Cases	New Cases	ΔNew	Δ% New	Total	New	Fatality	Total	Recovery	Active
LCOHOINY	Cases	Population	Cases	per 1M Pop.	(7-day avg) ¹	Cases	Cases	Deaths	Deaths	Rate (%)	Recovered	Rate (%) ²	Cases
Global	7,242,235		123,764			15,640	1.7	411,277	4,755	5.7	3,375,668	46.6	3,455,290
ASEAN+3	220,069		1,894		M	2	0.9	8,982	48	4.1	157,890	71.7	53,197
Plus-3	113,166		104		Λ	41	0.1	5,834	2	5.2	105,158	92.9	2,174
ASEAN	106,903		1,790			-39	1.7	3,148	46	2.9	52,732	49.3	51,023
China	83,046	59	3	0.0	^	0	0.0	4,634	0	5.6	78,356	94.4	56
Hong Kong, China	1,107	145	0	0.0		-1	0.0	4	0	0.4	1,050	94.9	53
Japan	17,111	136	51	0.4		30	0.3	920	0	5.4	15,141	88.5	1,050
Korea	11,902	229	50	1.0		12	0.4	276	2	2.3	10,611	89.2	1,015
Indonesia	33,076	123	1,043	3.9	مر	196	3.3	1,923	40	5.8	11,414	34.5	19,739
1	,	251	1,045 7	0.2		196	0.1	1,923	0	1.4	,		
Malaysia	8,336 22,992	209	518	4.7		-61	2.3	1,017	6	4.4	6,975 4,736	83.7 20.6	1,244 17,239
Philippines		6,754	218	38.2		-168	0.6	25	0	0.1	4,736 25,877	67.2	12,612
Singapore Thailand	38,514 3,121	46	218	0.0		-100 -5	0.6	58	0	1.9	25,877	95.3	90
Illallallu	3,121	40		0.0		-5	0.1	36	U	1.9	2,973	95.5	90
Brunei Darussalam	141	313	0	0.0	<u> </u>	0	0.0	2	0	1.4	138	97.9	1
Cambodia	126	8	0	0.0	_,	0	0.0	0	0	0.0	125	99.2	1
Lao PDR	19	3	0	0.0	M	0	0.0	0	0	0.0	19	100.0	0
Myanmar	246	5	2	0.0		0	0.8	6	0	2.4	159	64.6	81
Vietnam	332	3	0	0.0		-1	0.0	0	0	0.0	316	95.2	16
Belgium	59,437	5,161	89	7.7	_	43	0.1	9,619	13	16.2	16,324	27.5	33,494
France	188,836	2,905	141	2.2		-1	0.1	29,237	84	15.5	68,736	36.4	89,626
Germany	186,506	2,248	397	4.8		38	0.2	8,736	41	4.7	170,129	91.2	7,641
Italy	235,561	3,911	283	4.7		3	0.1	34,043	79	14.5	168,646	71.6	32,872
Netherlands	47,903	2,772	164	9.5		-1	0.3	6,031	15	12.6	-	-	-
Spain	241,966	5,163	249	5.3	~~	82	0.1	28,752	0	11.9	150,376	62.1	53,521
Switzerland	30,988	3,584	16	1.9		9	0.1	1,934	11	6.2	28,700	92.6	354
United Kingdom	289,140	4,299	1,741	25.9	_~	536	0.6	40,883	286	14.1	-	-	-
Brazil	739,503	3,499	32,091	151.8		16,437	4.5	38,406	1,272	5.2	396,737	53.6	304,360
Canada	98,241	2,598	462	12.2		-139	0.5	7,970	60	8.1	56,117	57.1	34,154
Chile	142,759	7,337	3,913	201.1		-783	2.8	2,283	19	1.6	117,361	82.2	23,115
Mexico	124,301	978	4,199	33.0		1,200	3.5	14,649	596	11.8	90,748	73.0	18,904
Peru	203,736	6,207	4,040	123.1		859	2.0	5,571	0	2.7	92,929	45.6	105,236
United States	1,973,945	5,963	18,372	55.5		-100	0.9	111,834	999	5.7	524,855	26.6	1,337,256
A	7 274	200		0.2	^		0.1	102		1.4	6.746	02.7	422
Australia	7,274	280	7	0.3		5	0.1	103	0	1.4	6,740	92.7	432
India	276,146	202	10,218	7.5		1,776	3.8	7,750	277	2.8	134,670	48.8	133,726
Iran	175,927	2,091	2,095	24.9	~~~	52	1.2	8,425	74	4.8	138,457	78.7	29,045
Russia	484,630	3,305	8,587	58.6		-383	1.8	6,134	171	1.3	241,917	49.9	236,579
Saudi Arabia	108,571	3,123	3,288	94.6		-81	3.1	783	37	0.7	76,339	70.3	31,449
Turkey	172,114	2,048	993	11.8		4	0.6	4,729	18	2.7	144,598	84.0	22,787

 $Source: Haver\ Analytics,\ sourced\ from\ John\ Hopkins\ University;\ AMRO\ staff\ calculations.$

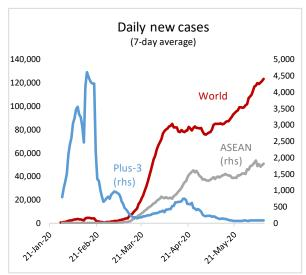
Notes: New cases since previous day. $\Delta\%$ refers to percentage change since previous day. Fatality rate measured as deaths per confirmed infections.

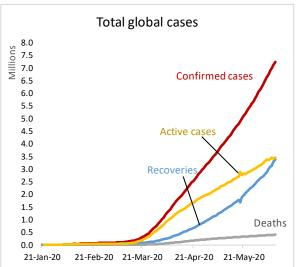
^{1/} Since January 31, 2020.

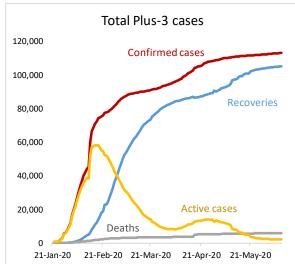
 $[\]ensuremath{\mathrm{2/}}$ Recovery rate is a proxy for the stage of the cycle.

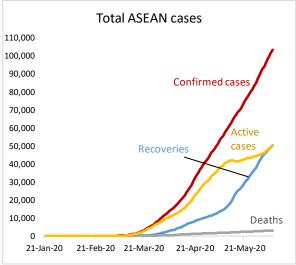


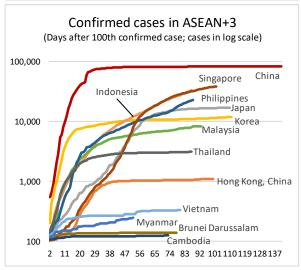
COVID Monitor

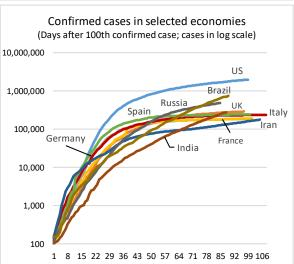












Source: Haver Analytics, sourced from John Hopkins University; AMRO staff calculations.