

COVID Monitor

Friday, June 19, 2020

8,488,977
Total Cases

4,155,099
Recovered Cases
(48.9%)

3,879,891
Active Cases
(45.7%)

ASEAN+3 Coronavirus Cases

238,964
Total Cases

174,450
Recovered Cases
(73.0%)

54,992
Active Cases
(23.0%)

Plus-3 Coronavirus Cases

114,343
Total Cases

106,058
Recovered Cases
(92.8%)

2,432
Active Cases
(2.1%)

ASEAN Coronavirus Cases						
124,621 Total Cases						
68,392 Recovered Cases (54.9%)	3,669 Deaths (2.9%)					
52,560 Active Cases (42.2%)						

Statistics

- <u>2,344 new cases</u> were reported across the **ASEAN+3 region** yesterday.
- Indonesia saw <u>another record of 1,331 newly confirmed cases</u>. Most new cases were reported in East Java Province, followed by Jakarta and South Sulawesi. Total cases in Indonesia have reached 42,762.
- Newly confirmed cases in the Philippines stood at 561, for a total of 27,799 cases.
- New cases in China, Korea and Japan remain in the double digits. China reported 32 new cases, of which 25 were reported in Beijing. Out of Korea's 49 new cases, 26 were reported in Seoul and neighboring Incheon. Japan reported 58 new cases, including 41 in Tokyo.

News

- As of today, Japan is <u>lifting its remaining restrictions on domestic cross-prefecture travel</u>. In addition, up to 1,000 people will be allowed to gather at events. Professional baseball will restart, though without spectators. Japan will also <u>ease restrictions on business travel</u>, focusing on countries with relatively few virus cases. 250 daily travellers from Vietnam and Thailand will likely be allowed from early July, and talks have begun with Australia and New Zealand
- Restaurants, retail stores, and many public facilities will be allowed to reopen in Singapore today under social distancing measures. Cultural venues, large scale events and entertainment venues will remain closed.



COVID Monitor

Overview of Confirmed COVID-19 Cases

Data as of 18/6/2020

			**							H			
Economy	Total	Cases per 1M Population	New	New Cases	New Cases	ΔNew	Δ% New	Total Deaths	New Deaths	Fatality Rate (%)	Total	Recovery	Active Cases
	Cases	Population	Cases	per 1M Pop.	(7-day avg) ¹	Cases	Cases				Recovered	Rate (%) ²	
Global	8,488,977		139,027		4	-36,983	1.7	453,987	5,028	5.3	4,155,099	48.9	3,879,891
ASEAN+3	238,964		2,344		/	457	1.0	9,522	71	4.0	174,450	73.0	54,992
Plus-3	114,343		143		//	2	0.1	5,853	0	5.1	106,058	92.8	2,432
ASEAN	124,621		2,201			455	1.8	3,669	71	2.9	68,392	54.9	52,560
China	83,325	59	32	0.0	Λ	4	0.0	4,634	0	5.6	78,398	94.1	293
Hong Kong, China	1,124	147	4	0.5		-4	0.4	4	0	0.4	1,072	95.4	48
Japan	17,588	140	58	0.5		12	0.3	935	0	5.3	15,753	89.6	900
Korea	12,306	236	49	0.9		-10	0.4	280	0	2.3	10,835	88.0	1,191
Indonesia	42,762	158	1,331	4.9		300	3.2	2,339	63	5.5	16,798	39.3	23,625
Malaysia	8,529	257	14	0.4		4	0.2	121	0	1.4	8,000	93.8	408
Philippines	27,799	253	561	5.1		104	2.1	1,116	8	4.0	7,090	25.5	19,593
Singapore	41,473	7,273	257	45.1		10	0.6	26	0	0.1	32,712	78.9	8,735
Thailand	3,141	46	6	0.1		6	0.2	58	0	1.8	2,997	95.4	86
Brunei Darussalam	141	313	0	0.0		0	0.0	3	0	2.1	138	97.9	0
Cambodia	129	8	1	0.1		1	0.8	0	0	0.0	126	97.7	3
Lao PDR	19	3	0	0.0		0	0.0	0	0	0.0	19	100.0	0
Myanmar	286	5	24	0.4	^	24	9.2	6	0	2.1	187	65.4	93
Vietnam	342	4	7	0.1	~/\~	6	2.1	0	0	0.0	325	95.0	17
Belgium	60,348	5,240	104	9.0		-110	0.2	9,683	8	16.0	16,724	27.7	33,941
France	190,107	2,925	201	3.1		-2	0.1	29,540	28	15.5	70,322	37.0	90,245
Germany	189,817	2,323	1,213	14.6		861	0.6	8,875	24	4.7	173,847	91.6	7,095
Italy	238,159	3,954	331	5.5		3	0.0	34,514	66	14.5	180,544	75.8	23,101
Netherlands	49,319	2,854	115	6.7		-2	0.1	6,078	4	12.3	160,344	73.6	23,101
Spain	245,268	5,233	585	12.5		230	0.2	28,752	0	11.7	150,376	61.3	53,521
Switzerland	31,200	3,608	13	1.5		-20	0.2	1,956	0	6.3	28,900	92.6	344
United Kingdom	301,935	4,489	1,218	18.1	\sim	101	0.0	42,373	135	14.0	28,900	92.0	344
Officed Kingdoffi	301,933	4,403	1,210	16.1		101	0.4	42,373	133	14.0	-		
Brazil	978,142	4,627	22,765	107.7		-9,423	2.4	47,748	1,238	4.9	534,580	54.7	395,814
Canada	101,877	2,694	386	10.2		-18	0.4	8,361	49	8.2	63,782	62.6	29,734
Chile	225,103	11,569	4,475	230.0	ر_	-31,704	2.0	3,841	226	1.7	186,441	82.8	34,821
Mexico	165,455	1,302	5,662	44.6		732	3.5	19,747	667	11.9	122,180	73.8	23,528
Peru	244,388	7,445	3,480	106.0		-272	1.4	7,461	204	3.1	131,190	53.7	105,737
United States	2,184,647	6,599	27,651	83.5		2,147	1.3	118,280	723	5.4	599,115	27.4	1,467,252
Australia	7,409	285	18	0.7		-3	0.2	103	0	1.4	6,878	92.8	429
India	380,532	278	13,586	9.9		705	3.7	12,573	336	3.3	204,711	53.8	163,248
Iran	197,647	2,349	2,596	30.9	~~	-16	1.3	9,272	87	4.7	156,991	79.4	31,384
Russia	560,321	3,822	7,772	53.0		-52	1.4	7,650	182	1.4	313,409	55.9	239,262
Saudi Arabia	145,991	4,199	4,757	136.8		-162	3.4	1,139	48	0.8	93,915	64.3	50,937
Turkey	184,031	2,190	1,304	15.5		-125	0.7	4,882	21	2.7	156,022	84.8	23,127

Source: Haver Analytics, sourced from John Hopkins University; AMRO staff calculations.

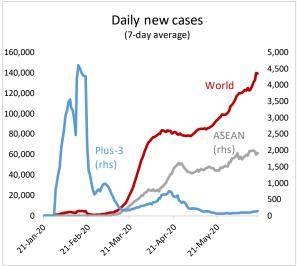
Notes: New cases since previous day. \(\Delta \) refers to percentage change since previous day. Fatality rate measured as deaths per confirmed infections.

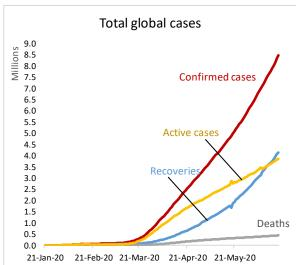
^{1/} Since January 31, 2020.

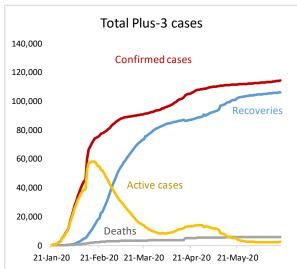
 $[\]ensuremath{\mathrm{2/}}$ Recovery rate is a proxy for the stage of the cycle.

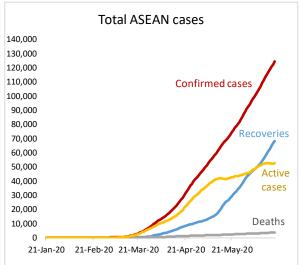


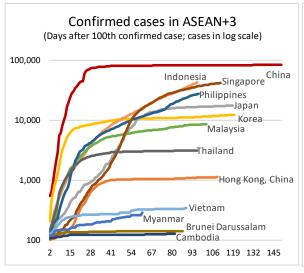
COVID Monitor

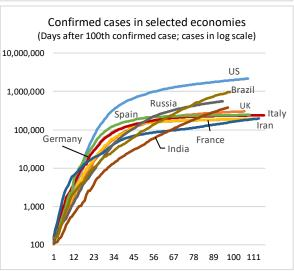












Source: Haver Analytics, sourced from John Hopkins University; AMRO staff calculations.