

COVID Monitor

Tuesday, June 09, 2020

7,118,471
Total Cases

3,293,408
Recovered Cases
(46.3%)

3,418,541
Active Cases
(48.0%)

| ASEAN+3 Coronavirus Cases | | | | | | |
|---------------------------------|---------------------------|--|--|--|--|--|
| 218,17 Total Cas | | | | | | |
| 156,361 Recovered Cases | 8,934 Deaths (4.1%) | | | | | |
| 52,88(Active Cas (24.2%) | o , | | | | | |

| Plus-3 Coronavirus Cases | | | | | | |
|--------------------------|--------|--|--|--|--|--|
| 113,0 | | | | | | |
| 10tal Ca | 3503 | | | | | |
| 105,031 | 5,832 | | | | | |
| Recovered Cases | Deaths | | | | | |
| (92.9%) | (5.2%) | | | | | |
| 2,19 | 9 | | | | | |
| Active C | ases | | | | | |
| (1.9% | 5) | | | | | |
| | | | | | | |

| ASEAN Coronavirus Cases | | | | | | | |
|--------------------------------|-----------------|--|--|--|--|--|--|
| 105,1: Total Ca | | | | | | | |
| 51,330 Recovered Cases | 3,102 Deaths | | | | | | |
| (48.8%) 50,68 Active Ca (48.2% | ises | | | | | | |

Statistics

- Almost <u>1,900 new cases</u> were reported across the **ASEAN+3 region** yesterday.
- Daily confirmed cases remain elevated in **Indonesia** with <u>847 newly confirmed cases</u> yesterday. **The Philippines** confirmed <u>579 cases</u>.
- **Singapore** reported <u>386 newly confirmed cases</u>, continuing its downward trend. All but 2 cases were found among foreign workers residing in dormitories, a group which accounts for around 94 percent of all infections in Singapore.

News

- An official with the WHO has said that <u>transmission of the coronavirus from asymptomatic carriers is very rare</u>. The comment is based on reports of contact tracing from different countries which have followed asymptomatic cases and their contacts and are not finding secondary transmission.
- The journal Nature published the first peer-reviewed paper on the <u>impact of large-scale anti-contagion policies</u>. The study finds that measures such as closing schools, social distancing or travel restrictions may have prevented around 62 million confirmed cases in China, Korea, Italy, Iran, France, and the United States. The authors estimate that these 62 million confirmed cases roughly correspond to 530 million total infections, most of which would have been mild and gone undetected.



COVID Monitor

Overview of Confirmed COVID-19 Cases

Data as of 8/6/2020

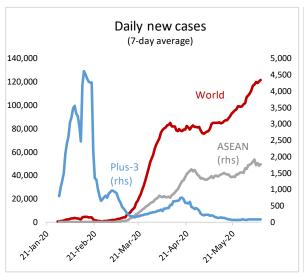
| Economy | Total | Cases per 1M | New | New Cases | New Cases | ΔNew | Δ% New | Total | New | Fatality | Total | Recovery | Active |
|-------------------|-----------|--------------|---------|-------------|--------------------------|---------|--------|---------|--------|----------|---------------------------------------|-----------------------|-----------|
| | Cases | Population | Cases | per 1M Pop. | (7-day avg) ¹ | Cases | Cases | Deaths | Deaths | Rate (%) | Recovered | Rate (%) ² | Cases |
| Global | 7,118,471 | | 108,124 | | | -11,010 | 1.5 | 406,522 | 3,781 | 5.7 | 3,293,408 | 46.3 | 3,418,541 |
| ASEAN+3 | 218,175 | | 1,892 | | M | 168 | 0.9 | 8,934 | 44 | 4.1 | 156,361 | 71.7 | 52,880 |
| Plus-3 | 113,062 | | 63 | | Λ | -19 | 0.1 | 5,832 | 4 | 5.2 | 105,031 | 92.9 | 2,199 |
| ASEAN | 105,113 | | 1,829 | | | 187 | 1.8 | 3,102 | 40 | 3.0 | 51,330 | 48.8 | 50,681 |
| | | | | | | | | | | | | | |
| China | 83,043 | 59 | 3 | 0.0 | Λ | -1 | 0.0 | 4,634 | 0 | 5.6 | 78,350 | 94.3 | 59 |
| Hong Kong, China | 1,107 | 145 | 1 | 0.1 | | 0 | 0.1 | 4 | 0 | 0.4 | 1,049 | 94.8 | 54 |
| Japan | 17,060 | 136 | 21 | 0.2 | | -18 | 0.1 | 920 | 3 | 5.4 | 15,043 | 88.2 | 1,097 |
| Korea | 11,852 | 228 | 38 | 0.7 | | 0 | 0.3 | 274 | 1 | 2.3 | 10,589 | 89.3 | 989 |
| | | | | | • | | | | | | | | |
| Indonesia | 32,033 | 119 | 847 | 3.1 | | 175 | 2.7 | 1,883 | 32 | 5.9 | 10,904 | 34.0 | 19,246 |
| Malaysia | 8,329 | 251 | 7 | 0.2 | | -12 | 0.1 | 117 | 0 | 1.4 | 6,694 | 80.4 | 1,518 |
| Philippines | 22,474 | 204 | 579 | 5.3 | | 24 | 2.6 | 1,011 | 8 | 4.5 | 4,637 | 20.6 | 16,826 |
| Singapore | 38,296 | 6,716 | 386 | 67.7 | | 3 | 1.0 | 25 | 0 | 0.1 | 25,368 | 66.2 | 12,903 |
| Thailand | 3,119 | 46 | 7 | 0.1 | | -1 | 0.2 | 58 | 0 | 1.9 | 2,973 | 95.3 | 88 |
| Brunei Darussalam | 141 | 313 | 0 | 0.0 | Α. | 0 | 0.0 | 2 | 0 | 1.4 | 138 | 97.9 | 1 |
| Cambodia | 126 | 8 | 0 | 0.0 | , | -1 | 0.0 | 0 | 0 | 0.0 | 123 | 97.6 | 3 |
| Lao PDR | 19 | 3 | 0 | 0.0 | M | 0 | 0.0 | 0 | 0 | 0.0 | 18 | 94.7 | 1 |
| Myanmar | 244 | 5 | 2 | 0.0 | 2/200 | 0 | 0.8 | 6 | 0 | 2.5 | 159 | 65.2 | 79 |
| Vietnam | 332 | 3 | 1 | 0.0 | ~~~ | -1 | 0.8 | 0 | 0 | 0.0 | 316 | 95.2 | 16 |
| Victialii | 332 | J | | 0.0 | ~~ ~~ | -1 | 0.5 | 0 | 0 | 0.0 | 310 | 33.2 | 10 |
| Belgium | 59,348 | 5,153 | 122 | 10.6 | | -195 | 0.2 | 9,606 | 11 | 16.2 | 16,315 | 27.5 | 33,427 |
| France | 188,836 | 2,905 | 98 | 1.5 | | -74 | 0.1 | 29,153 | 53 | 15.4 | 68,319 | 36.2 | 89,986 |
| Germany | 186,109 | 2,243 | 359 | 4.3 | | 59 | 0.2 | 8,695 | 10 | 4.7 | 169,556 | 91.1 | 7,858 |
| Italy | 235,278 | 3,906 | 280 | 4.6 | | 83 | 0.1 | 33,964 | 65 | 14.4 | 166,584 | 70.8 | 34,730 |
| Netherlands | 47,739 | 2,763 | 165 | 9.5 | | -74 | 0.3 | 6,016 | 3 | 12.6 | , , , , , , , , , , , , , , , , , , , | - | · - |
| Spain | 241,717 | 5,158 | 167 | 3.6 | | -73 | 0.1 | 28,752 | 0 | 11.9 | 150,376 | 62.2 | 53,521 |
| Switzerland | 30,972 | 3,582 | 7 | 0.8 | | -2 | 0.0 | 1,923 | 2 | 6.2 | 28,700 | 92.7 | 349 |
| United Kingdom | 287,399 | 4,273 | 1,205 | 17.9 | | -121 | 0.4 | 40,597 | 55 | 14.1 | - | - | - |
| | | | | | | | | | | | | | |
| Brazil | 707,412 | 3,347 | 15,654 | 74.1 | | -3,258 | 2.3 | 37,134 | 679 | 5.2 | 378,257 | 53.5 | 292,021 |
| Canada | 97,779 | 2,586 | 601 | 15.9 | | -102 | 0.6 | 7,910 | 33 | 8.1 | 55,343 | 56.6 | 34,526 |
| Chile | 138,846 | 7,136 | 4,696 | 241.3 | | -1,709 | 3.5 | 2,264 | 627 | 1.6 | 112,248 | 80.8 | 24,334 |
| Mexico | 120,102 | 945 | 2,999 | 23.6 | | -485 | 2.6 | 14,053 | 354 | 11.7 | 87,633 | 73.0 | 18,416 |
| Peru | 199,696 | 6,084 | 3,181 | 96.9 | ^ | -1,576 | 1.6 | 5,571 | 106 | 2.8 | 89,556 | 44.8 | 104,569 |
| United States | 1,955,573 | 5,907 | 18,472 | 55.8 | | -3,759 | 1.0 | 110,835 | 493 | 5.7 | 518,522 | 26.5 | 1,326,216 |
| | | | | | | | | | | | | | |
| Australia | 7,267 | 280 | 2 | 0.1 | | -4 | 0.0 | 103 | 0 | 1.4 | 6,720 | 92.5 | 445 |
| India | 265,928 | 194 | 8,442 | 6.2 | | -2,422 | 3.3 | 7,473 | 266 | 2.8 | 129,095 | 48.5 | 129,360 |
| Iran | 173,832 | 2,066 | 2,043 | 24.3 | | -321 | 1.2 | 8,351 | 70 | 4.8 | 136,360 | 78.4 | 29,121 |
| Russia | 476,043 | 3,247 | 8,970 | 61.2 | | -1 | 1.9 | 5,963 | 112 | 1.3 | 230,226 | 48.4 | 239,854 |
| Saudi Arabia | 105,283 | 3,029 | 3,369 | 96.9 | | 324 | 3.3 | 746 | 34 | 0.7 | 74,524 | 70.8 | 30,013 |
| Turkey | 171,121 | 2,036 | 989 | 11.8 | | 75 | 0.6 | 4,711 | 19 | 2.8 | 141,380 | 82.6 | 25,030 |

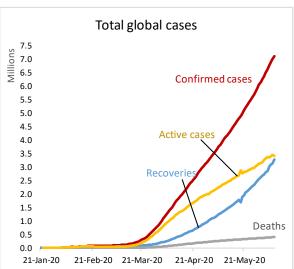
 $Source: Haver\ Analytics,\ sourced\ from\ John\ Hopkins\ University;\ AMRO\ staff\ calculations.$

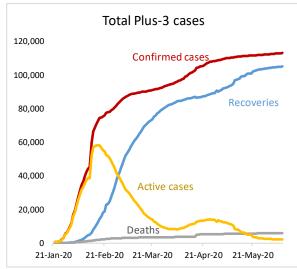
Notes: New cases since previous day. $\Delta\%$ refers to percentage change since previous day. Fatality rate measured as deaths per confirmed infections. 1/ Since January 31, 2020. 2/ Recovery rate is a proxy for the stage of the cycle.

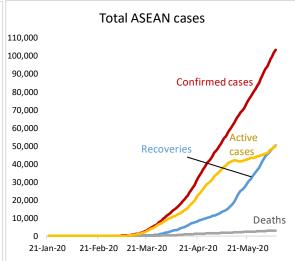


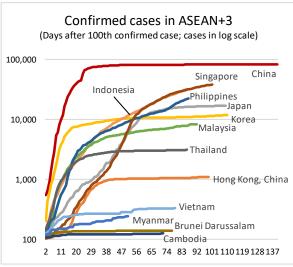
COVID Monitor

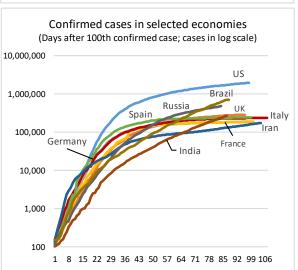












Source: Haver Analytics, sourced from John Hopkins University; AMRO staff calculations.