

### **COVID Monitor**

Monday, June 15, 2020

Global Coronavirus Cases					
7,900,924 Total Cases					
3,769,712 Recovered Cases (47.7%)	433,066 Deaths (5.5%)				
3,698,14 Active Cas (46.8%)					

ASEAN+3 Coronavirus Cases						
231,						
Total Cases						
166,860	9,277					
Recovered Cases	Deaths					
(72.2%)	(4.0%)					
54,9	925					
Active	Cases					
(23.8	3%)					

Plus-3 Coronavirus Cases					
113,78 Total Cas					
105,681	5,842				
Recovered Cases	Deaths				
(92.9%)	(5.1%)				
2,257	•				
Active Cas	ses				
(2.0%)					

ASEAN Coronavirus Cases						
117,282 Total Cases						
61,179 Recovered Cases (52.2%)	3,435 Deaths (2.9%)					
52,668 Active Case (44.9%)						

#### **Statistics**

- **Worldwide** confirmed cases <u>surpassed 7.9 million</u>, with more than <u>433,000 confirmed</u> <u>deaths</u>. More people have recovered worldwide than active cases currently remain.
- <u>Almost 2,000 new cases</u> were reported across the **ASEAN+3 region** yesterday. Total confirmed cases in the region has surpassed 230,000, with 9,277 deaths.
- **China** reported <u>106 new cases over the weekend</u>, of which 72 were confirmed in Beijing. Saturday's daily increase of 57 was the largest spike since mid-April.
- **Brazil** has confirmed 43,332 deaths so far, overtaking the United Kingdom as the country with the <u>second highest death toll</u> behind the United States.

### News

- In China, fears over a second wave of infections rose over the weekend as <u>Beijing closed a</u>
  <u>major wholesale food market at the center of the new outbreak</u> and locked down nearby
  housing districts. Mass testing is ongoing.
- As of today, **Thailand** will move to its <u>fourth phase of easing its lockdown measures</u>, including the lifting of its curfew.



# **COVID Monitor**

### Overview of Confirmed COVID-19 Cases

Data as of 14/6/2020

	Total	Cases per 1M	New	New Cases	New Cases	ΔNew	Δ% New	Total	New	Fatality	Total	Recovery	Active
Economy	Cases	Population	Cases	per 1M Pop.		Cases	Cases	Deaths	Deaths	Rate (%)	Recovered	Rate (%) <sup>2</sup>	Cases
Global	7,900,924		133,972			-178	1.7	433,066	3,330	5.5	3,769,712	47.7	3,698,146
ASEAN+3	231,062		1,972		M	-180	0.9	9,277	58	4.0	166,860	72.2	54,925
Plus-3	113,780		161		M	26	0.1	5,842	0	5.1	105,681	92.9	2,257
ASEAN	117,282		1,811			-206	1.6	3,435	58	2.9	61,179	52.2	52,668
					ah.								
China	83,181	59	49	0.0	^	-8	0.1	4,634	0	5.6	78,370	94.2	177
Hong Kong, China	1,109	145	0	0.0		-1	0.0	4	0	0.4	1,067	96.2	38
Japan	17,369	138	76	0.6		33	0.4	927	0	5.3	15,514	89.3	928
Korea	12,121	233	36	0.7		2	0.3	277	0	2.3	10,730	88.5	1,114
Indonesia	38,277	142	857	3.2	مد	-157	2.3	2,134	43	5.6	14,531	38.0	21,612
1	8,453	254	8	0.2		-157	0.1	121	43 1	1.4	7,346	86.9	986
Malaysia Philippines	25,930	236	538	4.9		-55 -67	2.1	1,088	14	4.2	5,954	23.0	18,888
Singapore	40,604	7,121	407	71.4		60	1.0	26	0	0.1	29,589	72.9	10,989
	3,135	7,121	407	0.0		-4	0.0	58	0	1.9	29,389	95.3	90
Thailand	3,133	40	1	0.0		-4	0.0	30	U	1.9	2,967	95.5	90
Brunei Darussalam	141	313	0	0.0	٨	0	0.0	2	0	1.4	138	97.9	1
Cambodia	128	8	0	0.0	_,	-2	0.0	0	0	0.0	125	97.7	3
Lao PDR	19	3	0	0.0	- M	0	0.0	0	0	0.0	19	100.0	0
Myanmar	261	5	0	0.0		0	0.0	6	0	2.3	167	64.0	88
Vietnam	334	3	0	0.0	~ ~~	-1	0.0	0	0	0.0	323	96.7	11
viction:	551			0.0	~ ~~		0.0			0.0	525	30.7	
Belgium	60,029	5,212	111	9.6		-102	0.2	9,655	5	16.1	16,589	27.6	33,785
France	189,602	2,917	291	4.5		-36	0.2	29,346	7	15.5	69,820	36.8	90,436
Germany	187,518	2,260	251	3.0		210	0.1	8,801	8	4.7	172,089	91.8	6,628
Italy	236,989	3,935	338	5.6		-8	0.1	34,345	44	14.5	176,370	74.4	26,274
Netherlands	48,783	2,823	143	8.3		-36	0.3	6,059	2	12.4	-	-	-
Spain	243,928	5,205	323	6.9	^~_	-73	0.1	28,752	0	11.8	150,376	61.6	53,521
Switzerland	31,117	3,599	23	2.7		-8	0.1	1,938	0	6.2	28,800	92.6	379
United Kingdom	297,342	4,421	1,514	22.5	~_	88	0.5	41,783	36	14.1	-	-	-
Brazil	867,624	4,105	17,110	80.9		-4,594	2.0	43,332	612	5.0	469,141	54.1	355,151
Canada	100,404	2,655	361	9.5		-87	0.4	8,218	35	8.2	60,668	60.4	31,518
Chile	174,293	8,957	6,938	356.6		429	4.1	3,323	222	1.9	143,704	82.4	27,266
Mexico	146,837	1,155	4,147	32.6		653	2.9	17,141	269	11.7	107,298	73.1	22,398
Peru	229,736	6,999	8,987	273.8		3,026	4.1	6,688	380	2.9	115,579	50.3	107,469
United States	2,087,962	6,307	19,411	58.6		-5,975	0.9	115,572	295	5.5	561,816	26.9	1,410,574
Australia	7,335	282	15	0.6		-11	0.2	103	0	1.4	6,851	93.4	382
India	320,922	234	11,929	8.7		471	3.9	9,195	311	2.9	162,379	50.6	149,348
Iran	187,427	2,227	2,472	29.4		42	1.3	8,837	107	4.7	148,674	79.3	29,916
Russia	528,267	3,603	8,809	60.1		112	1.7	6,938	119	1.3	279,536	52.9	241,793
Saudi Arabia	127,541	3,669	4,233	121.8		867	3.4	972	40	0.8	84,720	66.4	41,849
Turkey	178,239	2,121	1,562	18.6		103	0.9	4,807	15	2.7	151,417	85.0	22,015

 $Source: Haver\ Analytics,\ sourced\ from\ John\ Hopkins\ University;\ AMRO\ staff\ calculations.$ 

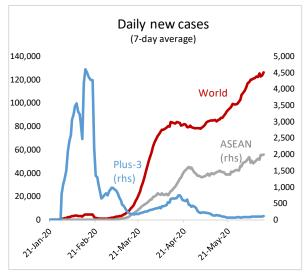
Notes: New cases since previous day. \( \Delta \% \) refers to percentage change since previous day. Fatality rate measured as deaths per confirmed infections.

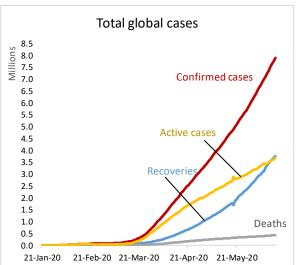
<sup>1/</sup> Since January 31, 2020.

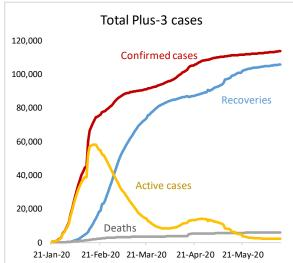
 $<sup>\</sup>ensuremath{\mathrm{2/}}$  Recovery rate is a proxy for the stage of the cycle.

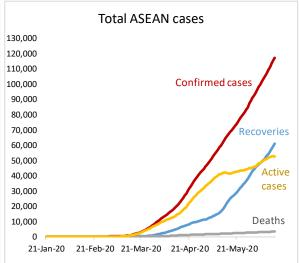


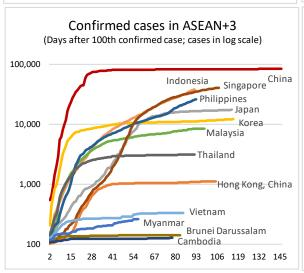
## **COVID Monitor**

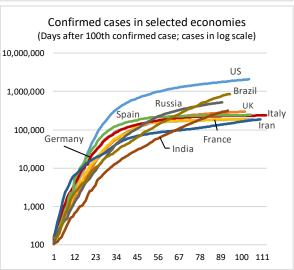












Source: Haver Analytics, sourced from John Hopkins University; AMRO staff calculations.