

COVID Monitor

Thursday, June 11, 2020

Global Coronavirus Cases						
7,360,239 Total Cases						
3,454,807 Recovered Cases	416,201					
(46.9%)	Deaths (5.7%)					
3,489,2 Active Ca (47.4%)	231 ses					

ASEAN+3 Coronavirus Cases					
222,599 Total Cases					
159,600	9,031				
Recovered Cases	Deaths				
(71.7%)	(4.1%)				
53,9	968				
Active	Cases				
(24.2	2%)				

Plus-3 Coronavirus Cases					
5,836					
Deaths					
(5.2%)					

ASEAN Coronavirus Cases								
ASLAN COlonavilus Cases								
109,3	42							
Total Ca	ses							
54,318	3,195							
Recovered Cases	Deaths							
(49.7%)	(2.9%)							
51,82	29							
Active Ca								
(47.4%	5)							

Statistics

- <u>2,530 new cases</u> were reported across the **ASEAN+3 region** yesterday.
- Indonesia reported another daily high with 1,240 newly confirmed cases. 36 new deaths were reported, for a total of 34,316 cases and 1,959 deaths.
- The Philippines confirmed <u>740 new cases</u>, one of its highest daily increases. Total numbers stand at 23,732 confirmed cases and 1,027 confirmed deaths.
- Malaysia reported 2 new cases, the third consecutive day it has recorded single-digit daily increases, after some recent spikes related to cases in immigration detention facilities.

News

- The <u>WHO</u> clarified its statement on rare asymptomatic transmission and put it in the full context. A small number of studies found limited transmission among truly asymptomatic cases. However, there is a <u>key difference between truly asymptomatic cases</u> (i.e., those that never develop any symptoms) and <u>pre-symptomatic cases</u> (i.e., those that have not yet developed symptoms, but will in the future). The difference in transmission among these cases remains unclear at this time.
- In the United States, similar to global trends, some of the most heavily affected areas early
 in the US outbreak (such as New York and New Jersey) see decreases in new cases, while
 several other states previously not strongly affected show an increase. In addition,
 hospitalizations in these states have also increased, suggesting that the increase is not
 entirely a result of more testing.
- After almost four months, the European Union is planning a gradual and partial easing of its
 travel ban on travellers from third-countries starting July 1. The EU was one of the most
 heavily affected regions at an earlier stage of the pandemic, but most countries have seen a
 continuous drop in infections.



COVID Monitor

Overview of Confirmed COVID-19 Cases

Data as of 10/6/2020

	Total	Cases per 1M	New	New Cases	New Cases	ΔNew	Δ% New	Total	New	Fatality	Total	Recovery	Active
Economy	Cases	Population	Cases	per 1M Pop.		Cases	Cases	Deaths	Deaths	Rate (%)	Recovered	Rate (%) ²	Cases
Global	7,360,239		124,185			7,133	1.7	416,201	4,924	5.7	3,454,807	46.9	3,489,231
ASEAN+3	222,599		2,530		M	636	1.1	9,031	49	4.1	159,600	71.7	53,968
Plus-3	113,257		91		M	-13	0.1	5,836	2	5.2	105,282	93.0	2,139
ASEAN	109,342		2,439			649	2.3	3,195	47	2.9	54,318	49.7	51,829
China	83,057	59	11	0.0	Λ	8	0.0	4,634	0	5.6	78,360	94.3	63
Hong Kong, China	1,107	145	0	0.0		0	0.0	4	0	0.4	1,051	94.9	52
Japan	17,146	136	35	0.3		-16	0.2	922	2	5.4	15,217	88.7	1,007
Korea	11,947	230	45	0.9		-5	0.4	276	0	2.3	10,654	89.2	1,017
Indonesia	34,316	127	1,240	4.6		197	3.7	1,959	36	5.7	12,129	35.3	20,228
Malaysia	8,338	251	2	0.1		-5	0.0	118	1	1.4	7,014	84.1	1,206
Philippines	23,732	216	740	6.7		222	3.2	1,027	10	4.3	4,895	20.6	17,810
Singapore	38,965	6,834	451	79.1		233	1.2	25	0	0.1	26,532	68.1	12,408
Thailand	3,125	46	4	0.1		2	0.1	58	0	1.9	2,981	95.4	86
2	444	313		2.2	Λ.		0.0	2	•		120	07.0	
Brunei Darussalam	141		0	0.0		0			0	1.4	138	97.9	1
Cambodia	126	8	0	0.0		-	0.0	0	0	0.0	125	99.2	1
Lao PDR	19	3	0	0.0		0	0.0	0	0	0.0	19	100.0	0
Myanmar	248	5	2	0.0	\^\	0	0.8	6	0	2.4	165	66.5	77
Vietnam	332	3	0	0.0	~~ \~	0	0.0	0	0	0.0	320	96.4	12
Belgium	59,569	5,172	132	11.5		256	0.2	9,629	10	16.2	16,392	27.5	33,548
France	188,836	2,905	397	6.1		20	0.2	29,260	23	15.5	69,032	36.6	89,704
Germany	186,522	2,248	16	0.2		-381	0.0	8,752	16	4.7	170,630	91.5	7,140
Italy	235,763	3,914	202	3.4		-81	0.0	34,114	71	14.5	169,939	72.1	31,710
Netherlands	48,087	2,783	184	10.6		20	0.4	6,042	11	12.6	105,555	72.1	31,710
Spain	242,280	5,170	314	6.7		65	0.4	28,752	0	11.9	150,376	62.1	53,521
Switzerland	31,011	3,586	23	2.7		7	0.1	1,936	2	6.2	28,700	92.5	375
United Kingdom	290,143	4,314	1,003	14.9	\sim	-738	0.1	41,128	245	14.2	20,700	52.5	3/3
omica kingaom	250,145	4,514	1,003	14.5		730	0.5	41,120	243	14.2			
Brazil	772,416	3,654	32,913	155.7		822	4.5	39,680	1,274	5.1	413,916	53.6	318,820
Canada	98,720	2,611	479	12.7		17	0.5	8,038	68	8.1	57,215	58.0	33,467
Chile	148,456	7,630	5,697	292.8	` ار	1,784	4.0	2,475	192	1.7	121,780	82.0	24,201
Mexico	129,184	1,016	4,883	38.4		684	3.9	15,357	708	11.9	93,930	72.7	19,897
Peru	208,823	6,362	5,087	155.0		1,047	2.5	5,903	332	2.8	98,031	46.9	104,889
United States	1,994,853	6,026	21,623	65.3		9,821	1.1	112,768	779	5.7	533,504	26.7	1,348,581
Officed States	1,554,655	0,020	21,023	03.3	_	3,021	1.1	112,700	773	3.7	333,304	20.7	1,540,501
Australia	7,285	280	11	0.4	\wedge	4	0.2	103	0	1.4	6,759	92.8	424
India	276,583	202	437	0.3		-9,781	0.2	7,750	-5	2.8	135,206	48.9	133,632
Iran	177,938	2,115	2,011	23.9		-84	1.1	8,506	81	4.8	140,590	79.0	28,842
Russia	493,023	3,363	8,393	57.2		-194	1.7	6,350	216	1.3	252,295	51.2	234,378
Saudi Arabia	112,288	3,230	3,717	106.9		429	3.4	819	36	0.7	77,954	69.4	33,515
	173,036	2,059	922	11.0		-71	0.5	4,746	17	2.7	146,839	84.9	21,451

Source: Haver Analytics, sourced from John Hopkins University; AMRO staff calculations.

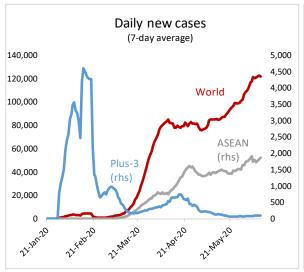
Notes: New cases since previous day. A% refers to percentage change since previous day. Fatality rate measured as deaths per confirmed infections.

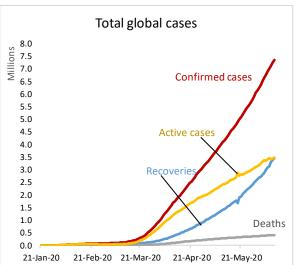
^{1/} Since January 31, 2020.

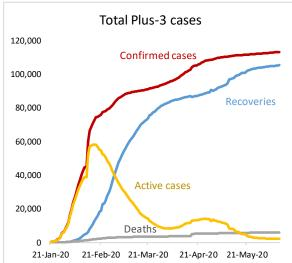
^{2/} Recovery rate is a proxy for the stage of the cycle.

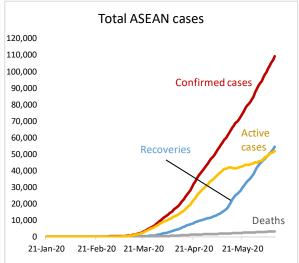


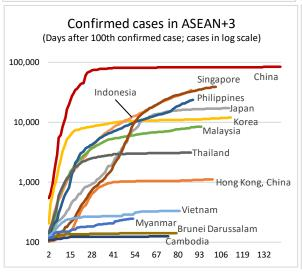
COVID Monitor

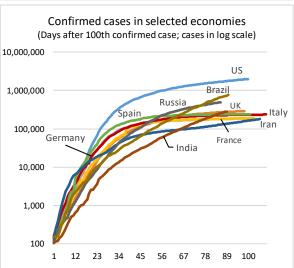












 $Source: Haver\ Analytics, sourced\ from\ John\ Hopkins\ University; AMRO\ staff\ calculations.$