

### **COVID Monitor**

Friday, June 12, 2020

7,514,481
Total Cases

3,540,696
Recovered Cases
(47.1%)

3,552,327
Active Cases
(47.3%)

ASEAN+3 Coronavirus Cases					
224,590 Total Cases					
161,228 Recovered Cases (71.8%)	9,082 Deaths (4.0%)				
<b>54,280</b> Active Cases (24.2%)					

Plus-3 Coronavirus Cases						
113,3 Total C						
105,321 Recovered Cases	5,837 Deaths (5.1%)					
2,20 Active 0	)3 Cases					

ASEAN Coronavirus Cases					
111,229 Total Case					
55,907 Recovered Cases	3,245 Deaths				
<sup>(50.3%)</sup> <b>52,077</b>	(2.9%)				
Active Case (46.8%)	es				

### **Statistics**

- Worldwide confirmed cases <u>surpassed 7.5 million</u>, with more than <u>421,000 confirmed deaths</u>.
- In Lao PDR, no active cases remain as the <u>last patient has been discharged</u> from the hospital.
   Lao PDR had a total of 19 confirmed cases and no recorded deaths. No new cases have been recorded since mid-April.
- **Thailand** did <u>not report any new cases</u> yesterday, the first time in almost three weeks. It has gone more than two weeks without local transmission.
- Korea confirmed 56 new cases yesterday, pushing the total number of cases to more than 12,000. Daily new cases have remained in the double-digits since early May when new cases had slowed to single-digits.
- In the United States, more than 2 million cases have now been confirmed. Brazil has confirmed more than 800,000 cases; Russia more than 500,000. India is now the world's fourth most affected country with almost 300,000 confirmed cases.

#### News

- In **China**, the <u>first locally transmitted case in Beijing since mid-April</u> has been reported. The patient's family members were isolated and his residential compound closed. It remains unclear how the man became infected as he said he had not left Beijing in the last two weeks and had not been in touch with anyone from outside the city.
- In Japan, Tokyo has lifted its virus alert and is set to move into the next and final phase of its reopening plan.
- **Vietnam** is <u>preparing to resume international flights</u> to safe destinations which could include China, Korea, Japan and Lao PDR, with the first flights expected in early July.



# **COVID Monitor**

### Overview of Confirmed COVID-19 Cases

Data as of 11/6/2020

Economy	Total	Cases per 1M	New	New Cases	New Cases	ΔNew	Δ% New	Total	New	Fatality	Total	Recovery	Active
	Cases	Population	Cases	per 1M Pop.	(7-day avg) <sup>1</sup>	Cases	Cases	Deaths	Deaths	Rate (%)	Recovered	Rate (%) <sup>2</sup>	Cases
Global	7,514,481		154,242			36,316	2.1	421,458	5,257	5.6	3,540,696	47.1	3,552,327
ASEAN+3	224,590		1,991		M	-539	0.9	9,082	51	4.0	161,228	71.8	54,280
Plus-3	113,361		104		M	13	0.1	5,837	1	5.1	105,321	92.9	2,203
ASEAN	111,229		1,887			-552	1.7	3,245	50	2.9	55,907	50.3	52,077
			_		M								
China	83,064	59	7	0.0	^	-4	0.0	4,634	0	5.6	78,364	94.3	66
Hong Kong, China	1,107	145	0	0.0		0	0.0	4	0	0.4	1,055	95.3	48
Japan	17,187	137	41	0.3		6	0.2	922	0	5.4	15,233	88.6	1,032
Korea	12,003	231	56	1.1	_/	11	0.5	277	1	2.3	10,669	88.9	1,057
	25.205	424	070	2.6	~	264	2.0	2.000	- 44		42.525	25.0	20.650
Indonesia	35,295	131	979	3.6		-261	2.9	2,000	41	5.7	12,636	35.8	20,659
Malaysia	8,369	252	31	0.9		29	0.4	118	0	1.4	7,065	84.4	1,186
Philippines	24,175	220	443	4.0		-297	1.9	1,036	9	4.3	5,165	21.4	17,974
Singapore	39,387	6,908	422	74.0		-29	1.1	25	0	0.1	27,286	69.3	12,076
Thailand	3,125	46	0	0.0		-4	0.0	58	0	1.9	2,987	95.6	80
Brunei Darussalam	141	313	0	0.0	٨	0	0.0	2	0	1.4	138	97.9	1
	126	8	0	0.0		0	0.0	0	0	0.0	125	97.9	
Cambodia			0	0.0	100	0	0.0	0					1 0
Lao PDR	19	3							0	0.0	19	100.0	
Myanmar	260	5 3	12	0.2	~~~	10	4.8	6	0	2.3	165	63.5	89
Vietnam	332	3	0	0.0	~~ \~~	0	0.0	0	0	0.0	321	96.7	11
Belgium	59,711	5,185	142	12.3		-39	0.2	9,636	7	16.1	16,453	27.6	33,622
	188,836	2,905	358	5.5		-20	0.2	29,287	27	15.5	69,344	36.7	89,723
France	186,691	2,250	169	2.0	~~~	153	0.2	8,772	20	4.7	170,961	91.6	6,958
Germany			379			177	0.1			14.5			30,637
Italy	236,142	3,920		6.3 9.5	$\sim$	-20	_	34,167	53		171,338	72.6	30,637
Netherlands	48,251	2,792	164				0.3	6,044	2	12.5	450.276		-
Spain	242,707	5,179	427	9.1		113	0.2	28,752	0	11.8	150,376	62.0	53,521
Switzerland	31,044	3,590	33	3.8	$\sim$	10	0.1	1,937	1	6.2	28,800	92.8	307
United Kingdom	292,860	4,354	2,717	40.4		1,714	0.9	41,364	236	14.1	-	-	-
Brazil	802,828	3,798	30,412	143.9	_	-2,501	3.9	40,919	1,239	5.1	429,965	53.6	331,944
Canada	99,159	2,622	439	11.6	700	-40	0.4	8,071	33	8.1	58,131	58.6	32,957
Chile	154,092	7,919	5,636	289.6		-61	3.8	2,648	173	1.7	126,444	82.1	25,000
Mexico	133,974	1,054	4,790	37.7		-93	3.7	15,944	587	11.9	97,198	72.5	20,832
Peru	214,788	6,544	5,965	181.7		-93 878	2.9	6,088	185	2.8	102,429	47.7	106,271
			,	69.0		1,234			895	5.6		26.8	,
United States	2,017,710	6,095	22,857	69.0		1,234	1.1	113,663	895	5.0	540,292	25.8	1,363,755
Australia	7,289	281	4	0.2		-7	0.1	103	0	1.4	6,782	93.0	405
India	297,535	217	20,952	15.3		20,515	7.6	8,498	753	2.9	147,195	49.5	141,842
Iran	180,156	2,141	20,932	26.4		20,313	1.2	8,584	733	4.8	147,193	79.2	28,909
Russia	501,800	3,422	2,218 8,777	59.9	~ ~	384	1.2	6,522	78 172	1.3	260,649	51.9	234,629
Saudi Arabia		3,337	3,733	107.4		16	3.3	857	38	0.7	80,019	69.0	35,145
	116,021	2,071	3,733 987			65	0.6	4,763	38 17	2.7	147,860	85.0	
Turkey	174,023	2,071	98/	11.7		65	0.6	4,763	1/	2./	147,860	85.0	21,400

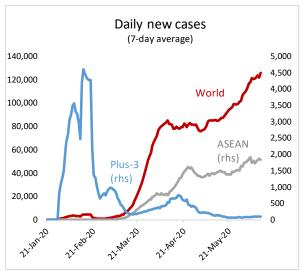
Source: Haver Analytics, sourced from John Hopkins University; AMRO staff calculations.

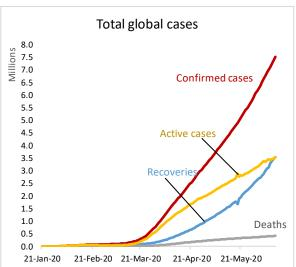
Notes: New cases since previous day.  $\Delta\%$  refers to percentage change since previous day. Fatality rate measured as deaths per confirmed infections.

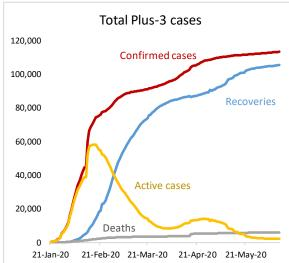
<sup>1/</sup> Since January 31, 2020.
2/ Recovery rate is a proxy for the stage of the cycle.

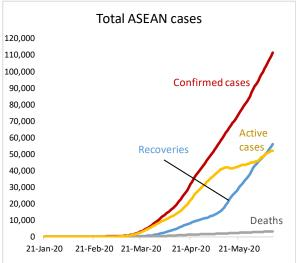


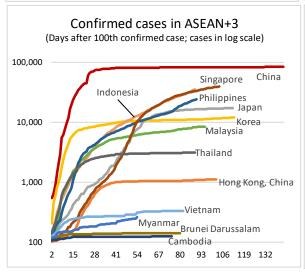
## **COVID Monitor**

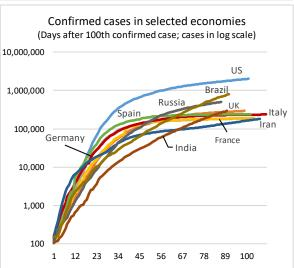












 $Source: Haver\ Analytics, sourced\ from\ John\ Hopkins\ University; AMRO\ staff\ calculations.$