

COVID Monitor

Monday, July 13, 2020

Global Coronavirus Cases

12,910,357
Total Cases

7,116,957
Recovered Cases
(55.1%)

5,224,272
Active Cases
(40.5%)

ASEAN+3 Coronavirus Cases

311,264
Total Cases

216,388
Recovered Cases
(69.5%)

83,608
Active Cases
(26.9%)

Plus-3 Coronavirus Cases

120,391
Total Cases

109,911 5,913
Recovered Cases Deaths
(91.3%) (4.9%)

4,567
Active Cases
(3.8%)

ASEAN Coronavirus Cases

190,873
Total Cases

106,477
Recovered Cases
(55.8%)
79,041
Active Cases
(41.4%)

Statistics

- **Worldwide** confirmed cases <u>are close to approaching 13 million as of yesterday</u>, with almost 570,000 confirmed deaths.
- The United States continues to be the most affected with nearly 3.3 million cases as of
 yesterday, including 58,715 new infections. The state of Florida continues to drive the
 national tally, recording the highest single-day increase of 15,300 new cases yesterday.
- In the **ASEAN+3**, more than 4,000 new cases have been recorded yesterday, marking the third-straight day of increasing new infections in the region.
- **Japan** reported 411 new cases yesterday, of which around 206 infections are from Tokyo. This is the fourth day that <u>Tokyo has reported more than 200 daily new infections</u>. The prefectures of Osaka and Chiba also saw an uptick in cases during the weekend.
- Indonesia has <u>surpassed the 75-thousand mark for confirmed cases over the weekend</u>, after it reported 1,681 new cases yesterday. With 71 additional fatalities, the death toll is now at 3,606.

News

- The Disney World parks in Florida, United States reopened last Saturday, after nearly four months of closure due to COVID-19. New safety protocols being implemented include reduced daily admissions, online-only ticket purchases, temperature checks, and mandatory wearing of masks for staff and visitors.
- The US military has locked down two Marine bases in Okinawa, Japan on Saturday after more than 60 marines were reported to have been infected by COVID-19 between July 7 and 11. Marine personnel have been ordered to stay on base since yesterday to prevent the spread of the virus in the prefecture.
- Researchers from **Thailand**'s Chulalongkorn University are planning to start <u>human trials of a potential COVID-19 vaccine by November this year</u>. The process will reportedly involve the manufacture of 10,000 doses, which will be administered to 5,000 individuals.



COVID Monitor

Overview of Confirmed COVID-19 Cases

Data as of 12/7/2020

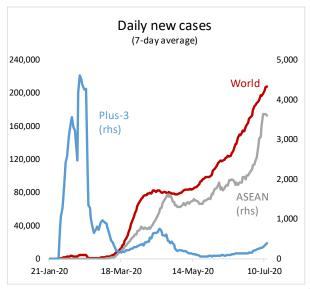
F	Total	Cases per 1M	New	New Cases	New Cases	ΔNew	Δ% New	Total	New	Fatality	Total	Recovery	Active
Economy	Cases	Population	Cases	per 1M Pop.	(7-day avg) ¹	Cases	Cases	Deaths	Deaths	Rate (%)	Recovered	Rate (%) ²	Cases
Global	12,910,357		192,449			-26,993	1.5	569,128	3,990	4.4	7,116,957	55.1	5,224,272
ASEAN+3	311,264		4,433		1	735	1.4	11,268	234	3.6	216,388	69.5	83,608
Plus-3	120,391		519			10	0.4	5,913	1	4.9	109,911	91.3	4,567
ASEAN	190,873		3,914			725	2.1	5,355	233	2.8	106,477	55.8	79,041
China	83,602	60	8	0.0		-5	0.0	4,634	0	5.5	78,648	94.1	320
Hong Kong, China	1,469	192	38	5.0		-28	2.7	7	0	0.5	1,214	82.6	248
Japan	21,841	174	411	3.3		25	1.9	983	1	4.5	17,845	81.7	3,013
Korea	13,479	259	62	1.2		18	0.5	289	0	2.1	12,204	90.5	986
	75.500	201	4 504				2.2	2.505			25.522	47.4	25.455
Indonesia	75,699	281	1,681	6.2		10	2.3	3,606	71	4.8	35,638	47.1	36,455
Malaysia	8,718	262	14	0.4		6	0.2	122	0	1.4	8,519	97.7	77
Philippines	56,259	511	2,037	18.5		729	3.8	1,534	162	2.7	16,046	28.5	38,679
Singapore	45,961	8,061	178	31.2		9	0.4	26	0	0.1	42,285	92.0	3,650
Thailand	3,217	47	1	0.0		-13	0.0	58	0	1.8	3,088	96.0	71
Brunei Darussalam	141	313	0	0.0		0	0.0	3	0	2.1	138	97.9	0
Cambodia	156	9	0	0.0		-15	0.0	0	0	0.0	133	85.3	23
Lao PDR	19	3	0	0.0	M.	-13	0.0	0	0	0.0	19	100.0	0
Myanmar	331	6	1	0.0	. Assess	-3	0.3	6	0	1.8	261	78.9	64
Vietnam	372	4	2	0.0		2	0.5	0	0	0.0	350	94.1	22
Belgium	62,707	5,445	238	20.7		126	0.4	9,782	0	15.6	17,196	27.4	35,729
France	198,450	3,053	-			-		29,912	0	15.1	72,408	36.5	96,130
Germany	199,919	2,409	210	2.5		-167	0.1	9,071	1	4.5	184,414	92.2	6,434
Italy	243,061	4,035	234	3.9		46	0.1	34,954	9	14.4	194,928	80.2	13,179
Netherlands	51,022	2,952	101	5.8		20	0.2	6,137	0	12.0	-	-	-
Spain	253,908	5,418	-	-				28,752	0	11.3	150,376	59.2	53,521
Switzerland	32,883	3,803	66	7.6		-61	0.2	1,968	0	6.0	29,600	90.0	1,315
United Kingdom	291,154	4,329	650	9.7	^~	-176	0.2	44,904	21	15.4	-	-	-
Brazil	1,864,681	8,822	24,831	117.5		-14,192	1.3	72,100	631	3.9	1,264,843	67.8	527,738
Canada	109,348	2,892	198	5.2		32	0.2	8,829	11	8.1	72,954	66.7	27,565
Chile	315,041	16,191	3,012	154.8		257	1.0	6,979	98	2.2	283,902	90.1	24,160
Mexico	299,750	2,359	4,482	35.3		-1,612	1.5	35,006	276	11.7	234,905	78.4	29,839
Peru	326,326	9,942	3,616	110.2		552	1.1	11,870	188	3.6	217,111	66.5	97,345
United States	3,294,764	9,952	58,715	177.4	_~~	-2,393	1.8	135,025	428	4.1	995,576	30.2	2,164,163
A	0.000	207	402	7.0	A .		1.0	100		1.6	7.760	77.0	2.402
Australia	9,980	384	183	7.0		-61	1.9	108	0	1.1	7,769	77.8	2,103
India	878,254	641	28,732	21.0	-	126	3.4	23,174	501	2.6	553,471	63.0	301,609
Iran	257,303	3,058	2,186	26.0		-211	0.9	12,829	194	5.0	219,993	85.5	24,481
Russia	726,036	4,952	6,587	44.9		1	0.9	11,318	130	1.6	500,208	68.9	214,510
Saudi Arabia	232,259	6,681	2,779	79.9		-215	1.2	2,223	42	1.0	167,138	72.0	62,898
Turkey	212,993	2,534	1,012	12.0		-4	0.5	5,363	19	2.5	194,515	91.3	13,115

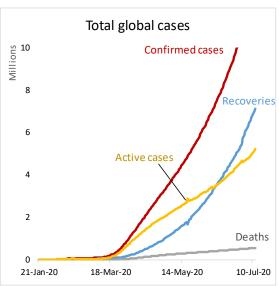
Source: Haver Analytics, sourced from John Hopkins University; AMRO staff calculations.

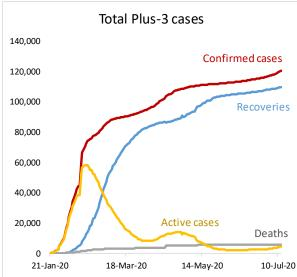
Notes: New cases since previous day. A% refers to percentage change since previous day. Fatality rate measured as deaths per confirmed infections. 1/ Since January 31, 2020. 2/ Recovery rate is a proxy for the stage of the cycle.

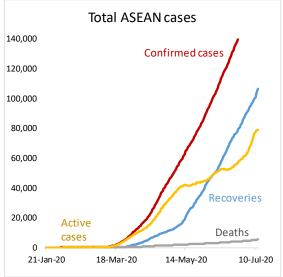


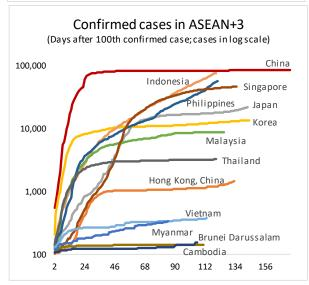
COVID Monitor

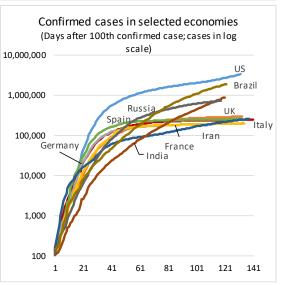












 $Source: Haver\ Analytics, sourced\ from\ John\ Hopkins\ University; AMRO\ staff\ calculations.$