

COVID Monitor

Wednesday, July 29, 2020

Global Coronavirus Cases					
16,679 Total C	•				
9,711,174 Recovered Cases (58.2%)	659,353 Deaths (4.0%)				
6,308 Active ((37.8	Cases				

ASEAN+3 Coronavirus Cases						
383,656 Total Cases						
261,909 Recovered Cases (68.3%)	13,024 Deaths (3.4%)					
108, Active (28.3	Cases					

Plus-3 Coronavirus Cases						
	133,311 Total Cases					
116,176 Recovered Cases (87.1%)		5,958 Deaths (4.5%)				
	11,177 Active Cases (8.4%)					

ASEAN Coronavirus Cases							
	250,345 Total Cases						
145,733 Recovered Cases (58.2%)		7,066 Deaths (2.8%)					
	97,546 Active Cases						
	(39.0%)						

Statistics

- Worldwide confirmed cases have reached almost <u>16.7 million cases</u>, with close to 660,000 confirmed deaths.
- More than <u>5,000 new cases</u> were reported across the **ASEAN+3 region** yesterday, driven by 1,748 new cases in **Indonesia**, 1,633 new cases in the **Philippines**, and 974 new cases in **Japan**.
- Malaysia reported <u>39 new cases</u>, including 28 locally transmitted cases, its largest daily increase since mid-June.
- **Hong Kong** reported another <u>106 new cases</u>, including 98 local cases, it's seventh day in a row with more than 100 cases.
- **China** reported <u>101 new cases</u>, with 98 locally transmitted, its highest tally since early March. Most cases were reported in Xinjiang.

News

- In Vietnam, in response to new locally transmitted cases in Da Nang, all <u>flights</u>, <u>passenger</u> <u>buses and trains to and from the city have been suspended</u>, including the cancellation of all remaining evacuation flights. Social distancing measures have also been re-imposed.
 Measures will be in place for at least 15 days.
- Moderna, an American biotech company, has published a study showing that <u>its</u>
 experimental Covid-19 vaccine induced a robust immune response and protected against
 infection in a study on monkeys. Moderna also announced the <u>start of its Phase 3 trial of the</u>
 vaccine, a randomized, placebo-controlled trial expected to enroll 30,000 participants in
 the United States.



COVID Monitor

Overview of Confirmed COVID-19 Cases

Data as of 28/7/2020

Economy	Total Cases	Cases per 1M Population	New Cases	New Cases per 1M Pop.	New Cases (7-day avg) ¹	ΔNew Cases	Δ% New Cases	Total Deaths	New Deaths	Fatality Rate (%)	Total Recovered	Recovery Rate (%) ²	Active Cases
Global	16,679,347	ropulation	191,678	IN POP.	(7-day avg)	-46,296	1.2	659,353	5,298	4.0	9,711,174	58.2	6,308,820
ASEAN+3	383,656		5,024		M	578	1.3	13,024	69	3.4	261,909	68.3	108,723
Plus-3	133,311		1,229		M	394	0.9	5,958	4	4.5	116,176	87.1	11,177
ASEAN	250,345		3,795		, ~~~	184	1.5	7,066	65	2.8	145,733	58.2	97,546
71027111	230,013		3,733			101	1.5	7,000		2.0	110,700	30.2	37,310
China	84,060	60	101	0.1	Λ	33	0.1	4,634	0	5.5	78,944	93.9	482
Hong Kong, China	2,250	378	106	13.9		-39	3.8	23	1	0.8	1,527	52.9	1,334
Japan	32,116	255	974	7.7	_^_	380	3.1	1,001	3	3.1	22,636	70.5	8,479
Korea	14,251	274	48	0.9	_^	20	0.3	300	0	2.1	13,069	91.7	882
Indonesia	102,051	378	1,748	6.5	مر	223	1.7	4,901	63	4.8	60,539	59.3	36,611
Malaysia	8,943	269	39	1.2		32	0.4	124	0	1.4	8,607	96.2	212
Philippines	83,673	760	1,633	14.8		32 41	2.0	1,947	2	2.3	26,617	31.8	55,109
Singapore	51,197	8,979	359	63.0		-110	0.7	1,947	0	0.1	45,893	89.6	5,277
Thailand	3,297	48	339	0.0		-110	0.7	58	0	1.8	3,111	94.4	128
Indiana	3,297	48	U	0.0		-0	0.0	38	U	1.0	3,111	94.4	128
Brunei Darussalam	141	313	0	0.0		0	0.0	3	0	2.1	138	97.9	0
Cambodia	226	13	0	0.0	_11	-1	0.0	0	0	0.0	147	65.0	79
Lao PDR	20	3	0	0.0		0	0.0	0	0	0.0	19	95.0	1
Myanmar	351	7	1	0.0	_ Amm	1	0.3	6	0	1.7	293	83.5	52
Vietnam	446	5	15	0.2	~^~~	4	3.5	0	0	0.0	369	82.7	77
		5 700		22.2	_	460		0.000		44.0	47.476	26.2	22.252
Belgium France	66,662	5,788	234	20.3 10.4		-168 -1.654	0.4	9,833	11 13	14.8 14.4	17,476	26.2 34.6	39,353
1	209,342 207,707	3,221 2,503	677 595	7.2		-1,654 150	0.3 0.3	30,109 9,131	6	4.4	72,408 190,711	91.8	106,825 7,865
Germany	246,488		202	3.4		34	0.3	35,123	11	14.2	190,711	80.6	12,609
Italy Netherlands		4,092				-196	0.1		4	14.2	198,756		12,609
Spain	53,647 280,610	3,104 5,987	223 1,828	12.9 39.0		-196 -4,533	0.4	6,164 28,752	2	10.2	150,376	53.6	- 53,521
Switzerland	34,609	4,002	1,828	15.3		-4,533 67	0.7	1,978	0	5.7	31,000	89.6	1,631
United Kingdom	302.295	4,002	587	8.7		-101	0.4	45,963	119	15.2	31,000	89.0	1,031
omited Kingdom	302,293	4,493	367	0.7		-101	0.2	43,303	119	15.2			
Brazil	2,483,191	11,748	40,816	193.1		17,532	1.7	88,539	921	3.6	1,868,749	75.3	525,903
Canada	116,858	3,090	387	10.2		-308	0.3	8,957	12	7.7	101,673	87.0	6,228
Chile	349,800	17,977	1,877	96.5		-256	0.5	9,240	53	2.6	322,332	92.1	18,228
Mexico	402,697	3,169	7,208	56.7		2,235	1.8	44,876	854	11.1	308,142	76.5	49,679
Peru	389,717	11,873	-	-			-	18,418	0	4.7	276,452	70.9	94,847
United States	4,332,721	13,088	58,568	176.9		-204	1.4	149,012	1,237	3.4	1,355,363	31.3	2,828,346
Australia	15,582	600	279	10.7		-89	1.8	176	9	1.1	9,617	61.7	5,789
India	1,483,156	1,083	-	-		-		33,425	17	2.3	952,743	64.2	496,988
Iran	296,273	3,521	2,667	31.7		233	0.9	16,147	235	5.5	257,019	86.8	23,107
Russia	822,060	5,607	5,380	36.7		-227	0.7	13,483	149	1.6	611,109	74.3	197,468
Saudi Arabia	270,831	7,791	1,897	54.6		-96	0.7	2,789	29	1.0	225,624	83.3	42,418
South Africa	459,761	7,699	7,232	121.1		136	1.6	7,257	190	1.6	287,313	62.5	165,191

Source: Haver Analytics, sourced from John Hopkins University; AMRO staff calculations.

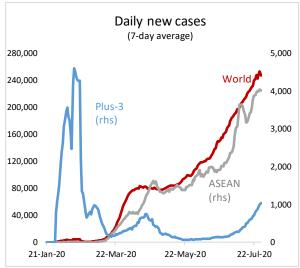
Notes: New cases since previous day. \(\Delta \) refers to percentage change since previous day. Fatality rate measured as deaths per confirmed infections.

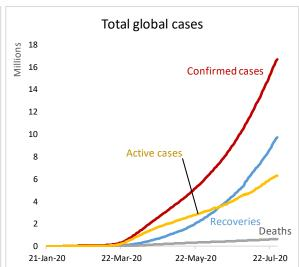
1/ Since January 31, 2020.

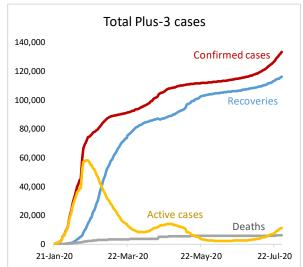
2/ Recovery rate is a proxy for the stage of the cycle.

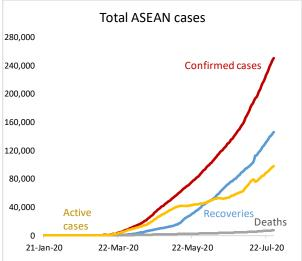


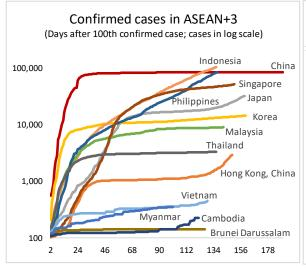
COVID Monitor

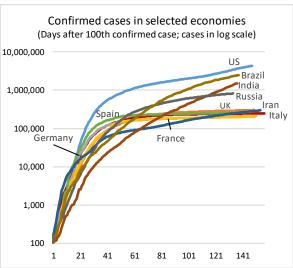












 $Source: Haver\ Analytics, sourced\ from\ John\ Hopkins\ University; AMRO\ staff\ calculations.$