

COVID Monitor

Thursday, July 30, 2020

17,029,140
Total Cases

9,948,150
Recovered Cases
(58.4%)
6,413,979
Active Cases
(37.7%)

ASEAN+3 Coronavirus Cases						
389,718 Total Cases						
264,953 Recovered Cases (68.0%)	13,114 Deaths (3.4%)					
111,6 Active 0						
(28.6)						

Plus-3 Coronavirus Cases						
	134,818 Total Cases					
117,031 Recovered Cases (86.8%)		5,959 Deaths (4.4%)				
	11,828 Active Cases (8.8%)					

ASEAN Coronavirus Cases						
254,900 Total Cases						
147,922 Recovered Cases (58.0%)		7,155 Deaths (2.8%)				
	99,823 Active Cases (39.2%)					

Statistics

- **Worldwide** confirmed cases <u>surpassed 17 million</u> as more than 300,000 new cases in a day were reported for the first time. More than 667,000 deaths have been confirmed so far.
- 6,062 new cases were reported across the ASEAN+3 region yesterday, the first time the regional daily tally has crossed 6,000 cases since mid-February.
- A <u>record 1,266 new cases</u> were reported for **Japan**, with a total of more than 33,300 confirmed cases.
- The **Philippines** recorded <u>1,813 new cases</u>, for a total of more than 85,000 confirmed cases. It has surpassed China as the second highest total confirmed case tally in the region.
- **Indonesia** reported <u>2,381</u> new cases, the second time the daily case incidence has surpassed <u>2,000</u>. Total confirmed infections stand at 104,432 with 4,975 confirmed deaths.
- Outside the ASEAN+3 region, **Australia** confirmed <u>more than 700 new cases, its highest daily</u> increase to date.
- **India** continues to report high increases in case numbers, with a <u>record of more than 50,000</u> new cases confirmed for a second day in a row.
- **Brazil** reported a <u>record number of more than 69,000 new cases</u> after several days with relatively lower case numbers due to data transfer issues between local government and its national system. Brazil has more than 2.5 million confirmed cases in total.
- New cases in the **United States** seem to have peaked for now, with more than 70,000 cases reported yesterday. More than 150,000 deaths have been confirmed in the United States.

News

- Russia will likely approve the first coronavirus vaccine within the next two weeks, developed
 by the Moscow-based Gamaleya Institute. No scientific data has been released and concerns
 remain about its safety and effectiveness. The vaccine is expected to complete the second
 phase of trials by August 3, and the important third phase of testing will be conducted in
 parallel with the vaccination of frontline medical workers.
- Thailand will extend its state for emergency for another month until August 31. Thailand has not reported any local transmission in more than two months. The decree was adopted on March 26 and has been extended three times previously.

Due to a public holiday on Friday, the Covid Monitor will resume on Monday, August 3.



COVID Monitor

Overview of Confirmed COVID-19 Cases

Data as of 29/7/2020

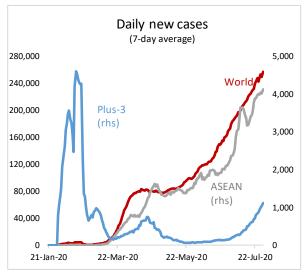
_	Total	Cases per 1M	New	New Cases per	New Cases	ΔNew	Δ% New	Total	New	Fatality	Total	Recovery	Active
Economy	Cases	Population	Cases	1M Pop.	(7-day avg) ¹	Cases	Cases	Deaths	Deaths	Rate (%)	Recovered	Rate (%) ²	Cases
Global	17,029,140	·	337,613	•	مسسم	133,755	2.0	667,011	7,389	3.9	9,948,150	58.4	6,413,979
ASEAN+3	389,718		6,062		<u></u>	1,038	1.6	13,114	90	3.4	264,953	68.0	111,651
Plus-3	134,818		1,507		A	278	1.1	5,959	1	4.4	117,031	86.8	11,828
ASEAN	254,900		4,555			760	1.8	7,155	89	2.8	147,922	58.0	99,823
China	84,165	60	105	0.1	Λ	4	0.1	4,634	0	5.5	78,957	93.8	574
Hong Kong, China	3,002	393	118	15.5		12	4.1	24	1	0.8	1,591	53.0	1,387
Japan	33,382	265	1,266	10.1		292	3.9	1,001	0	3.0	23,351	70.0	9,030
Korea	14,269	274	18	0.3	_^	-30	0.1	300	0	2.1	13,132	92.0	837
					24								
Indonesia	104,432	387	2,381	8.8		633	2.3	4,975	74	4.8	62,138	59.5	37,319
Malaysia	8,956	270	13	0.4	^~~~	-26	0.1	124	0	1.4	8,612	96.2	220
Philippines	85,486	777	1,813	16.5		180	2.2	1,962	15	2.3	26,996	31.6	56,528
Singapore	51,531	9,037	334	58.6		-25	0.7	27	0	0.1	46,098	89.5	5,406
Thailand	3,298	48	1	0.0		1	0.0	58	0	1.8	3,111	94.3	129
Brunei Darussalam	141	313	0	0.0	`	0	0.0	3	0	2.1	138	97.9	0
Cambodia	226	13	0	0.0		0	0.0	0	0	0.0	147	65.0	79
Lao PDR	20	3	0	0.0	/^\	0	0.0	0	0	0.0	19	95.0	1
Myanmar	351	7	0	0.0		-1	0.0	6	0	1.7	294	83.8	51
Vietnam	459	5	13	0.1	~^\\~~~	-2	2.9	0	0	0.0	369	80.4	90
D-I-i	67.225	F 047	672	58.4	_	420	1.0	9.836	3	11.5	47.404	26.0	40.000
Belgium	67,335	5,847	673	58.4		439	1.0	-,		14.6	17,491		40,008
France	221,077	3,401	- 020	40.4		-	- 0.4	30,226	117	13.7	72,408	32.8	118,443
Germany	208,546	2,513	839	10.1		244	0.4	9,135	4	4.4	191,279	91.7	8,132
Italy	246,776	4,097	288	4.8		86	0.1	35,129	6	14.2	199,031	80.7	12,616
Netherlands	53,895	3,119	248	14.4		25	0.5	6,166	2	11.4	450.075	-	
Spain	282,641	6,031	2,031	43.3		203	0.7	28,752	5	10.2	150,376	53.2	53,521
Switzerland	34,802	4,025	193	22.3		61	0.6	1,979	1	5.7	31,100	89.4	1,723
United Kingdom	303,063	4,506	768	11.4		181	0.3	46,046	83	15.2	-	-	-
Brazil	2,552,265	12,075	69,074	326.8	~~	28,258	2.8	90,134	1,595	3.5	1,922,802	75.3	539,329
Canada	117,344	3,103	473	12.5		73	0.4	8,962	1,393	7.6	101,979	86.9	6,403
Chile	351,575	18,068	1,775	91.2		-102	0.4	9,278	38	2.6	324,557	92.3	17,740
Mexico	408,449	3,214	5,752	45.3		-102	1.4	45,361	36 485	11.1	314,538	77.0	48,550
Peru	400,683	12,207	5,732 5,678	173.0		390	1.4	18,816	204	4.7	280,044	69.9	101,823
												31.5	,
United States	4,410,138	13,322	70,538	213.1		5,091	1.6	150,487	1,400	3.4	1,389,425	31.5	2,870,226
Australia	16,298	627	716	27.6	^ /	437	4.6	189	13	1.2	9,619	59.0	6,490
India	1,581,963	1,155	50,294	36.7		-1,302	3.3	34,955	1,530	2.2	1,019,735	64.5	527,273
Iran	298,909	3,552	2,636	31.3		-1,502	0.9	16,343	1,330	5.5	259,116	86.7	23,450
Russia	827,509	5,644	5,449	37.2	~ ~~	-31 69	0.9	13,650	196	1.6	619,204	74.8	194,655
Saudi Arabia	272,590	7,841	1,759	50.6		-138	0.7	2,816	27	1.0	228,569	83.9	41,205
			1,759	190.3		-138 4,130	2.5	2,816 7,497	240	1.6	228,569	63.2	,
South Africa	471,123	7,889	11,302	190.3		4,130	2.5	7,497	240	1.0	297,907	03.2	165,659

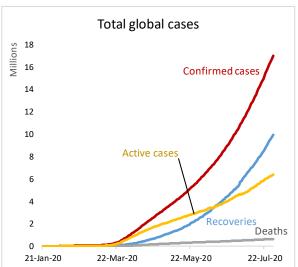
 $Source: Haver\ Analytics, sourced\ from\ John\ Hopkins\ University; AMRO\ staff\ calculations.$

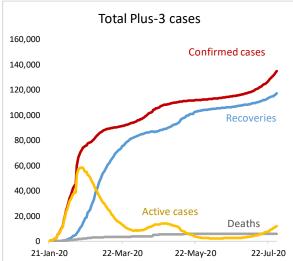
Notes: New cases since previous day. $\Delta\%$ refers to percentage change since previous day. Fatality rate measured as deaths per confirmed infections. 1/ Since January 31, 2020. 2/ Recovery rate is a proxy for the stage of the cycle.

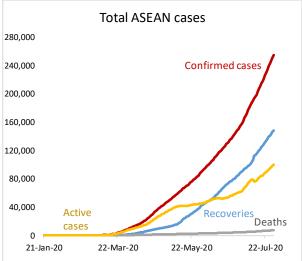


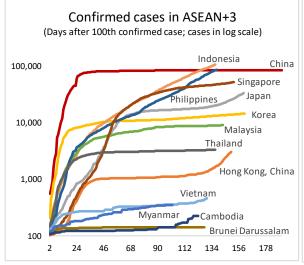
COVID Monitor

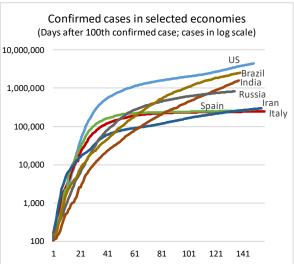












 $Source: Haver\ Analytics, sourced\ from\ John\ Hopkins\ University; AMRO\ staff\ calculations.$