

COVID Monitor

Monday, July 27, 2020

Global Coronavirus Cases					
	16,249,695 Total Cases				
9,397,492 Recovered Cases (57.8%)		648,616 Deaths (4.0%)			
	6,203,587 Active Cases (38.2%)				

ASEAN+3 Coronavirus Cases							
374,186 Total Cases							
255,874	12,880						
Recovered Cases	Deaths						
(68.4%)	(3.4%)						
105	,432						
	Cases						
(28	.2%)						

Plus-3 Coronavirus Cases							
	131,247 Total Cases						
114,924		5,949					
Recovered Cases		Deaths					
(87.6%)		(4.5%)					
	10,374						
	Active Cases						
	(7.9%)						

ASEAN Coronavirus Cases							
	242,939 Total Cases						
140,950 Recovered Cases (58.0%)		6,931 Deaths (2.9%)					
	95,058 Active Cases (39.1%)						

Statistics

- Worldwide confirmed cases <u>surpassed 16 million</u> over the weekend, with almost 650,000 confirmed deaths.
- More than <u>5,000 new cases</u> were reported across the **ASEAN+3 region** yesterday and in each of the previous three days.
- The majority of cases in the ASEAN+3 region continue to be reported in the **Philippines** with more than 2,000 and **Indonesia** with almost 1,500 newly confirmed cases.
- The outbreaks in **Japan** and **Hong Kong** continue its elevated trends, with both reporting its 3rd highest increase ever in daily cases yesterday, 864 new cases in Japan and 128 new cases in Hong Kong.
- **China** reported 61 new cases yesterday, including 57 locally transmitted. This is the <u>largest number of domestic infections in months</u>, as the outbreaks in Xinjiang region and Liaoning province grow.
- Cases in **India** continue to rise rapidly as it reported <u>almost 50,000 new cases in each of the past four days</u>, for a total of more than 1.4 million confirmed cases.

News

- After recording the <u>first local transmission since April</u>, **Vietnam** is <u>evacuating around 80,000</u>
 <u>people from tourism destination Danang</u>. The evacuation will last at least four days and includes mostly local tourists.
- In response to its current outbreak, **Hong Kong** will <u>add further restrictions in addition to the containment measures introduced last week</u>. From Wednesday onwards, all restaurant dining will be banned and face masks will be mandated outdoors.



COVID Monitor

Overview of Confirmed COVID-19 Cases

Data as of 26/7/2020

	Total	Cases per 1M	New	New Cases per	New Cases	ΔNew	Δ% New	Total	New	Fatality	Total	Recovery	Active
Economy	Cases	Population	Cases	1M Pop.	(7-day avg) ¹	Cases	Cases	Deaths	Deaths	Rate (%)	Recovered	Rate (%) ²	Cases
Global	16,249,695		258,021			58,737	1.6	648,616	4,564	4.0	9,397,492	57.8	6,203,587
ASEAN+3	374,186		5,114		مسسم	-326	1.4	12,880	106	3.4	255,874	68.4	105,432
Plus-3	131,247		1,078		A -	40	0.8	5,949	3	4.5	114,924	87.6	10,374
ASEAN	242,939		4,036		•	-366	1.7	6,931	103	2.9	140,950	58.0	95,058
			· · · · · · · · · · · · · · · · · · ·					•					•
China	83,891	60	61	0.0	Λ	15	0.1	4,634	0	5.5	78,918	94.1	339
Hong Kong, China	2,250	345	128	16.8		-5	5.1	18	0	0.7	1,495	56.8	1,120
Japan	30,548	243	864	6.9	_~~	63	2.9	998	2	3.3	21,606	70.7	7,944
Korea	14,175	272	25	0.5	_^	-33	0.2	299	1	2.1	12,905	91.0	971
Indonesia	98,778	366	1,492	5.5		-376	1.5	4,781	67	4.8	56,655	57.4	37,342
Malaysia	8,897	268	13	0.4		-10	0.1	124	1	1.4	8,600	96.7	173
Philippines	80,448	731	2,036	18.5		68	2.6	1,932	35	2.4	26,110	32.5	52,406
Singapore	50,369	8,834	481	84.4		-32	1.0	27	0	0.1	45,521	90.4	4,821
Thailand	3,291	48	9	0.1		6	0.3	58	0	1.8	3,109	94.5	124
		242					0.0			2.4	400	07.0	
Brunei Darussalam	141	313	0	0.0	<u> </u>	0	0.0	3	0	2.1	138	97.9	0
Cambodia	225	13	0	0.0		-23	0.0	0	0	0.0	143	63.6	82
Lao PDR	20	3	0	0.0		0	0.0	0	0	0.0	19	95.0	1
Myanmar	350	7	2	0.0	^~~	0	0.6	6	0	1.7	290	82.9	54
Vietnam	420	4	3	0.0	~/ \~~	1	0.7	0	0	0.0	365	86.9	55
Belgium	66,026	5,733	299	26.0		-229	0.5	9,821	0	14.9	17,438	26.4	38,767
France	206,418	3,176	233	20.0		-223	-	30,081	0	14.6	71,566	34.7	104,687
Germany	206,667	2,491	389	4.7		-266	0.2	9,124	0	4.4	190,055	92.0	7,488
Italy	246,118	4,086	254	4.2		-200	0.1	35,107	5	14.3	198,446	80.6	12,565
Netherlands	53,005	3,067	234	1.2		-126	0.0	6,159	0	11.6	150,440	- 00.0	12,303
Spain	272,421	5,813	0	0.0		-120	0.0	28,752	0	10.6	150,376	55.2	53,521
Switzerland	34,412	3,980	110	12.7		-38	0.3	1,977	0	5.7	30,700	89.2	1,735
United Kingdom	301,020	4,476	750	11.2		-20	0.2	45,837	14	15.2	30,700	- 03.2	1,733
Officed Kingdom	301,020	4,470	730	11.2		-20	0.2	43,637	14	15.2	-		
Brazil	2,419,091	11,444	24,578	116.3		-26,569	1.0	87,004	555	3.6	1,812,913	74.9	519,174
Canada	115,776	3,062	319	8.4		-23	0.3	8,934	5	7.7	100,956	87.2	5,886
Chile	345,790	17,771	2,198	113.0		-90	0.6	9,112	92	2.6	318,095	92.0	18,583
Mexico	390,516	3,073	5,480	43.1		-1,271	1.4	43,680	1,035	11.2	295,222	75.6	51,614
Peru	375,961	11,454	0	0.0		0	0.0	17,843	0	4.7	267,850	71.2	90,268
United States	4,038,748	12,733	68,663	56.6		-233	0.7	146,699	475	3.5	1,297,863	30.8	2,770,819
Office States	4,030,740	12,733	00,003	50.0		255	0.7	140,055	473	3.3	1,237,003	30.0	2,770,015
Australia	14,935	575	532	20.5		79	3.7	161	6	1.1	9,174	61.4	5,600
India	1,435,453	1,048	49,957	36.5		1,485	3.6	32,771	1,166	2.3	917,568	63.9	485,114
Iran	291,172	3,460	2,333	27.7		17	0.8	15,700	216	5.4	253,213	87.0	22,259
Russia	811,073	5,532	5,741	39.2		-92	0.7	13,249	77	1.6	599,172	73.9	198,652
Saudi Arabia	266,941	7,679	1,968	56.6		-233	0.7	2,733	30	1.0	220,323	82.5	43,885
South Africa	445,433	7,459	11,233	188.1		-971	2.6	6,769	114	1.5	265,077	59.5	173,587

Source: Haver Analytics, sourced from John Hopkins University; AMRO staff calculations.

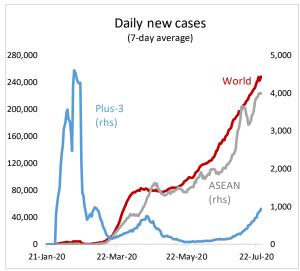
Notes: New cases since previous day. \(\Delta \) refers to percentage change since previous day. Fatality rate measured as deaths per confirmed infections.

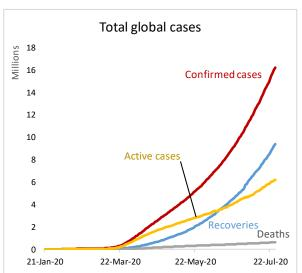
1/ Since January 31, 2020.

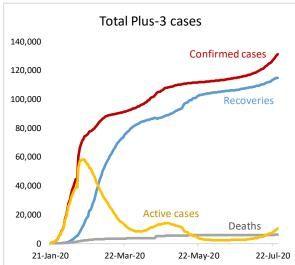
2/ Recovery rate is a proxy for the stage of the cycle.

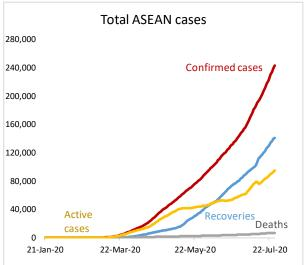


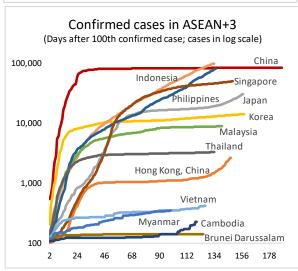
COVID Monitor

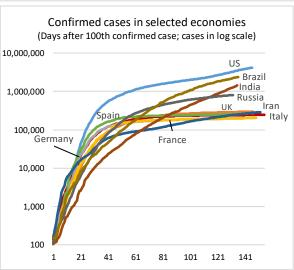












 $Source: Haver\ Analytics, sourced\ from\ John\ Hopkins\ University; AMRO\ staff\ calculations.$