

COVID Monitor

Wednesday, July 08, 2020

Global Coronavirus Cases						
	11,829,602 Total Cases					
6,447,656 Recovered Cases		544,163 Deaths				
(54.5%)	4,837,783 Active Cases (40.9%)	(4.6%)				

ASEAN+3 Coronavirus Cases					
	290,266 Total Cases				
205,339 Recovered Cases (70.7%)		10,739 Deaths			
	74,188 Active Cases (25.6%)				

Plus-3 Coronavirus Cases						
118,170 Total Cases						
5,907 Deaths						
(5.0%)						
3,527 ive Cases (3.0%)						
1						

ASEAN Coronavirus Cases									
172,096 Total Cases									
96,603 Recovered Cases (56.1%)		4,832 Deaths							
(33.178)	70,661 Active Cases (41.1%)	(2.070)							

Statistics

- The **worldwide** tally of confirmed cases <u>increased by more than 209,000</u>, for a total of more than 11.8 million and more than 544,000 confirmed deaths. This is the second largest increase yet following last Tuesday's data, as Tuesday's data is often higher due to weekend reporting lags.
- Almost 3,000 new cases were reported across the **ASEAN economies** yesterday, with 1,540 new cases in the **Philippines** and 1,268 new cases in **Indonesia**.
- The **Plus-3 economies** recorded almost <u>300 new cases</u>, including 207 in **Japan**. With a daily tally of 106, new cases in Tokyo passed the 100 mark for the sixth day in a row.
- Brazil confirmed more than 45,000 new cases, an equivalent of more than 214 cases per 1 million population.
- The **United States** reported another daily record of <u>almost 60,000 new cases</u>. Texas reported 10,028 cases, making it the fourth state to record more than 10,000 cases a day besides New York in April and Florida and California within the last week.

News

- The **Philippines** has <u>lifted the restrictions on non-essential outbound travel</u>. Filipinos will be allowed to travel to countries that allow their entry, but need to show round-trip tickets and adequate travel health insurance. Travellers also need to undergo a Covid test and mandatory quarantine once they return to the Philippines.
- **Brazilian** president Bolsonaro tested positive for Covid-19, though feeling "very well" so far. Brazil has confirmed almost 1.67 million cases and confirmed more than 66,000 deaths.



COVID Monitor

Overview of Confirmed COVID-19 Cases

Data as of 7/7/2020

Economy	Total	Cases per 1M	New	New Cases per	New Cases	ΔNew	Δ% New	Total	New	Fatality	Total	Recovery	Active
	Cases	Population	Cases	1M Pop.	(7-day avg) ¹	Cases	Cases	Deaths	Deaths	Rate (%)	Recovered	Rate (%) ²	Cases
Global	11,829,602		209,506			39,117	1.8	544,163	6,105	4.6	6,447,656	54.5	4,837,783
ASEAN+3	290,266		3,271		سسام	-469	1.1	10,739	77	3.7	205,339	70.7	74,188
Plus-3	118,170		298		Λ	56	0.3	5,907	3	5.0	108,736	92.0	3,527
ASEAN	172,096		2,973			-525	1.8	4,832	74	2.8	96,603	56.1	70,661
China	83,572	60	14	0.0	М	13	0.0	4,634	0	5.5	78,548	94.0	390
Hong Kong, China	1,299	170	14	1.8	~~~	-3	1.1	7	0	0.5	1,161	89.4	131
Japan	20,055	159	207	1.6	^_	27	1.0	981	3	4.9	17,057	85.1	2,017
Korea	13,244	254	63	1.2		19	0.5	285	0	2.2	11,970	90.4	989
Indonesia	66,226	245	1,268	4.7	ممرسب	59	2.0	3,309	68	5.0	30,785	46.5	32,132
Malaysia	8,674	261	6	0.2		1	0.1	121	0	1.4	8,481	97.8	72
Philippines	47,873	435	1,540	14.0		-539	3.3	1,309	6	2.7	12,386	25.9	34,178
Singapore	45,140	7,917	157	27.5		-26	0.3	26	0	0.1	41,002	90.8	4,112
Thailand	3,197	47	2	0.0	_	-3	0.1	58	0	1.8	3,074	96.2	65
Brunei Darussalam	141	313	0	0.0	^	0	0.0	3	0	2.1	138	97.9	0
Cambodia	141	8	0	0.0	^	0	0.0	0	0	0.0	131	92.9	10
Lao PDR	19	3	0	0.0	M	0	0.0	0	0	0.0	19	100.0	0
Myanmar	316	6	0	0.0	^~~	-3	0.0	6	0	1.9	245	77.5	65
Vietnam	369	4	0	0.0	~^^~	-14	0.0	0	0	0.0	342	92.7	27
Belgium	62,058	5,388	0	0.0		-42	0.0	9,774	0	15.7	17,122	27.6	35,162
France	197,089	3,032	341	5.2	^	-503	0.2	29,847	11	15.1	72,363	36.7	94,879
Germany	198,343	2,390	279	3.4		-262	0.1	9,032	10	4.6	182,661	92.1	6,650
Italy	241,956	4,017	137	2.3		-71	0.1	34,899	30	14.4	192,815	79.7	14,242
Netherlands	50,694	2,934	37	2.1	^	1	0.1	6,132	4	12.1	-	-	-
Spain	252,130	5,380	341	7.3	^_	-903	0.1	28,752	4	11.4	150,376	59.6	53,521
Switzerland	32,369	3,743	54	6.2		7	0.2	1,966	1	6.1	29,300	90.5	1,103
United Kingdom	287,874	4,280	584	8.7		225	0.2	44,476	155	15.4	-	-	-
Brazil	1,668,589	7,894	45,305	214.3		25,076	2.8	66,741	1,254	4.0	1,107,012	66.3	494,836
Canada	108,023	2,857	208	5.5		-213	0.2	8,765	17	8.1	71,418	66.1	27,840
Chile	301,019	15,470	2,462	126.5		-563	0.8	6,434	50	2.1	268,251	89.1	26,334
Mexico	268,008	2,109	6,258	49.2		1,356	2.4	32,014	895	11.9	209,437	78.1	26,557
Peru	309,278	9,422	3,575	108.9		590	1.2	10,952	180	3.5	200,938	65.0	97,388
United States	2,986,934	9,023	59,886	180.9	^	13,135	2.0	131,310	1,193	4.4	936,476	31.4	1,919,148
			•						•		·		
Australia	8,886	342	131	5.0	\triangle	-41	1.5	106	0	1.2	7,487	84.3	1,293
India	742,417	542	22,753	16.6		502	3.2	20,642	483	2.8	456,831	61.5	264,944
Iran	245,688	2,920	2,637	31.3		24	1.1	11,931	200	4.9	207,000	84.3	26,757
Russia	693,215	4,728	6,363	43.4	_	-206	0.9	10,478	198	1.5	463,103	66.8	219,634
Saudi Arabia	217,108	6,245	3,392	97.6		-815	1.6	2,017	49	0.9	154,839	71.3	60,252
Turkey	207,897	2,474	1,053	12.5		-33	0.5	5,260	19	2.5	185,292	89.1	17,345
		=, 1	-,					-,			,		,

Source: Haver Analytics, sourced from John Hopkins University; AMRO staff calculations.

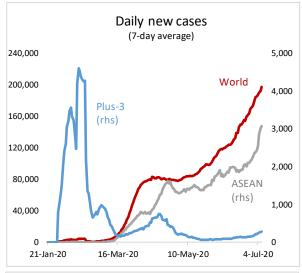
Notes: New cases since previous day. 6% refers to percentage change since previous day. Fatality rate measured as deaths per confirmed infections.

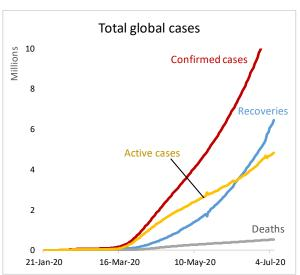
1/ Since January 31, 2020.

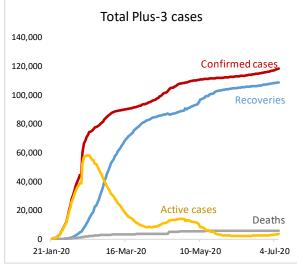
^{2/} Recovery rate is a proxy for the stage of the cycle.

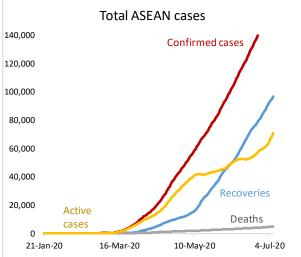


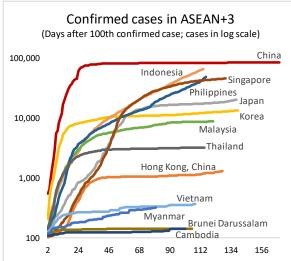
COVID Monitor

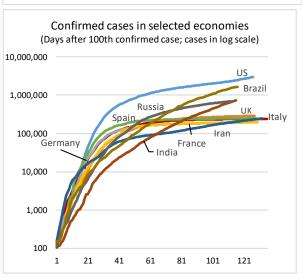












 $Source: Haver\ Analytics, sourced\ from\ John\ Hopkins\ University; AMRO\ staff\ calculations.$