

COVID Monitor

Friday, July 24, 2020

Global Coronavirus Cases

15,510,015
Total Cases

8,813,873
Recovered Cases
(56.8%)
6,062,754
Active Cases
(39.1%)

ASEAN+3 Coronavirus Cases						
358,519 Total Cases						
248,115 Recovered Cases (69.2%)	12,603 Deaths (3.5%)					
Acti	7,801 ve Cases 27.3%)					

Plus-3 Coronavirus Cases						
128,138 Total Cases						
113,928	5,939					
Recovered Cases	Deaths					
(88.9%)	(4.6%)					
8,27	71					
Active C	Cases					
(6.5%	6)					

ASEAN Coronavirus Cases						
230,381 Total Cases						
134,187		6,664				
Recovered Cases		Deaths				
(58.2%)		(2.9%)				
	89,530					
	Active Cases					
	(38.9%)					
l						

Statistics

- Worldwide confirmed cases stood at 15.5 million as of yesterday, of which around 633,000 have died.
- The **United States** <u>surpassed the 4-million mark for confirmed cases</u> yesterday, with almost twice the confirmed case tally of Brazil, the second most affected. The United States now has the most fatalities, with around 145,000.
- In the **ASEAN+3**, more than 5,500 new infections were recorded yesterday, still higher than the previous day's tally.
- New cases in **Hong Kong** <u>reached a new record yesterday</u>, when 118 more infections were reported. Of these, 111 were locally transmitted. Total cases stood at 2,250, with 15 deaths.
- Japan reported more than 950 additional cases yesterday, a new record, bringing its total cases to above 28,000. Six prefectures also reported new daily highs, including Tokyo, which reported 366 additional cases.
- **Indonesia** reported <u>1,906 fresh cases yesterday, higher than the previous day</u>. Total cases stood around 93,600. 117 additional fatalities were also recorded.
- More than 2,000 new infections were reported in the Philippines yesterday, pushing total
 cases to 74,390. Around 70 percent of yesterday's new cases were from the National Capital
 Region, which includes Metro Manila.

News

- Malaysia yesterday announced that beginning August 1, the wearing of masks will be mandatory when going to crowded public places, such as markets and farmers' markets, and when using public transport. A corresponding MYR 1,000 (around USD 235) penalty will be levied to violators.
- Transport officials of European Union states yesterday agreed on common hygiene standards on planes and at airports to help curb the spread of COVID-19 via air travel.
 Measures include mouth and nose protection for travellers six years old and above, as well as strict social distancing in airports.



COVID Monitor

Overview of Confirmed COVID-19 Cases

Data as of 23/7/2020

Economy	Total	Cases per 1M	New	New Cases	New Cases	ΔNew	Δ% New	Total	New	Fatality	Total	Recovery	Active
	Cases	Population	Cases	per 1M Pop.	(7-day avg) ¹	Cases	Cases	Deaths	Deaths	Rate (%)	Recovered	Rate (%) ²	Cases
Global	15,510,015		280,275			-2,218	1.8	633,388	9,945	4.1	8,813,873	56.8	6,062,754
ASEAN+3	358,519		5,612		سسب	945	1.6	12,603	149	3.5	248,115	69.2	97,801
Plus-3	128,138		1,204		٠	274	0.9	5,939	4	4.6	113,928	88.9	8,271
ASEAN	230,381		4,408			671	2.0	6,664	145	2.9	134,187	58.2	89,530
China	83,796	60	67	0.0		42	0.1	4,634	0	5.5	78,854	94.1	308
Hong Kong, China	2,250	295	118	15.5		-55	5.5	15	1	0.7	1,379	61.3	855
Japan	28,114	224	978	7.8	_~	305	3.6	992	2	3.5	20,878	74.3	6,244
Korea	13,979	269	41	0.8		-18	0.3	298	1	2.1	12,817	91.7	864
Indonesia	93,657	347	1,906	7.1	_	24	2.1	4,576	117	4.9	52,164	55.7	36,917
	8,840		1,906	0.3	<u> </u>	-7	0.1		0	1.4		97.0	
Malaysia		266						123			8,574		143
Philippines	74,390	676	2,121	19.3		616	2.9	1,871	28	2.5	24,383	32.8	48,136
Singapore	49,098	8,611	354	62.1		44	0.7	27	0	0.1	45,015	91.7	4,056
Thailand	3,279	48	10	0.1		-4	0.3	58	0	1.8	3,107	94.8	114
Brunei Darussalam	141	313	0	0.0		0	0.0	3	0	2.1	138	97.9	0
Cambodia	202	12	4	0.2	_1	3	2.0	0	0	0.0	142	70.3	60
Lao PDR	19	3	0	0.0		0	0.0	0	0	0.0	19	100.0	0
Myanmar	343	6	0	0.0		-2	0.0	6	0	1.7	280	81.6	57
Vietnam	412	4	4	0.0		-3	1.0	0	0	0.0	365	88.6	47
Belgium	64,847	5,631	220	19.1	_	-149	0.3	9,812	4	15.1	17,369	26.8	37,666
France	204,641	3,149	-	15.1		-945	-0.1	30,072	3	14.7	72,408	35.4	101,981
Germany	204,881	2,469	605	7.3		46	0.3	9,110	8	4.4	189,140	92.3	6.631
	245,338	4,073	306	5.1		26	0.3	35,092	10	14.3	197,842	80.6	12,404
Italy Netherlands	52,640	3,046	165	9.5		-3	0.1	6,158	0	11.7	250	0.5	29,404
Spain	270,166	5,765	2,615	55.8		-3 1,258	1.0	28,752	3	10.6	150,376	55.7	53,521
Switzerland	34,000	3,932	117	13.5		-24	0.3	1,975	3	5.8	30,500	89.7	1,525
United Kingdom	298,731	4,442	779	11.6		216	0.3	45,639	53	15.3	344	0.1	64,456
United Kingdom	298,731	4,442	779	11.0		216	0.3	45,639	55	15.5	344	0.1	64,456
Brazil	2,287,475	10,822	59,961	283.7		-7,899	2.7	84,082	1,311	3.7	1,620,313	70.8	583,080
Canada	113,790	3,009	-	-		-	-	8,919	6	7.8	99,924	87.8	4,947
Chile	338,759	17,410	4,076	209.5		4,076	1.2	8,838	161	2.6	311,431	91.9	18,490
Mexico	370,712	2,917	8,438	66.4		2,419	2.3	41,908	718	11.3	275,454	74.3	53,350
Peru	371,096	11,306	4,546	138.5		83	1.2	17,654	3,887	4.8	255,945	69.0	97,497
United States	4,038,748	11,950	68,663	64.4		-93	0.9	144,094	1,111	3.6	1,233,269	31.2	2,578,848
Australia	13,305	512	-	-		-	-	139	6	1.0	8,775	66.0	4,391
India	1,287,945	940	49,147	35.9		3,264	4.0	30,601	740	2.4	817,209	63.5	440,135
Iran	284,034	3,375	2,621	31.1		35	0.9	15,074	221	5.3	247,230	87.0	21,730
Russia	793,720	5,414	5,830	39.8		-20	0.7	12,873	147	1.6	579,295	73.0	201,552
Saudi Arabia	260,394	7,490	2,238	64.4		-93	0.9	2,635	34	1.0	213,490	82.0	44,269
South Africa	408,052	6,833	13,104	219.4		-46	3.3	6,093	153	1.5	236,260	57.9	165,699

Source: Haver Analytics, sourced from John Hopkins University; AMRO staff calculations.

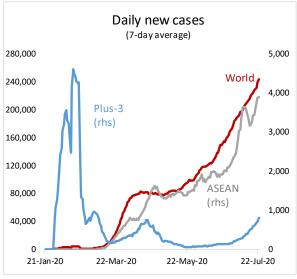
Notes: New cases since previous day. \(\Delta \), refers to percentage change since previous day. Fatality rate measured as deaths per confirmed infections.

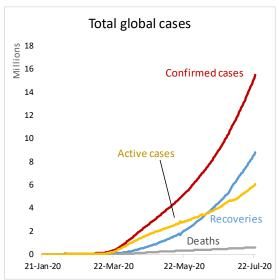
1/ Since January 31, 2020.

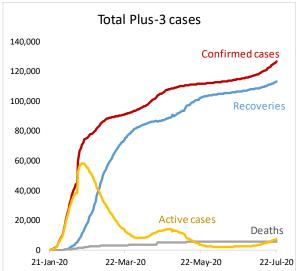
2/ Recovery rate is a proxy for the stage of the cycle.

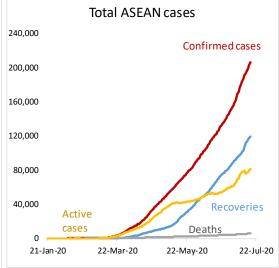


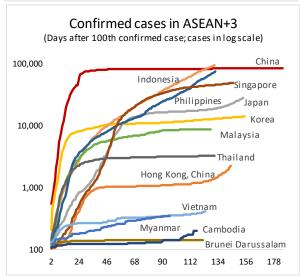
COVID Monitor

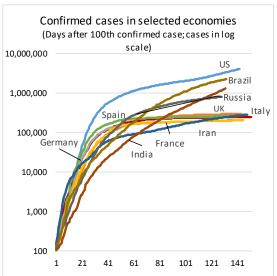












 $Source: Haver\ Analytics, sourced\ from\ John\ Hopkins\ University; AMRO\ staff\ calculations.$