

COVID Monitor

Monday, July 20, 2020

Global Coronavirus Cases

14,507,491
Total Cases

8,133,663
Recovered Cases
(56.1%)

5,767,655
Active Cases
(39.8%)

ASEAN+3 Coronavirus Cases					
339,458 Total Cases					
236,283 Recovered Cases (69.6%)	12,117 Deaths (3.6%)				
91, Active (26.	058 Cases				

Plus-3 Coronavirus Cases					
124,485 Total Cases					
111,756 Recovered Cases (89.8%)	5,926 Deaths (4.8%)				
6,80 Active 0 (5.5)	Cases				

ASEAN Coronavirus Cases						
214,973 Total Cases						
124,527 Recovered Cases (57.9%)		6,191 Deaths (2.9%)				
	84,255 Active Cases (39.2%)					

Statistics

- As the pandemic continues to accelerate, **worldwide** confirmed cases surpassed <u>14.5 million</u> <u>yesterday</u>, while deaths stood at more than 600,000.
- The **United States** continue to lead the confirmed case count with <u>3.8 million infections</u>, adding more than 61,000 new cases yesterday. **Brazil** followed with 2.1 million cases, then **India**, with 1.1 million.
- In the **ASEAN+3**, <u>around 4,600 new infections were recorded yesterday</u>. The increase in cases remain led by **the Philippines** and **Indonesia**.
- New cases in **Hong Kong** <u>jumped to 108 yesterday</u>, its highest single-day increase, bringing total confirmed cases to 1,886. This has prompted the government to announce new measures to contain the infection.
- **Japan** reported <u>at least 500 new infections daily during the weekend</u>, the highest since the state of emergency was lifted. Tokyo remains a hotspot, even as new cases yesterday eased to 188, after three-straight days of exceeding 200.
- **Indonesia**'s confirmed cases <u>stood at around 86,521 yesterday</u>, after it added more than 1,600 new infections. It also reported 127 fatalities, the highest one-day increase so far.
- Total confirmed cases in **the Philippines** reached 67,456 yesterday, with the death toll at 1,831 people. New infections exceeded 2,000 each day during the weekend.

News

- After yesterday's spike in daily infections, Hong Kong has again tightened its social distancing measures. Most of its civil servants are now to work from home, while the wearing of masks has been made mandatory in all public indoor locations.
- A G20 finance officials' virtual meeting on Saturday <u>urged all official bilateral creditors to implement a short-term debt freeze for certain economies</u>, until the end of the year. This follows a request made by 42 of the world's 73 poorest economies, with the collective amount estimated at USD 5 billion worth of deferred payments.
- Singapore <u>has strengthened its rules on inbound travel</u>, especially for those who have a recent history of travel or transit in places that are experiencing a resurgence in COVID-19 cases. These include Japan, Hong Kong and Australia's Victoria state.



COVID Monitor

Overview of Confirmed COVID-19 Cases

Data as of 19/7/2020

Economy	Total	Cases per 1M	New	New Cases	New Cases	ΔNew	Δ% New	Total	New	Fatality	Total	Recovery	Active
LCOHOINY	Cases	Population	Cases	per 1M Pop.	(7-day avg) ¹	Cases	Cases	Deaths	Deaths	Rate (%)	Recovered	Rate (%) ²	Cases
Global	14,507,491		218,802			-14,602	1.5	606,173	4,035	4.2	8,133,663	56.1	5,767,655
ASEAN+3	339,458		4,595		مسمسم	-555	1.4	12,117	187	3.6	236,283	69.6	91,058
Plus-3	124,485		526		^	-350	0.4	5,926	1	4.8	111,756	89.8	6,803
ASEAN	214,973		4,069		<u></u>	-205	1.9	6,191	186	2.9	124,527	57.9	84,255
China	83,613	60	-	-		-	-	4,634	0	5.5	78,719	94.1	260
Hong Kong, China	1,655	217	-		اسباحب	-		10	0	0.6	1,254	75.8	391
Japan	25,446	202	500	4.0		-342	2.0	986	0	3.9	19,211	75.5	5,249
Korea	13,771	265	26	0.5		-8	0.2	296	1	2.1	12,572	91.3	903
	05.504	224	4.500			440			407		45.404	F0 F	25.277
Indonesia	86,521	321	1,639	6.1		-113	1.9	4,143	127	4.8	45,401	52.5	36,977
Malaysia	8,779	264	15	0.5		6	0.2	123	1	1.4	8,553	97.4	103
Philippines	67,456	613	2,152	19.6		-151	3.3	1,831	58	2.7	22,465	33.3	43,160
Singapore	47,912	8,403	257	45.1		55	0.5	27	0	0.1	44,086	92.0	3,799
Thailand	3,250	48	4	0.1		-3	0.1	58	0	1.8	3,096	95.3	96
Brunei Darussalam	141	313	0	0.0	A .	0	0.0	3	0	2.1	138	97.9	0
Cambodia	171	10	0	0.0		0	0.0	0	0	0.0	136	79.5	35
Lao PDR	19	3	0	0.0	M	0	0.0	0	0	0.0	19	100.0	0
	341	6	1	0.0	A	0	0.3	6	0	1.8	276	80.9	59
Myanmar Vietnam	383	4	1	0.0		1	0.3	0	0	0.0	357	93.2	26
· · · · · · · · · · · · · · · · · · ·	505	•		0.0	2000		0.5			0.0	557	33.2	20
Belgium	63,706	5,531	0	0.0		-207	0.0	9,800	0	15.4	17,289	27.1	36,617
France	201,448	3,099	-	-		-	-	30,049	0	14.9	72,408	35.9	98,991
Germany	202,735	2,443	309	3.7		-72	0.2	9,092	1	4.5	187,400	92.4	6,243
Italy	244,434	4,058	218	3.6		-31	0.1	35,045	3	14.3	196,949	80.6	12,440
Netherlands	51,955	3,006	146	8.4		19	0.3	6,157	0	11.9	-	-	-
Spain	260,255	5,553	0	0.0		0	0.0	28,752	0	11.0	150,376	57.8	53,521
Switzerland	33,591	3,885	99	11.4		-11	0.3	1,969	0	5.9	30,300	90.2	1,322
United Kingdom	296,358	4,406	726	10.8	^~	-103	0.2	45,385	27	15.3		-	
Brazil	2,098,389	9,927	23,529	111.3		-5,003	1.1	79,488	716	3.8	1,459,072	69.5	559,829
Canada	112,168	2,966	293	7.7		-36	0.3	8,896	4	7.9	98,564	87.9	4,708
Chile	330,930	17,007	2,084	107.1		-323	0.6	8,503	58	2.6	301,794	91.2	20,633
Mexico	344,224	2,708	5,311	41.8		-2,304	1.6	39,184	296	11.4	271,239	78.8	33,801
Peru	353,590	10,772	4,090	124.6		127	1.2	13,187	189	3.7	241,955	68.4	98,448
United States	3,760,563	11,359	61,237	185.0		-2,109	1.7	140,343	415	3.7	1,131,121	30.1	2,489,099
Australia	12,069	465	267	10.3		-94	2.3	123	1	1.0	8,395	69.6	3,551
India	1,118,206	816	40,425	29.5		1,728	3.8	27,497	681	2.5	700,087	62.6	390,622
Iran	273,788	3,254	2,182	25.9		16	0.8	14,188	209	5.2	237,788	86.9	21,812
Russia	770,311	5,254	6,096	41.6		-118	0.8	12,323	95	1.6	549,387	71.3	208,601
Saudi Arabia	250,920	7,218	2,504	72.0		-61	1.0	2,486	39	1.0	197,735	78.8	50,699
Turkey	219,641	2,614	924	11.0		6	0.4	5,491	16	2.5	202,010	92.0	12,140

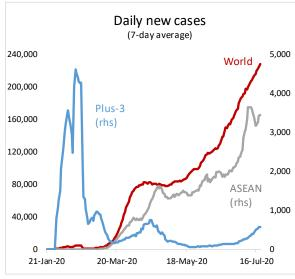
 $Source: Haver\ Analytics, sourced\ from\ John\ Hopkins\ University; AMRO\ staff\ calculations.$

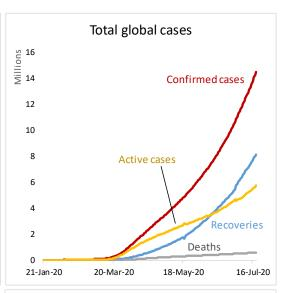
Notes: New cases since previous day. \(\Delta \% \) refers to percentage change since previous day. Fatality rate measured as deaths per confirmed infections.

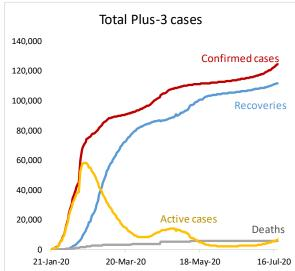
^{1/} Since January 31, 2020.
2/ Recovery rate is a proxy for the stage of the cycle.

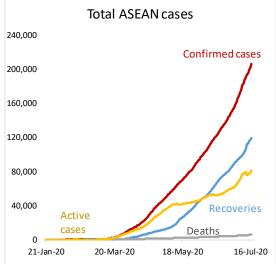


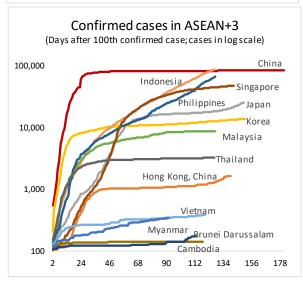
COVID Monitor

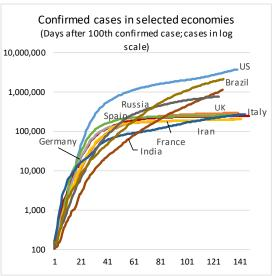












 $Source: Haver\ Analytics, sourced\ from\ John\ Hopkins\ University; AMRO\ staff\ calculations.$