

COVID Monitor

Thursday, July 09, 2020

Global Coronavirus Cases

12,041,480
Total Cases

6,586,726
Recovered Cases
(54.7%)
4,905,286
Active Cases
(40.7%)

ASEAN+3 Coronavirus Cases						
	295,055 Total Cases					
206,774		10,797				
Recovered Cases		Deaths				
(70.1%)		(3.7%)				
	77,484					
	Active Cases					
	(26.3%)					

Plus-3 Coronavirus Cases							
	118,458 Total Cases						
108,833 Recovered Cases (91.9%)		5,910 Deaths (5.0%)					
	3,715 Active Cases (3.1%)						

ASEAN C	ASEAN Coronavirus Cases							
	176,597 Total Cases							
97,941 Recovered Cases		4,887 Deaths						
(55.5%)	73,769 Active Cases (41.8%)	(2.8%)						

Statistics

- As the pandemic continues to accelerate, worldwide confirmed cases <u>surpassed 12 million</u>, with almost 550,000 confirmed deaths. The United States still registers the highest number of daily cases, followed by Brazil and India.
- <u>4,789 new cases</u> were reported across the **ASEAN+3 region** yesterday, the <u>highest regional</u> <u>daily tally since mid-February</u>.
- **Indonesia** reported a <u>daily high of 1,853 new cases</u>, for a total of more than 68,000 cases. The death toll stands at 3,359.
- The Philippines reported a <u>daily record of 2,486 new cases</u>. In total, more than 50,000 cases have been confirmed with 1,314 deaths.
- **Hong Kong's** recent outbreak seems to worsen as it reported another 24 new cases, including 19 locally transmitted after almost three weeks of no local infections.
- In the **United States**, <u>more than 3 million cases</u> have now been confirmed, with more than 58,000 new cases reported yesterday.
- **Mexico** recorded its <u>largest daily increase with 6,995 new cases</u>, for a total of more than 275,000 cases. Mexico has reported almost 32,800 deaths, surpassing Spain and France to become the <u>country with the fifth deadliest outbreak</u>.

News

- In **Korea**, as cases linked to religious gatherings have again given rise to new clusters, gatherings at churches other than regular worship services will be banned from Friday. In addition, a QR-code based entry registration log will be implemented for churches.
- A <u>change in visa rules for foreign students</u> in the <u>United States</u> will likely make it impossible for international students to take classes fully online in the fall semester, even as many US colleges are trying to adjust to the challenges of safely resuming classes amid the pandemic.



COVID Monitor

Overview of Confirmed COVID-19 Cases

Data as of 8/7/2020

Economy	Total	Cases per 1M	New	New Cases per	New Cases	ΔNew	Δ% New	Total	New	Fatality	Total	Recovery	Active
Loonomy	Cases	Population	Cases	1M Pop.	(7-day avg) ¹	Cases	Cases	Deaths	Deaths	Rate (%)	Recovered	Rate (%) ²	Cases
Global	12,041,480		211,878			2,372	1.8	549,468	5,305	4.6	6,586,726	54.7	4,905,286
ASEAN+3	295,055		4,789		مسسام	1,518	1.6	10,797	58	3.7	206,774	70.1	77,484
Plus-3	118,458		288		Λ	-10	0.2	5,910	3	5.0	108,833	91.9	3,715
ASEAN	176,597		4,501			1,528	2.6	4,887	55	2.8	97,941	55.5	73,769
China	83,581	60	9	0.0	Λ	-5	0.0	4,634	0	5.5	78,590	94.0	357
Hong Kong, China	1,323	173	24	3.1		10	1.8	7	0	0.5	1,167	88.2	149
Japan	20,261	161	206	1.6	^_	-1	1.0	982	1	4.8	17,057	84.2	2,222
Korea	13,293	255	49	0.9	_^	-14	0.4	287	2	2.2	12,019	90.4	987
Indonesia	68,079	252	1,853	6.9		585	2.8	3,359	50	4.9	31,585	46.4	33,135
Malaysia	8,677	261	3	0.1		-3	0.0	121	0	1.4	8,486	97.8	70
Philippines	50,359	458	2,486	22.6		946	5.2	1,314	5	2.6	12,588	25.0	36,457
Singapore	45,298	7,944	158	27.7		1	0.4	26	0	0.1	41,323	91.2	3,949
Thailand	3,197	47	0	0.0		-2	0.0	58	0	1.8	3,074	96.2	65
Brunei Darussalam	141	313	0	0.0		0	0.0	3	0	2.1	138	97.9	0
Cambodia	141	8	0	0.0		0	0.0	0	0	0.0	131	92.9	10
Lao PDR	19	3	0	0.0	M	0	0.0	0	0	0.0	19	100.0	0
Myanmar	317	6	1	0.0	^	1	0.3	6	0	1.9	250	78.9	61
Vietnam	369	4	0	0.0	~^^~	0	0.0	0	0	0.0	347	94.0	22
Belgium	62,123	5,394	65	5.6		65	0.1	9,776	2	15.7	17,138	27.6	35,209
France	197,089	3,032	0	0.0	^	-341	-0.1	29,847	0	15.1	72,133	36.6	94,817
Germany	198,699	2,395	356	4.3		77	0.2	9,046	14	4.6	183,153	92.2	6,500
Italy	242,149	4,020	193	3.2		56	0.1	34,914	15	14.4	193,640	80.0	13,595
Netherlands	50,746	2,937	52	3.0		15	0.1	6,135	3	12.1	-	-	-
Spain	252,513	5,388	383	8.2		42	0.2	28,752	4	11.4	150,376	59.6	53,521
Switzerland	32,498	3,758	129	14.9		75	0.4	1,966	0	6.0	29,400	90.5	1,132
United Kingdom	288,511	4,290	637	9.5		53	0.2	44,602	126	15.5	-	-	-
Brazil	1,713,160	8,105	44,571	210.9		-734	2.7	67,964	1,223	4.0	1,139,844	66.5	505,352
Canada	108,334	2,865	311	8.2		103	0.3	8,786	21	8.1	71,805	66.3	27,743
Chile	303,083	15,576	2,064	106.1		-398	0.7	6,573	139	2.2	271,741	89.7	24,769
Mexico	275,003	2,164	6,995	55.0		737	2.6	32,796	782	11.9	214,316	77.9	27,891
Peru	312,911	9,533	3,633	110.7		58	1.2	11,133	181	3.6	204,748	65.4	97,030
United States	3,045,494	9,199	58,560	176.9		-1,326	2.0	132,128	818	4.3	953,420	31.3	1,959,946
Australia	9,056	349	170	6.5		39	1.9	106	0	1.2	7,573	83.6	1,377
India	767,296	560	24,879	18.2		2,126	3.4	21,129	487	2.8	476,378	62.1	269,789
Iran	248,379	2,952	2,691	32.0	~~	54	1.1	12,084	153	4.9	209,463	84.3	26,832
Russia	699,749	4,773	6,534	44.6		171	0.9	10,650	172	1.5	471,718	67.4	217,381
Saudi Arabia	220,144	6,333	3,036	87.3		-356	1.4	2,059	42	0.9	158,050	71.8	60,035
Turkey	208,938	2,486	1,041	12.4		-12	0.5	5,282	22	2.5	187,511	89.7	16,145

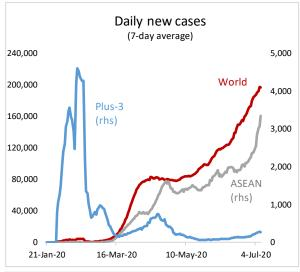
Source: Haver Analytics, sourced from John Hopkins University; AMRO staff calculations.

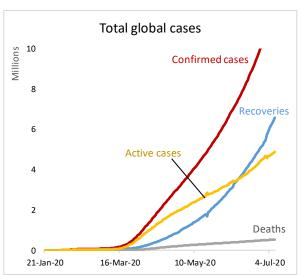
Notes: New cases since previous day. \(\Delta \) refers to percentage change since previous day. Fatality rate measured as deaths per confirmed infections. 1/ Since January 31, 2020.

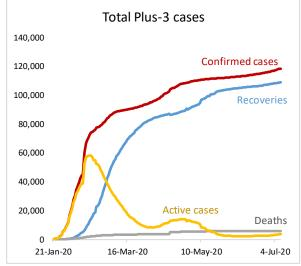
2/ Recovery rate is a proxy for the stage of the cycle.

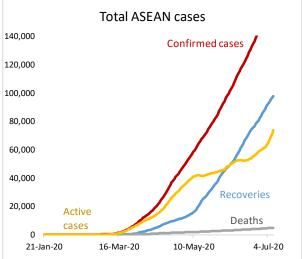


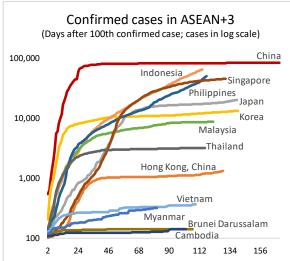
COVID Monitor

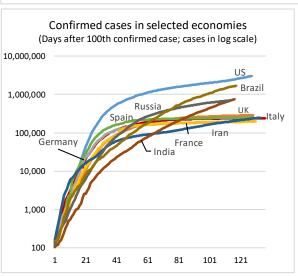












 $Source: Haver\ Analytics, sourced\ from\ John\ Hopkins\ University; AMRO\ staff\ calculations.$