

COVID Monitor

Tuesday, July 21, 2020

Global Coronavirus Cases

14,703,293
Total Cases

8,290,431
Recovered Cases
(56.4%)

5,802,975
Active Cases
(39.5%)

ASEAN+3 Coronavirus Cases							
343,043 Total Cases							
12,219							
Deaths (3.6%)							
03							
ases 6)							

Plus-3 Coronavirus Cases							
124,790 Total Cases							
112,219 Recovered Cases (89.9%)	5,928 Deaths (4.8%)						
6,64 Active C (5.3%	ases						

ASEAN C	ASEAN Coronavirus Cases							
	218,253 Total Cases							
127,002 Recovered Cases (58.2%)	3	6,291 Deaths (2.9%)						
	84,960 Active Cases (38.9%)							

Statistics

- Worldwide confirmed cases stood at 14.7 million yesterday, with more than 609,000 fatalities. The United States and Brazil accounted for about 40 percent of yesterday's global new cases.
- In the **ASEAN+3**, <u>around 3,600 new infections were recorded yesterday</u>, slightly lower than the previous day's tally.
- New cases in Hong Kong dropped to 73 yesterday, after the highest single-day increase of the previous day. This follows the government's announcement of new social distancing measures.
- Japan saw more than 400 new cases yesterday, slightly lower than its weekend daily figures.
 Tokyo likewise saw new infections declining for the third-straight day yesterday, when it recorded 168 new cases.
- Indonesia reported its second-highest daily deaths yesterday, after 96 fatalities. It also saw 1,693 new infections, bringing the country's total tally to more than 88,000. This is the highest in the ASEAN+3 region.
- New cases in the **Philippines** surpassed 1,400 yesterday, <u>its sixth-straight day of reporting more than a thousand infections.</u> This brings its total cases to 68,898.
- **India** yesterday recorded <u>37,132 new infections</u> throughout the country. Total confirmed cases stood at 1.2 million, with deaths approaching 30,000.

News

- Malaysia is reportedly planning to implement the mandatory wearing of masks in public locations. Authorities are currently finalizing the rules for implementation. Elsewhere, Hong Kong, France, and Australia's Melbourne have also required the wearing of masks in public places.
- Australia has <u>extended its stimulus spending into next year</u>, bringing its total stimulus package to around USD 60 billion in order to support income and employment.



COVID Monitor

Overview of Confirmed COVID-19 Cases

Data as of 20/7/2020

Economy	Total	Cases per 1M	New	New Cases	New Cases	ΔNew	Δ% New	Total	New	Fatality	Total	Recovery	Active
Economy	Cases	Population	Cases	per 1M Pop.	(7-day avg) ¹	Cases	Cases	Deaths	Deaths	Rate (%)	Recovered	Rate (%) ²	Cases
Global	14,703,293		195,802			-23,000	1.3	609,887	3,714	4.1	8,290,431	56.4	5,802,975
ASEAN+3	343,043		3,585		1	-1,010	1.1	12,219	102	3.6	239,221	69.7	91,603
Plus-3	124,790		305		^	-221	0.2	5,928	2	4.8	112,219	89.9	6,643
ASEAN	218,253		3,280		<u>^</u>	-789	1.5	6,291	100	2.9	127,002	58.2	84,960
China	83,613	60			A			4,634	0	5.5	78,719	94.1	260
Hong Kong, China	1,655	217					-	10	0	0.6	1,254	75.8	391
Japan	25,706	204	260	2.1		-240	1.0	988	2	3.8	19,603	76.3	5,115
Korea	13,816	265	45	0.9	$\overline{}$	19	0.3	296	0	2.1	12,643	91.5	877
Norca	10,010	203		0.5			0.5	230		2.12	12,0.5	31.3	0,,
Indonesia	88,214	327	1,693	6.3		54	2.0	4,239	96	4.8	46,977	53.3	36,998
Malaysia	8,800	265	21	0.6	^~	6	0.2	123	0	1.4	8,555	97.2	122
Philippines	68,898	626	1,442	13.1		-710	2.1	1,835	4	2.7	23,072	33.5	43,991
Singapore	48,035	8,424	123	21.6		-134	0.3	27	0	0.1	44,371	92.4	3,637
Thailand	3,250	48	0	0.0		-4	0.0	58	0	1.8	3,096	95.3	96
Brunei Darussalam	141	313	0	0.0		0	0.0	3	0	2.1	138	97.9	0
Cambodia	171	10	0	0.0		0	0.0	0	0	0.0	136	79.5	35
Lao PDR	19	3	0	0.0		0	0.0	0	0	0.0	19	100.0	0
Myanmar	341	6	0	0.0		-1	0.0	6	0	1.8	278	81.5	57
Vietnam	384	4	1	0.0	_/\	0	0.3	0	0	0.0	360	93.8	24
Belgium	64,094	5,565	388	33.7		388	0.6	9,805	5	15.3	17,321	27.0	36,968
France	203,242	3,303	300	33.7		300	0.0	30,069	20	14.8	72,408	35.6	100,765
Germany	203,242	2,450	590	7.1		281	0.3	9,094	20	4.5	188,070	92.5	6,161
Italy	244,624	4,061	190	3.2		-28	0.3	35,058	13	14.3	197,162	80.6	12,404
Netherlands	52,142	3,017	187	10.8		41	0.4	6,157	0	11.8	-	-	-
Spain	264,836	5,651	4,581	97.7		4,581	1.8	28,752	2	10.9	150,376	56.8	53,521
Switzerland	33,634	3,890	43	5.0		-56	0.1	1,971	2	5.9	30,300	90.1	1,363
United Kingdom	296,944	4,415	586	8.7		-140	0.2	45,397	12	15.3	-	-	-,
Brazil	2,118,646	10,023	20,257	95.8		-3,272	1.0	80,120	632	3.8	1,514,300	71.5	524,226
Canada	112,938	2,987	770	20.4		477	0.7	8,902	6	7.9	98,975	87.6	5,061
Chile	330,930	17,007	-	-		-	-	8,503	0	2.6	301,794	91.2	20,633
Mexico	349,396	2,749	5,172	40.7		-139	1.5	39,485	301	11.3	271,239	77.6	38,672
Peru	353,590	10,772	-	-		-	-	13,187	0	3.7	245,081	69.3	95,322
United States	3,816,888	11,530	56,325	170.1		-4,912	1.5	140,713	370	3.7	1,160,087	30.4	2,516,088
Australia	12,428	478	359	13.8		92	3.0	126	3	1.0	8,398	67.6	3,904
India	1,155,338	844	37,132	27.1		-3,293	3.3	28,082	585	2.4	724,578	62.7	402,678
Iran	276,202	3,282	2,414	28.7		232	0.9	14,405	217	5.2	240,087	86.9	21,710
Russia	776,212	5,294	5,901	40.2		-195	0.8	12,408	85	1.6	552,644	71.2	211,160
Saudi Arabia	253,349	7,288	2,429	69.9		-75	1.0	2,523	37	1.0	203,259	80.2	47,567
Turkey	220,572	2,625	931	11.1		7	0.4	5,508	17	2.5	203,002	92.0	12,062

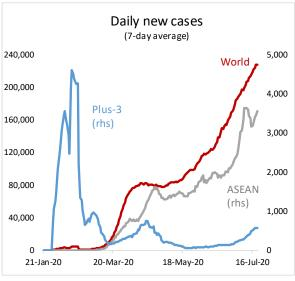
 $Source: Haver\ Analytics, sourced\ from\ John\ Hopkins\ University; AMRO\ staff\ calculations$

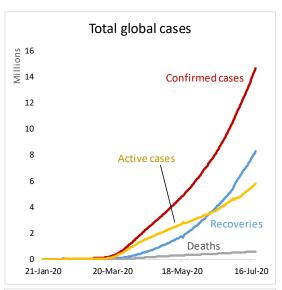
Notes: New cases since previous day. $\Delta\%$ refers to percentage change since previous day. Fatality rate measured as deaths per confirmed infections. 1/ Since January 31, 2020.

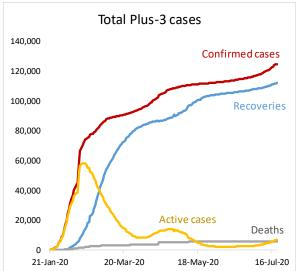
 $^{^{\}rm 2}/$ Recovery rate is a proxy for the stage of the cycle.

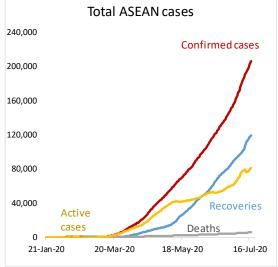


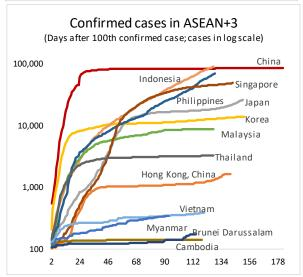
COVID Monitor

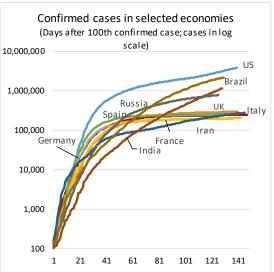












 $Source: Haver\ Analytics, sourced\ from\ John\ Hopkins\ University; AMRO\ staff\ calculations.$