

COVID Monitor

Wednesday, July 22, 2020

14,947,247
Total Cases

8,466,977
Recovered Cases
(56.6%)

5,863,827
Active Cases
(39.2%)

virus Cases
846 Cases
12,303
Deaths
(3.5%)
931
Cases
0%)

Plus-3 Coronavirus Cases								
125,610 Total Cases								
112,672 Recovered Cases (89.7%)	5,929 Deaths (4.7%)							
7,00 Active C (5.6%	ases							

ASEAN Coronavirus Cases									
222,236 Total Cases									
128,940 Recovered Cases (58.0%)	6,374 Deaths (2.9%)								
86,9 Active (39.1	Cases								

Statistics

- **Worldwide** confirmed cases <u>were close to approaching 15 million as of yesterday</u>, with around 616,000 fatalities.
- In the **ASEAN+3**, around 4,800 new infections were recorded yesterday, higher than the previous day's tally by around 1,200 cases.
- New cases in **Hong Kong** <u>dropped further to 61 yesterday</u>, of which 58 are locally transmitted. This is the second-straight day of decline after tighter social distancing rules.
- Japan saw 407 new cases yesterday, more than half of which originated from Tokyo. The rise
 in the latter's daily infections has prompted the government to exclude it from a national
 campaign promoting domestic tourism.
- **Indonesia** saw 1,655 new infections yesterday, <u>bringing its total confirmed cases close to 90,000</u>. The death toll increased to 4,320, after 81 more fatalities were also recorded.
- The Philippines <u>surpassed the 70-thousand mark for confirmed cases</u> yesterday, after at least 1,800 more people were found to be infected. The president has threatened to arrest anyone who violates social distancing measures.

News

- **Japan** yesterday <u>raised its travel advisory to Level 3</u>, the second-highest level, for 16 more <u>economies</u>. These are mostly from Africa and South America, amidst concerns over the continuing spread of infection in these areas.
- Leaders of the European Union yesterday agreed on a "historic" recovery deal worth EUR 750 billion for their economies, after nearly five days of negotiations. The emergency fund will reportedly provide EUR 390 billion worth of grants and EUR 360 billion of low-interest loans to members.
- The Civil Aviation Administration of China is now requiring all passengers of China-bound flights to provide negative COVID-19 test results before boarding. Additionally, nucleic acid tests must be completed within five days of embarkation.



COVID Monitor

Overview of Confirmed COVID-19 Cases

Data as of 21/7/2020

Economy	Total	Cases per 1M	New	New Cases	New Cases	ΔNew	Δ% New	Total	New	Fatality	Total	Recovery	Active
,	Cases	Population	Cases	per 1M Pop.	(7-day avg) ¹	Cases	Cases	Deaths	Deaths	Rate (%)	Recovered	Rate (%) ²	Cases
Global	14,947,247		239,468			39,180	1.6	616,443	6,549	4.1	8,466,977	56.6	5,863,827
ASEAN+3	347,846		4,803			1,218	1.4	12,303	84	3.5	241,612	69.5	93,931
Plus-3	125,610		820		~ <u>_</u>	515	0.7	5,929	1	4.7	112,672	89.7	7,009
ASEAN	222,236		3,983			703	1.8	6,374	83	2.9	128,940	58.0	86,922
China	83,613	60	-	-	^	-	-	4,634	0	5.5	78,719	94.1	260
Hong Kong, China	1,655	217	-	-		-	-	10	0	0.6	1,254	75.8	391
Japan	26,463	210	-	-	-	-	-	988	0	3.7	20,001	75.6	5,474
Korea	13,879	267	63	1.2	_^	18	0.5	297	1	2.1	12,698	91.5	884
Indonesia	89,869	333	1,655	6.1		-38	1.9	4,320	81	4.8	48,466	53.9	37.083
Malaysia	8,815	265	15	0.5	- Chan	-6	0.2	123	0	1.4	8,562	97.1	130
Philippines	70,764	643	1,866	17.0	_ ~	424	2.7	1,837	2	2.6	23,281	32.9	45,646
Singapore	48,434	8,494	399	70.0		276	0.8	27	0	0.1	44,584	92.1	3,823
Thailand	3,255	48	5	0.1		5	0.2	58	0	1.8	3,105	95.4	92
	-,										,		
Brunei Darussalam	141	313	0	0.0		0	0.0	3	0	2.1	138	97.9	0
Cambodia	197	12	26	1.6		26	15.2	0	0	0.0	140	71.1	57
Lao PDR	19	3	0	0.0		0	0.0	0	0	0.0	19	100.0	0
Myanmar	341	6	0	0.0		0	0.0	6	0	1.8	280	82.1	55
Vietnam	401	4	17	0.2		16	4.4	0	0	0.0	365	91.0	36
Rolgium	64,258	5,579	164	14.2	_	-224	0.3	9,805	0	15.3	17,330	27.0	37.123
Belgium France	203,696	3,134	104	14.2		-224	0.5	30,069	0	14.8	72,408	35.5	101,219
Germany	203,090	2,455	392	4.7		-198	0.2	9,099	5	4.5	188,221	92.4	6,397
Italy	244,752		128	2.1		-62	0.2	35,073	15	14.3	197,431	80.7	12,248
Netherlands	52,307	4,063 3,027	165	9.5		-02	0.1	6,157	0	11.8	197,431	- 00.7	12,240
Spain	266,194	5,680	1,358	29.0		-3,223	0.5	28,752	2	10.8	150,376	56.5	53,521
Switzerland	33,742	3,902	1,336	12.5		-5,225 65	0.3	1,972	1	5.8	30,300	89.8	1,470
United Kingdom	297,389	4,422	445	6.6		-141	0.3	45,507	110	15.3	30,300	03.0	1,470
Onited Kingdom	237,383	4,422	443	0.0	_ ~	-141	0.1	43,307	110	13.3	-		
Brazil	2,159,654	10,217	41,008	194.0		20,751	1.9	81,487	1,367	3.8	1,555,339	72.0	522,828
Canada	113,460	3,000	535	14.1		-222	0.5	8,908	6	7.9	99,235	87.5	5,317
Chile	334,683	17,200	-	-		-	-	8,677	174	2.6	306,816	91.7	19,190
Mexico	356,255	2,803	6,859	54.0		1,687	2.0	40,400	915	11.3	271,239	76.1	48,448
Peru	362,087	11,031	-	-		-	-	13,579	392	3.8	248,746	68.7	99,762
United States	3,885,605	11,737	68,717	207.6		12,392	1.8	141,802	1,089	3.6	1,182,018	30.4	2,561,785
Australia	12,894	496	466	17.9	_~	107	3.7	128	2	1.0	8,545	66.3	4,221
India	1,192,915	871	37,740	27.6		771	3.3	28,732	650	2.4	753,050	63.1	411,133
Iran	278,827	3,313	2,625	31.2		211	1.0	14,634	229	5.2	242,351	86.9	21,842
Russia	782,040	5,334	5,828	39.7		-73	0.8	12,561	153	1.6	561,397	71.8	208,082
Saudi Arabia	255,825	7,359	2,476	71.2		47	1.0	2,557	34	1.0	207,259	81.0	46,009
South Africa	381,798	6,393	8,170	136.8		-1,130	2.2	5,368	195	1.4	208,144	54.5	168,286

Source: Haver Analytics, sourced from John Hopkins University; AMRO staff calculations.

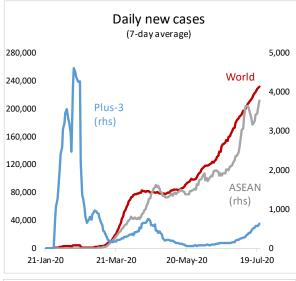
Notes: New cases since previous day. \(\Delta \) refers to percentage change since previous day. Fatality rate measured as deaths per confirmed infections.

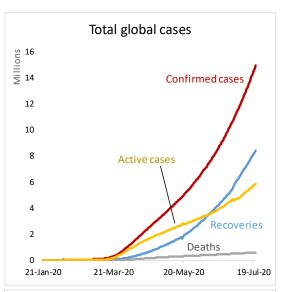
1/ Since January 31, 2020.

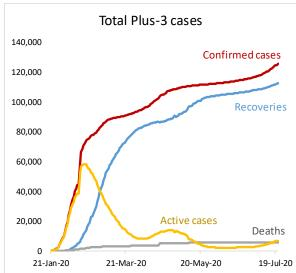
2/ Recovery rate is a proxy for the stage of the cycle.

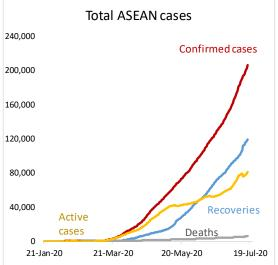


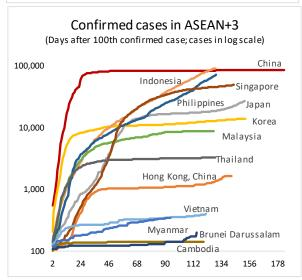
COVID Monitor

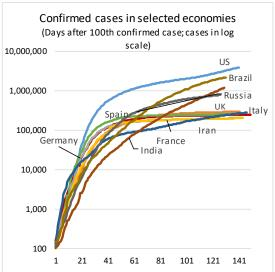












 $Source: Haver\ Analytics, sourced\ from\ John\ Hopkins\ University; AMRO\ staff\ calculations.$