

COVID Monitor

Tuesday, August 18, 2020

| Global Coronavirus Cases | | | | | | | |
|--|-----------------------------|--|--|--|--|--|--|
| 21,881,858 Total Cases | | | | | | | |
| 13,888,301 Recovered Cases (63.5%) | 774,034 Deaths (3.5%) | | | | | | |
| 7,219 Active (33.0 | Cases | | | | | | |

| ASEAN+3 Coronavirus Cases | | | | | | | |
|---------------------------------------|----------------------------|--|--|--|--|--|--|
| 537,941 Total Cases | | | | | | | |
| 411,593 Recovered Cases (76.5%) | 15,253 Deaths (2.8%) | | | | | | |
| 111, Active (20. | 095 Cases | | | | | | |

| Plus-3 Coronavirus Cases | | | | | | | |
|--------------------------|--------------|--|--|--|--|--|--|
| 161,873 Total Cases | | | | | | | |
| 138,762 | 6,121 | | | | | | |
| Recovered Cases | Deaths | | | | | | |
| (85.7%) | (3.8%) | | | | | | |
| | 16,990 | | | | | | |
| / | Active Cases | | | | | | |
| | (10.5%) | | | | | | |
| | (10.570) | | | | | | |

| ASEAN Coronavirus Cases | | | | | | | |
|---------------------------------------|-----------------------------------|---------------------------|--|--|--|--|--|
| 376,068 Total Cases | | | | | | | |
| 272,831 Recovered Cases (72.5%) | | 9,132 Deaths (2.4%) | | | | | |
| | 94,105 Active Cases (25.0%) | | | | | | |

Statistics

- **Worldwide** confirmed cases <u>stood at 21.9 million yesterday</u>, while fatalities surpassed 774,000.
- The **ASEAN+3 region** yesterday saw more than 6,100 new infections, slightly lower than the previous day's figure.
- **Hong Kong** recorded 44 new infections yesterday, <u>bringing its total cases to above 4,500</u>. Yesterday's daily figure declined from the previous day's tally of 74 new infections.
- New cases in **Korea** increased to 246 yesterday, higher than the previous day's tally. Recent new infections have been linked to a church, Sarang Jeil, and its members.
- New cases in **the Philippines** <u>surpassed 3,000 yesterday</u>, pushing its total confirmed cases to almost 165,000. Nonetheless, the government last night <u>eased its restrictions on the capital</u> and four other nearby provinces.
- Indonesia saw 1,821 additional cases yesterday, <u>slightly easing from four-straight days of above 2,000 daily new infections</u>. Total confirmed cases have surpassed 141,000, with more than 6,200 deaths.
- New Zealand saw 13 additional cases yesterday, <u>bringing the country's total cases to 1,293</u>.
 90 individuals are currently considered as active cases, of which <u>69 have been linked to the</u> Auckland cluster.

News

- China granted its first COVID-19 vaccine patent yesterday, according to state media reports.
 The vaccine, called Ad5-nCOV, is by Chinese biopharmaceutical firm CanSino Biologics.
 Registration records show that the vaccine is in late-stage trials in Russia, and future trials are reportedly scheduled for Mexico and Saudi Arabia.
- Authorities in the Philippines yesterday announced that clinical trials have begun for antiviral drug Avigan, a potential treatment for COVID-19. Trials for the drug, developed by Japan's Fujifilm Holdings, will take 90 days, and currently involve four local hospitals.
- **Hong Kong** authorities yesterday <u>extended its social distancing measures for another week.</u>
 Dining in restaurants remains prohibited after 6 in the evening, while the wearing of masks is also still mandatory.



COVID Monitor

Overview of Confirmed COVID-19 Cases

Data as of 17/8/2020

| Faanamy | Total | Cases per 1M | New | New Cases | New Cases | ΔNew | Δ% New | Total | New | Fatality | Total | Recovery | Active |
|-------------------|------------|--------------|---------|-------------|--------------------------|--------|--------|---------|--------|----------|------------|-----------------------|-----------|
| Economy | Cases | Population | Cases | per 1M Pop. | (7-day avg) ¹ | Cases | Cases | Deaths | Deaths | Rate (%) | Recovered | Rate (%) ² | Cases |
| Global | 21,881,858 | | 209,672 | | | -2,815 | 1.0 | 774,034 | 2,971 | 3.5 | 13,888,301 | 63.5 | 7,219,523 |
| ASEAN+3 | 537,941 | | 6,120 | | A | -739 | 1.2 | 15,253 | 84 | 2.8 | 411,593 | 76.5 | 111,095 |
| Plus-3 | 161,873 | | 955 | | A | -361 | 0.6 | 6,121 | 10 | 3.8 | 138,762 | 85.7 | 16,990 |
| ASEAN | 376,068 | | 5,165 | | <u> </u> | -378 | 1.4 | 9,132 | 74 | 2.4 | 272,831 | 72.5 | 94,105 |
| | | | | | | | | | | | | | |
| China | 84,871 | 60 | 22 | 0.0 | ^ | 0 | 0.0 | 4,634 | 0 | 5.5 | 79,638 | 93.8 | 599 |
| Hong Kong, China | 4,524 | 593 | 44 | 5.8 | _~_^ | -30 | 1.0 | 69 | 0 | 1.5 | 3,599 | 79.6 | 856 |
| Japan | 56,717 | 451 | 643 | 5.1 | | -380 | 1.1 | 1,112 | 9 | 2.0 | 41,591 | 73.3 | 14,014 |
| Korea | 15,761 | 303 | 246 | 4.7 | _/\ | 49 | 1.6 | 306 | 1 | 1.9 | 13,934 | 88.4 | 1,521 |
| | | | | | | | | | | | | | |
| Indonesia | 141,370 | 524 | 1,821 | 6.7 | | -260 | 1.3 | 6,207 | 57 | 4.4 | 94,458 | 66.8 | 40,705 |
| Malaysia | 9,212 | 277 | 12 | 0.4 | _^~~_ | -13 | 0.1 | 125 | 0 | 1.4 | 8,876 | 96.4 | 211 |
| Philippines | 164,474 | 1,495 | 3,221 | 29.3 | | -114 | 2.0 | 2,681 | 16 | 1.6 | 112,759 | 68.6 | 49,034 |
| Singapore | 55,838 | 9,793 | 91 | 16.0 | | 5 | 0.2 | 27 | 0 | 0.0 | 52,350 | 93.8 | 3,461 |
| Thailand | 3,378 | 50 | 0 | 0.0 | | -2 | 0.0 | 58 | 0 | 1.7 | 3,194 | 94.6 | 126 |
| | | | | | | | | | | | | | |
| Brunei Darussalam | 142 | 315 | 0 | 0.0 | <u> </u> | 0 | 0.0 | 3 | 0 | 2.1 | 139 | 97.9 | 0 |
| Cambodia | 273 | 16 | 0 | 0.0 | ~~ | 0 | 0.0 | 0 | 0 | 0.0 | 238 | 87.2 | 35 |
| Lao PDR | 22 | 3 | 0 | 0.0 | | 0 | 0.0 | 0 | 0 | 0.0 | 19 | 86.4 | 3 |
| Myanmar | 376 | 7 | 1 | 0.0 | /\ | 0 | 0.3 | 6 | 0 | 1.6 | 331 | 88.0 | 39 |
| Vietnam | 983 | 10 | 19 | 0.2 | ^ | 6 | 2.0 | 25 | 1 | 2.5 | 467 | 47.5 | 491 |
| | | | | | | | | | | | | | |
| Belgium | 78,534 | 6,819 | 211 | 18.3 | | -243 | 0.3 | 9,944 | 5 | 12.7 | 18,003 | 22.9 | 50,587 |
| France | 242,650 | 3,733 | 3,305 | 50.9 | | 3,305 | 1.4 | 30,302 | 23 | 12.5 | 72,408 | 29.8 | 139,940 |
| Germany | 226,700 | 2,732 | 1,693 | 20.4 | | 1,174 | 0.8 | 9,236 | 1 | 4.1 | 202,249 | 89.2 | 15,215 |
| Italy | 254,235 | 4,221 | 320 | 5.3 | | -157 | 0.1 | 35,400 | 4 | 13.9 | 203,968 | 80.2 | 14,867 |
| Netherlands | 64,980 | 3,760 | 512 | 29.6 | | -67 | 0.8 | 6,194 | | 9.5 | - | - | - |
| Spain | 359,082 | 7,662 | 16,269 | 347.1 | | 16,269 | 4.7 | 28,752 | 29 | 8.0 | 150,376 | 41.9 | 53,521 |
| Switzerland | 38,252 | 4,424 | 128 | 14.8 | | -72 | 0.3 | 1,991 | - | 5.2 | 33,300 | 87.1 | 2,961 |
| United Kingdom | 321,064 | 4,774 | 721 | 10.7 | | -390 | 0.2 | 46,791 | - | 14.6 | - | - | - |
| D 11 | 2 250 570 | 45.004 | 40.070 | 04.7 | | 2.722 | 0.5 | 100 506 | | 2.2 | 2 500 000 | 20.2 | 554.054 |
| Brazil | 3,359,570 | 15,894 | 19,373 | 91.7 | | -3,728 | 0.6 | 108,536 | 684 | 3.2 | 2,699,080 | 80.3 | 551,954 |
| Canada | 124,218 | 3,285 | 214 | 5.7 | | 35 | 0.2 | 9,075 | 1 | 7.3 | 110,433 | 88.9 | 4,710 |
| Chile | 387,502 | 19,915 | 1,556 | 80.0 | | -488 | 0.4 | 10,513 | 61 | 2.7 | 360,385 | 93.0 | 16,604 |
| Mexico | 525,733 | 4,137 | 3,571 | 28.1 | | -877 | 0.7 | 57,023 | 266 | 10.8 | 430,840 | 82.0 | 37,870 |
| Peru | 535,946 | 16,328 | 10,143 | 309.0 | | 636 | 1.9 | 26,281 | 206 | 4.9 | 370,717 | 69.2 | 138,948 |
| United States | 5,410,174 | 16,342 | 34,260 | 103.5 | _~~ | -7,470 | 0.6 | 170,146 | 445 | 3.1 | 1,865,580 | 34.5 | 3,374,448 |
| Australia | 22.772 | 015 | 215 | 0.3 | A A | F.C. | 0.0 | 420 | 17 | 1.0 | 14.530 | C1 1 | 0.700 |
| Australia | 23,773 | 915 | 215 | 8.3 | ~~~ | -56 | 0.9 | 438 | 17 | 1.8 | 14,536 | 61.1 | 8,799 |
| India | 2,702,681 | 1,973 | 55,018 | 40.2 | 1 | -2,693 | 2.1 | 51,797 | 876 | 1.9 | 1,977,671 | 73.2 | 673,213 |
| Iran | 345,450 | 4,105 | 2,247 | 26.7 | | 114 | 0.7 | 19,804 | 165 | 5.7 | 299,157 | 86.6 | 26,489 |
| Russia | 925,558 | 6,313 | 4,839 | 33.0 | | -72 | 0.5 | 15,707 | 54 | 1.7 | 734,573 | 79.4 | 175,278 |
| Saudi Arabia | 299,914 | 8,627 | 1,372 | 39.5 | | 145 | 0.5 | 3,436 | 28 | 1.1 | 268,385 | 89.5 | 28,093 |
| South Africa | 589,886 | 9,878 | 2,541 | 42.5 | | -1,151 | 0.4 | 11,982 | 143 | 2.0 | 477,671 | 81.0 | 100,233 |

Source: Haver Analytics, sourced from John Hopkins University; AMRO staff calculations.

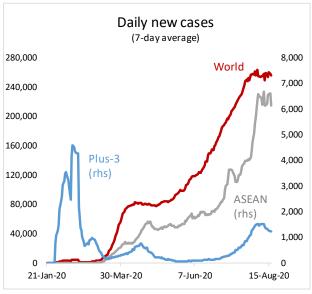
Notes: New cases since previous day. $\Delta\%$ refers to percentage change since previous day. Fatality rate measured as deaths per confirmed infections.

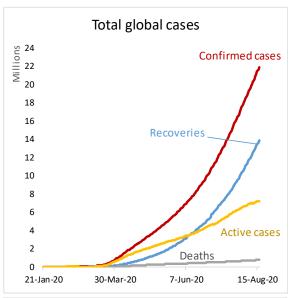
^{1/} Since January 31, 2020.

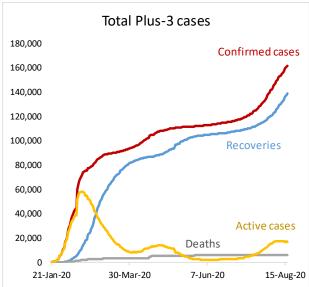
^{2/} Recovery rate is a proxy for the stage of the cycle.

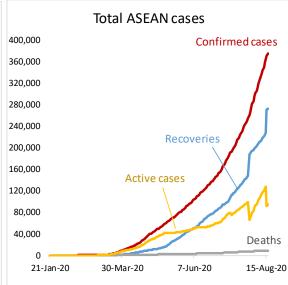


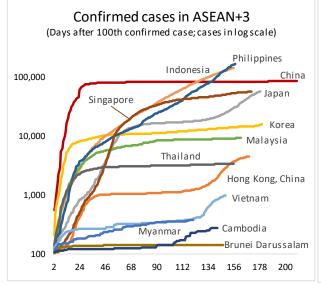
COVID Monitor

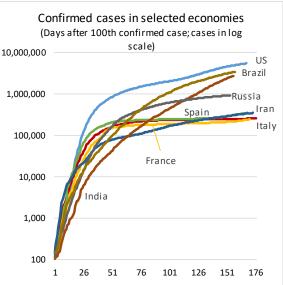












 $Source: Haver\ Analytics, sourced\ from\ John\ Hopkins\ University; AMRO\ staff\ calculations.$