

COVID Monitor

Wednesday, August 12, 2020

Global Coronavirus Cases						
	20,284,882 Total Cases					
12,585,473 Recovered Cases (62.0%)		741,126 Deaths (3.7%)				
	6,958,283 Active Cases (34.3%)					

ASEAN+3 Coronavirus Cases					
491,7 Total C					
345,699 Recovered Cases (70.3%)	14,427 Deaths (2.9%)				
131,5 Active 0 (26.8:	Cases				

Plus-3 Coronavirus Cases							
153,928 Total Cases							
130,316 Recovered Cases (84.7%)	6,056 Deaths (3.9%)						
17,5 Active C (11.4)	Cases						

ASEAN Coronavirus Cases						
	337,777 Total Cases					
215,383 Recovered Cases (63.8%)	8,371 Deaths (2.5%)					
	114,023 active Cases (33.8%)					

Statistics

- Worldwide confirmed cases stood at 20.3 million yesterday, with at least 741,000 fatalities.
- The **ASEAN+3 region** saw nearly 5,500 new cases yesterday, bringing the region's total confirmed cases closer to half a million.
- **Hong Kong** yesterday saw 33 new cases, of which one was imported, bringing its total to more than 4,180 infections. This daily figure is <u>the lowest single-day increase since mid-July</u>.
- New infections in the Philippines reached <u>around 2,900 yesterday</u>, a significant decline from <u>the previous day's spike</u>. The country's total confirmed tally stood at almost 140,000, while deaths climbed to 2,312 as 18 more fatalities were also recorded yesterday.
- Indonesia reported <u>almost 1,700 new cases yesterday</u>, with Jakarta accounting for more <u>than 450 additional infections</u>. This brings the total confirmed cases to nearly 129,000.
 Fatalities also increased yesterday, with 59 additional deaths.
- Authorities in New Zealand found four infections in a household in South Auckland, all
 members of the same family. These are the first known cases of local transmission in the
 country after more than 100 days.

News

- Russia President Vladimir Putin announced that Russia is the first in the world to grant regulatory approval to a COVID-19 vaccine. The WHO and Russian health authorities are reportedly discussing the possible prequalification process for the newly-approved vaccine, named "Sputnik V" for foreign markets.
- China's Sinovac Biotech yesterday <u>launched a late-stage human trial for a COVID-19 vaccine candidate, involving more than 1,500 patients</u> in **Indonesia**. Sinovac is developing the vaccine, known as CoronaVac, with Indonesian state-owned firm Bio Farma. CoronaVac is currently under a late-stage trial in **Brazil**, involving around 9,000 people.
- Mexico yesterday signed memorandums of understanding with US company Johnson &
 Johnson and two Chinese companies in order to conduct late-stage clinical trials for COVID 19 vaccines in development. Trials are expected to commence between September this year
 and January 2021.
- **Singapore**'s Ministry of Manpower yesterday announced that <u>all worker dormitories</u>, <u>except</u> for those serving as government quarantine facilities, are now clear of COVID-19. The pronouncement now allows more than 300,000 workers to return to work.



COVID Monitor

Overview of Confirmed COVID-19 Cases

Data as of 11/8/2020

Economy	Total	Cases per 1M	New	New Cases	New Cases	ΔNew	Δ% New	Total	New	Fatality	Total	Recovery	Active
LCOHOINY	Cases	Population	Cases	per 1M Pop.	(7-day avg) ¹	Cases	Cases	Deaths	Deaths	Rate (%)	Recovered	Rate (%) ²	Cases
Global	20,284,882		195,258			-32,683	1.0	741,126	4,935	3.7	12,585,473	62.0	6,958,283
ASEAN+3	491,705		5,490		مسسه	-4,109	1.1	14,427	88	2.9	345,699	70.3	131,579
Plus-3	153,928		791		^	-191	0.5	6,056	10	3.9	130,316	84.7	17,556
ASEAN	337,777		4,699			-3,918	1.4	8,371	78	2.5	215,383	63.8	114,023
China	84,731	60	19	0.0	^	-25	0.0	4,634	0	5.5	79,342	93.6	755
Hong Kong, China	4,181	548	33	4.3	_~_^	-36	0.8	59	4	1.4	3,052	73.0	1,070
Japan	50,302	400	685	5.4	٠	-150	1.4	1,058	6	2.1	34,136	67.9	15,108
Korea	14,714	283	54	1.0		20	0.4	305	0	2.1	13,786	93.7	623
Indonesia	128,776	477	1,693	6.3		6	1.3	5,824	59	4.5	83,710	65.0	39,242
Malaysia	9,103	274	. 9	0.3	_^~	-2	0.1	125	0	1.4	8,809	96.8	169
Philippines	139,538	1,268	2,900	26.4	فس	-3,825	2.1	2,312	18	1.7	68,432	49.0	68,794
Singapore	55,353	9,708	61	10.7		-127	0.1	27	0	0.0	50,128	90.6	5,198
Thailand	3,351	49	0	0.0		0	0.0	58	0	1.7	3,163	94.4	130
	-												
Brunei Darussalam	142	315	0	0.0		0	0.0	3	0	2.1	138	97.2	1
Cambodia	268	16	17	1.0	_1	17	6.8	0	0	0.0	220	82.1	48
Lao PDR	20	3	0	0.0		0	0.0	0	0	0.0	19	95.0	1
Myanmar	360	7	0	0.0	_Man	0	0.0	6	0	1.7	313	86.9	41
Vietnam	866	9	19	0.2		13	2.2	16	1	1.8	451	52.1	399
Dolaium	75,008	6,513	388	33.7	<u> </u>	-80	0.5	9,885	6	13.2	17 041	23.8	47,282
Belgium France	226,384	3,483	300	33.7		-80	0.5	30,297	0	13.4	17,841 72,408	32.0	123,773
Germany	219,540	2,646	1,032	12.4		-188	0.5	9,208	5	4.2	198,347	90.3	11,985
Italy	251,237	4,171	412	6.8		153	0.5	35,215	6	14.0	202,461	80.6	13,561
Netherlands	60,940	3,526	882	51.0		184	1.5	6,180	2	10.1	202,461	- 80.0	13,361
Spain	326,612	6,969	3,632	77.5		-4,986	1.5	28,752	5	8.8	150,376	46.0	53,521
Switzerland	36,895	4,267	187	21.6		-4,580 82	0.5	1,990	3	5.4	32,400	87.8	2,505
United Kingdom	313,394	4,660	2	0.0		-816	0.5	46,659	0	14.9	32,400	07.0	2,505
Officea Kinguoffi	313,354	4,000		0.0		-010	0.0	40,033	- 0	14.5	-		
Brazil	3,057,470	14,465	-	-		-	-	101,752	0	3.3	2,449,338	80.1	506,380
Canada	122,389	3,237	336	8.9		-350	0.3	9,038	4	7.4	108,465	88.6	4,886
Chile	376,616	19,355	1,572	80.8		-416	0.4	10,178	39	2.7	349,541	92.8	16,897
Mexico	492,522	3,875	6,686	52.6		1,128	1.4	53,929	926	10.9	397,278	80.7	41,315
Peru	483,133	14,719		-			-	21,276	0	4.4	329,404	68.2	132,453
United States	5,116,731	15,456	46,166	139.5	_~~^	-2,650	0.9	164,234	1,066	3.2	1,714,960	33.5	3,237,537
Australia	22,127	852	414	15.9		98	1.9	352	21	1.6	12,395	56.0	9,380
India	2,329,638	1,701	60,963	44.5		7,362	2.7	46,091	834	2.0	1,639,599	70.4	643,948
Iran	331,189	3,936	2,345	27.9		213	0.7	18,800	184	5.7	288,620	87.1	23,769
Russia	895,691	6,109	4,892	33.4		-189	0.5	15,103	130	1.7	701,796	78.4	178,792
Saudi Arabia	291,468	8,384	1,521	43.8		264	0.5	3,233	34	1.1	255,118	87.5	33,117
South Africa	566,109	9,479	2,511	42.0		-1,228	0.4	10,751	130	1.9	426,125	75.3	129,233

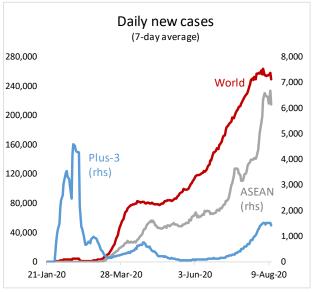
 $Source: Haver\ Analytics, sourced\ from\ John\ Hopkins\ University; AMRO\ staff\ calculations.$

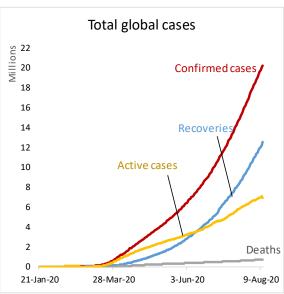
 $Notes: New \ cases \ since \ previous \ day. \ \Delta\% \ refers \ to \ percentage \ change \ since \ previous \ day. \ Fatality \ rate \ measured \ as \ deaths \ per \ confirmed \ infections.$

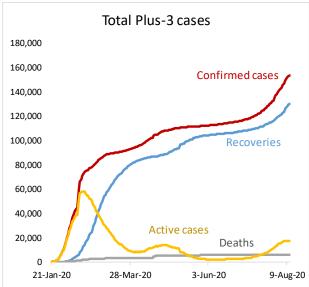
^{1/} Since January 31, 2020. 2/ Recovery rate is a proxy for the stage of the cycle.

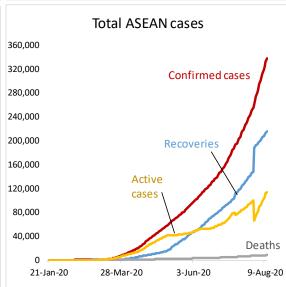


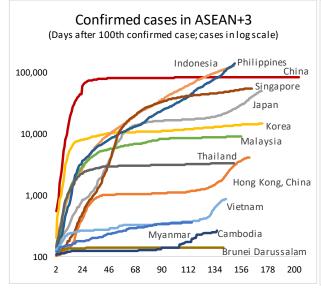
COVID Monitor

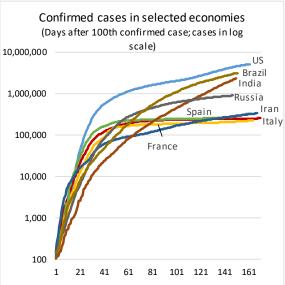












Source: Haver Analytics, sourced from John Hopkins University; AMRO staff calculations.