

COVID Monitor

Tuesday, August 04, 2020

Global Coronavirus Cases						
	18,282,208 Total Cases					
10,913,000		693,694				
Recovered Cases		Deaths				
(59.7%)		(3.8%)				
	6,675,514					
	Active Cases					
	(36.5%)					

ASEAN+3 Coronavirus Cases					
	,819 Cases				
316,972	13,623				
Recovered Cases	Deaths				
(73.9%)	(3.2%)				
98,	224				
Active	e Cases				
(22	.9%)				
	•				

Plus-3 Coronavirus Cases						
	142,575 Otal Cases					
120,895 Recovered Cases (84.8%)	5,991 Deaths (4.2%)					
A	15,689 ctive Cases (11.0%)					

ASEAN Coronavirus Cases								
286,244 Total Cases								
196,077 Recovered Cases (68.5%)		7,632 Deaths						
(=====,	82,535 Active Cases (28.8%)	(=::/-)						

Statistics

- More than <u>6,200 new cases</u> were reported across the **ASEAN+3 region** yesterday for a total of more than 428,000 confirmed cases and 13,623 deaths.
- Of these cases, the majority were reported across the **ASEAN countries**, with <u>3,145 new cases</u> in the **Philippines** and <u>1,679 cases</u> in **Indonesia**.
- More than 1,100 cases were reported in the Plus-3 economies, including <u>983 new cases</u> in Japan. Japan's daily tally remained below 1,000 cases for the first time since last Wednesday, though Monday's data is usually lower than other days.
- <u>78 new cases were reported</u> for **Hong Kong**, the first time in almost two weeks with a rise of less than 100.

News

- The **Australian** state of Victoria, which is experiencing a second wave of cases in its capital Melbourne, has <u>increased its fines for anyone with a Covid-19 infection breaking isolation orders</u>. Hundreds of infected people had been found to have left their homes.
- U.S. pharmaceutical company Eli Lilly & Co. started a <u>late-stage trial to test an experimental</u>
 <u>Covid-19 antibody drug in nursing homes</u>. The drug is already being tested as a treatment for infection patients, but the nursing home trial will determine whether it also works prophylactically.
- Many cruise ship operators suspended operations after several high-profile outbreaks on cruise ships early in the pandemic. Norwegian Hurtigruten cruise line has been one of the first to resume operations, but had to suspend all operations again following an outbreak on one of its ships, and all passengers and crew were placed under quarantine. The ship visited several ports in Norway before the first positive tests, possibly exposing several villages to the virus.



COVID Monitor

Overview of Confirmed COVID-19 Cases

Data as of 3/8/2020

Economy	Total	Cases per 1M	New	New Cases per	New Cases	ΔNew	Δ% New	Total	New	Fatality	Total	Recovery	Active
LCOHOINY	Cases	Population	Cases	1M Pop.	(7-day avg) ¹	Cases	Cases	Deaths	Deaths	Rate (%)	Recovered	Rate (%) ²	Cases
Global	18,282,208		202,692			-26,345	1.1	693,694	4,334	3.8	10,913,000	59.7	6,675,514
ASEAN+3	428,819		6,219		مسسم	-2,109	1.5	13,623	120	3.2	316,972	73.9	98,224
Plus-3	142,575		1,131		Λ	-362	0.8	5,991	8	4.2	120,895	84.8	15,689
ASEAN	286,244		5,088			-1,747	1.8	7,632	112	2.7	196,077	68.5	82,535
China	84,464	60	36	0.0	Λ	-7	0.0	4,634	0	5.5	79,030	93.6	800
Hong Kong, China	3,589	470	78	10.2		-37	2.2	38	3	1.1	2,037	56.8	1,514
Japan	40,099	319	983	7.8	_~_	-329	2.5	1,018	5	2.5	26,476	66.0	12,605
Korea	14,423	277	34	0.7	_^	11	0.2	301	0	2.1	13,352	92.6	770
Indonesia	113,134	419	1,679	6.2		160	1.5	5,302	66	4.7	70,237	62.1	37,595
Malaysia	9,001	271	2	0.1	^~~~	-12	0.0	125	0	1.4	8,668	96.3	208
Philippines	106,330	966	3,145	28.6		-1,808	3.0	2,104	45	2.0	65,821	61.9	38,405
Singapore	53,051	9,304	226	39.6	^_	-87	0.4	27	0	0.1	47,179	88.9	5,845
Thailand	3,320	49	3	0.0		-2	0.1	58	0	1.7	3,142	94.6	120
Brunei Darussalam	141	313	0	0.0		0	0.0	3	0	2.1	138	97.9	0
Cambodia	240	14	0	0.0		0	0.0	0	0	0.0	197	82.1	43
Lao PDR	20	3	0	0.0	M	0	0.0	0	0	0.0	19	95.0	1
Myanmar	355	7	2	0.0		2	0.6	6	0	1.7	302	85.1	47
Vietnam	652	7	31	0.3	لسب	0	5.0	7	1	1.1	374	57.4	271
Belgium	70,314	6,105	465	40.4		18	0.7	9,850	5	14.0	17,598	25.0	42,866
France	213,093	3,279	-	-		-		30,268	118	14.2	72,408	34.0	110,208
Germany	212,111	2,556	891	10.7		676	0.4	9,154	0	4.3	193,594	91.3	9,363
Italy	248,229	4,121	159	2.6		-79	0.1	35,166	12	14.2	200,589	80.8	12,474
Netherlands	55,786	3,228	378	21.9		-9	0.7	6,169	0	11.1	-	-	-
Spain	297,054	6,338	-	-		-		28,752	27	9.7	150,376	50.6	53,521
Switzerland	35,616	4,119	66	7.6		-72	0.2	1,981	0	5.6	31,500	88.4	2,135
United Kingdom	307,251	4,568	932	13.9		185	0.3	46,295	9	15.1	-	-	-
Brazil	2,750,318	13,011	16,641	78.7		-9,159	0.6	94,665	561	3.4	2,098,976	76.3	556,677
Canada	118,973	3,146	205	5.4		-40	0.2	8,995	5	7.6	103,284	86.8	6,694
Chile	361,493	18,578	1,762	90.6		-311	0.5	9,707	99	2.7	333,976	92.4	17,810
Mexico	443,813	3,492	4,767	37.5		-86	1.1	48,012	266	10.8	353,442	79.6	42,359
Peru	433,100	13,195	4,250	129.5		-	1.0	19,811	197	4.6	298,091	68.8	115,198
United States	4,693,889	14,179	45,179	136.5	~~	-1,780	1.0	155,157	542	3.3	1,513,446	32.2	3,025,286
Australia	18,730	721	412	15.9		-11	2.2	232	11	1.2	10,623	56.7	7,875
India	1,855,745	1,355	52,050	38.0		-922	2.9	38,938	803	2.1	1,230,509	66.3	586,298
Iran	312,035	3,708	2,598	30.9		-87	0.8	17,405	215	5.6	270,228	86.6	24,402
Russia	854,641	5,829	5,364	36.6		-23	0.6	14,183	79	1.7	652,372	76.3	188,086
Saudi Arabia	280,093	8,057	1,258	36.2		-99	0.5	2,949	32	1.1	242,055	86.4	35,089
South Africa	516,862	8,655	5,377	90.0		-2,818	1.1	8,539	173	1.7	358,037	69.3	150,286

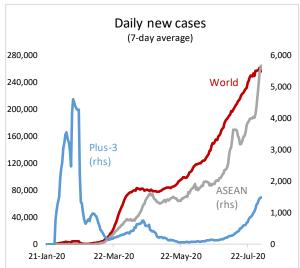
Source: Haver Analytics, sourced from John Hopkins University; AMRO staff calculations.

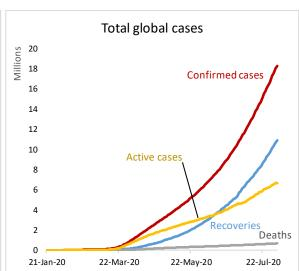
Notes: New cases since previous day. \(\Delta \) fefers to percentage change since previous day. Fatality rate measured as deaths per confirmed infections. 1/ Since January 31, 2020.

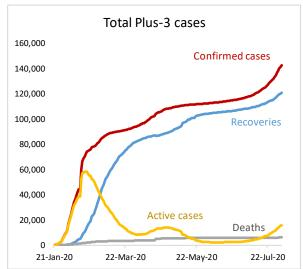
2/ Recovery rate is a proxy for the stage of the cycle.

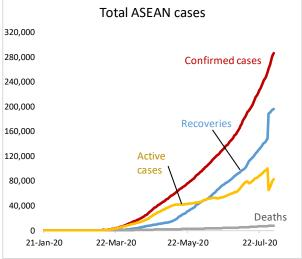


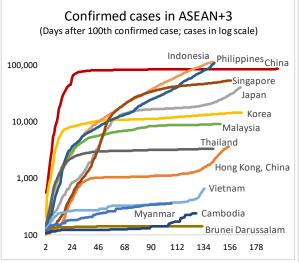
COVID Monitor

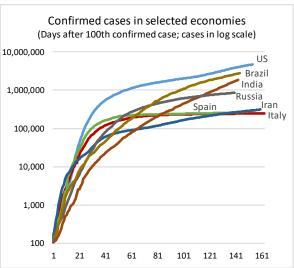












 $Source: Haver\ Analytics, sourced\ from\ John\ Hopkins\ University; AMRO\ staff\ calculations.$