

COVID Monitor

Tuesday, September 22, 2020

Global	Coronavirus Cas	es
	31,245,797 Total Cases	
21,394,593 Recovered Cases (68.5%)		963,693 Deaths (3.1%)
	8,887,511 Active Cases (28.4%)	

ASEAN+3 Coronavirus Cases							
811,320							
Total Cases							
660,461	21,673						
Recovered Cases	Deaths						
(81.4%)	(2.7%)						
129,	186						
Active	Cases						
(15.	9%)						

Plus-3 Coronavirus Cases						
:						
176,622 Recovered Cases (91.6%)		6,643 Deaths (3.4%)				
Α	9,638 Active Cases (5.0%)					

ASEAN C	ASEAN Coronavirus Cases 618,417 Total Cases					
	618,417 Total Cases					
483,839 Recovered Cases (78.2%)		15,030 Deaths (2.4%)				
	119,548 Active Cases (19.3%)					

Statistics

- **Worldwide** confirmed cases <u>surpassed 31.2 million yesterday.</u> Total fatalities stood close to 964,000.
- Nearly 8,800 new cases were reported across the **ASEAN+3 region** yesterday, slightly higher than the previous day's tally. The region has reached more than 810,000 total infections.
- Total confirmed cases in **Myanmar** <u>surpassed 6,000 yesterday</u>, as daily new infections continue to be reported in triple-digits.
- **Korea** confirmed 61 new infections, the <u>fifth-straight day of declining new cases</u>. Total confirmed cases stood around 23,100, with total fatalities close to 400.
- Daily new cases in **Indonesia** <u>reached another record yesterday, after at least 4,170 additional infections</u> were found. At least 120 deaths were also reported.
- **Argentina** reported <u>429 additional deaths yesterday</u>, a new daily high, bringing total deaths to almost 13,500. More than 8,700 new infections were also recorded.

News

- Hong Kong today extended its social distancing measures for another week, and restrictions
 will be implemented until the first of October. Public gatherings will remain limited to four
 people or less, while restaurants and bars must close by midnight.
- Health authorities in Korea are asking people to stay home for the upcoming holidays next week. Authorities will also <u>implement "special physical distancing restrictions" during the</u> <u>holidays</u>, which fall between September 30 and October 4. More details on these restrictions will be announced this week.
- The **Philippines** yesterday announced that <u>more local health professionals will be allowed to return overseas</u>, specifically those with complete documents as of August 31. The country initially stopped the overseas deployment of its doctors, nurses, and other health workers last April.
- A total of 156 economies, representing at least 60 percent of the world's population, have joined the COVAX facility as of yesterday, according to the World Health Organisation.
 However, the United States has yet to sign up to the facility, as well as China, where discussions with officials are reportedly still ongoing.



COVID Monitor

Overview of Confirmed COVID-19 Cases

Data as of 21/9/2020

Economy	Total Cases	Cases per 1M Population	New	New Cases	New Cases	ΔNew Cases	Δ% New Cases	Total Deaths	New Deaths	Fatality	Total	Recovery	Active	Resolved
Global	31,245,797	Population	Cases 310,786	per 1M Pop.	(7-day avg) ¹	60,776	1.0	963,693	4,128	Rate (%) 3.1	Recovered 21,394,593	Rate (%) 68.5	Cases 8,887,511	cases (%) ² 71.6
ASEAN+3	811,320		8,774			305	1.0	21,673	158	2.7	660,461	81.4	129,186	71.5
Plus-3			393			-192	0.2		138	3.4	176,622	91.6	9,638	84.1
ASEAN	192,903				~	-192 497		6,643						
ASEAN	618,417		8,381			497	1.4	15,030	145	2.4	483,839	78.2	119,548	82.2
China	85,297	61	6	0.0	۸	-6	0.0	4,634	0	5.4	80,494	94.4	169	99.8
Hong Kong, China	5,038	660	6	0.8		-17	0.1	103	0	2.0	4,717	93.6	218	95.7
Japan	79,462	632	320	2.5	_~~	-160	0.4	1,518	10	1.9	70,970	89.3	6,974	91.2
Korea	23,106	444	61	1.2	<u> ۸ـــــ۸</u>	-9	0.3	388	3	1.7	20,441	88.5	2,277	90.1
Indonesia	248,852	922	4,176	15.5		187	1.7	9,677	124	3.9	180,797	72.7	58,378	76.5
Malaysia	10,276	309	57	1.7	_^~~	5	0.6	130	0	1.3	9,395	91.4	751	92.7
Philippines	290,190	2,637	3,447	31.3		164	1.2	4,999	15	1.7	230,233	79.3	54,958	81.1
Singapore	57,606	10,103	30	5.3		12	0.1	27	0	0.0	57,241	99.4	338	99.4
Thailand	3,511	52	5	0.1		5	0.1	59	0	1.7	3,343	95.2	109	96.9
Brunei Darussalam	145	322	0	0.0		0	0.0	3	0	2.1	142	97.9	0	100.0
Cambodia	275	16	0	0.0		0	0.0	0	0	0.0	274	99.6	1	99.6
Lao PDR	23	3	0	0.0	بسلا	0	0.0	0	0	0.0	22	95.7	1	95.7
Myanmar	6471	121	666	12.5		124	11.5	100	6	1.5	1445	22.3	4,926	23.9
Vietnam	1,068	11	0	0.0		0	0.0	35	0	3.3	947	88.7	86	91.9
Belgium	103,392	8,977	1,097	95.3		-450	1.1	9,996	0	9.7	18,977	18.4	74,419	28.0
France	473,974	7,293	28,996	446.1		28,996	6.5	31,174	89	6.6	77,254	16.3	365,546	22.9
Germany	275,560	3,321	1,595	19.2		562	0.6	9,390	0	3.4	242,656	88.1	23,514	91.5
Italy	299,506	4,972	1,350	22.4		-237	0.5	35,724	17	11.9	218,703	73.0	45,079	84.9
Netherlands	100,491	5,815	2,274	131.6		318	2.3	6,327	3	6.3	210,703	73.0	43,073	04.5
Spain	671,468	14,327	31,428	670.6		31,428	4.9	30,663	168	4.6	150,376	22.4	53,521	92.0
Switzerland	50,378	5,826	1,095	126.6		1,095	2.2	2,050	5	4.1	40,500	80.4	7,828	84.5
United Kingdom	401,122	5,964	4,378	65.1		479	1.1	46,791	11	11.7	40,300	- 00.4	7,828	04.5
Office Kingdom	401,122	3,304	4,570	05.1		473	1.1	40,731	- 11	11.7				
Brazil	4,558,040	21,564	13,411	63.4		-2,978	0.3	137,272	377	3.0	3,993,432	87.6	427,336	90.6
Canada	147,583	3,903	1,833	48.5		690	1.3	9,279	12	6.3	127,684	86.5	10,620	92.8
Argentina	640,147	14,053	8,782	192.8		351	1.4	13,482	429	2.1	508,563	79.4	118,102	81.6
Mexico	700,580	5,512	2,917	23.0		-625	0.4	73,697	204	10.5	596,317	85.1	30,566	95.6
Peru	768,895	23,425	6,030	183.7		-423	0.8	31,369	0	4.1	607,837	79.1	129,689	83.1
United States	6,810,923	20,574	51,358	155.1	_~~	12,371	0.8	199,200	351	2.9	2,615,949	38.4	3,995,774	41.3
Australia	26,942	1,037	30	1.2		16	0.1	854	3	3.2	24,155	89.7	1,933	92.8
India	5,562,663	4,062	75,083	54.8		-11,878	1.4	87,882	1,130	1.6	4,396,399	79.0	1,078,382	80.6
Iran	425,481	5,056	3,341	39.7		244	0.8	24,478	177	5.8	361,523	85.0	39,480	90.7
Russia	1,105,048	7,537	6,090	41.5		47	0.6	19,420	71	1.8	909,026	82.3	176,602	84.0
Saudi Arabia	330,246	9,500	492	14.2		9	0.1	4,512	27	1.4	311,499	94.3	14,235	95.7
South Africa	661,936	11,084	725	12.1		-830	0.1	15,992	39	2.4	591,208	89.3	54,736	91.7

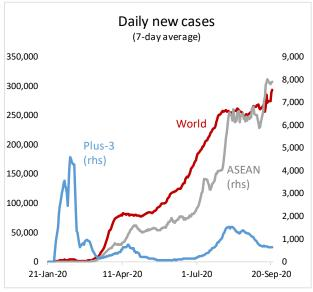
Source: Haver Analytics, sourced from John Hopkins University; AMRO staff calculations.

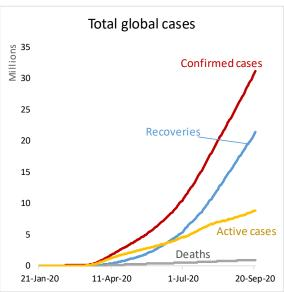
Notes: New cases since previous day. \(\Delta \) refers to percentage change since previous day. Fatality rate measured as deaths per confirmed infections. 1/ Since January 31, 2020.

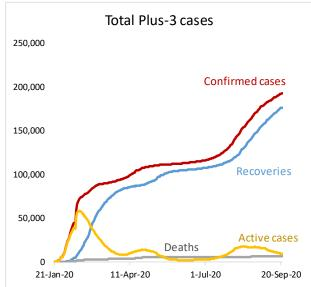
2/ Resolved cases (i.e. non-active cases) to total cases; serves as a proxy for the stage of the cycle.

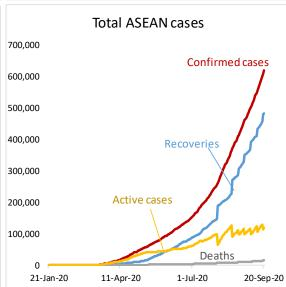


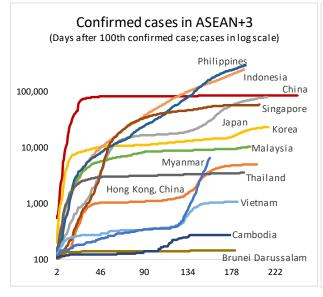
COVID Monitor

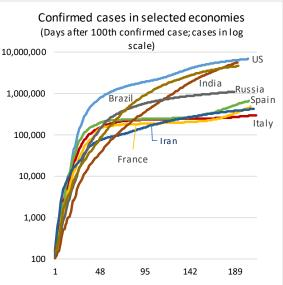












Source: Haver Analytics, sourced from John Hopkins University; AMRO staff calculations.