

COVID Monitor

Thursday, September 17, 2020

Global Coronavirus Cases						
	.764,055 otal Cases					
20,225,219 Recovered Cases (68.0%)	939,473 Deaths (3.2%)					
Ac	599,363 tive Cases (28.9%)					

ASEAN+3 Coronavirus Cases					
768,223 Total Cases					
616,515 Recovered Cases (80.3%)		20,718 Deaths (2.7%)			
	130,990 Active Cases (17.1%)				

Plus-3 C	oronavirus Ca	ses
	189,861 Total Cases	
172,762		6,589
Recovered Cases		Deaths
(91.0%)		(3.5%)
	10,510	
	Active Cases	
	(5.5%)	

ASEAN Coronavirus Cases						
	578,362 Total Cases					
443,753		14,129				
Recovered Cases		Deaths				
(76.7%)		(2.4%)				
	120,480					
	Active Cases					
	(20.8%)					

Statistics

- <u>8,558 new cases</u> were reported across the **ASEAN+3 region** yesterday and 234 new deaths.
- Indonesia reported a <u>record of 3,963 new cases</u>, for a total of close to 229,000 cases.
- 62 new cases were reported in **Malaysia**, surpassing 10,000 cases in total.
- For Japan, <u>551 new cases were confirmed</u>, its highest increase this week.
- Cases in **Myanmar** remain elevated, with <u>258 new cases confirmed</u> yesterday.
- India confirmed <u>another record daily increase of 97,894 new cases</u>. It has also reported more than two weeks of daily death tolls higher than 1,000. More than 5.1 million cases in total have been confirmed.
- The second wave in **Spain** continues to grow as it <u>confirmed 11,193 new cases</u>, its second highest daily tally, and 239 new deaths, its highest death toll in months.

News

- **Hong Kong** continues to <u>gradually ease its social distancing measures</u>. From Friday, bars, swimming pools and theme parks will be allowed to reopen under capacity restrictions. Gyms and other entertainment venues already opened earlier. A ban on gatherings of more than four people and a ban of public beaches remains in place.
- In Australia, the state of Victoria reported 27 new cases, its lowest daily increase since late June. The state has started to gradually relax its social distancing measures. Restrictions remain in place in its largest city, Melbourne, until at least the end of the month.



COVID Monitor

Overview of Confirmed COVID-19 Cases

Data as of 16/9/2020

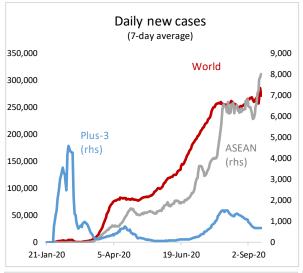
Economy	Total	Cases per 1M	New	New Cases per	New Cases	ΔNew	Δ% New	Total	New	Fatality	Total	Recovery	Active
LCOHOINY	Cases	Population	Cases	1M Pop.	(7-day avg) ¹	Cases	Cases	Deaths	Deaths	Rate (%)	Recovered	Rate (%) ²	Cases
Global	29,764,055		192,722			-188,023	0.7	939,473	4,487	3.2	20,225,219	68.0	8,599,363
ASEAN+3	768,223		8,558		مسمسمم	358	1.1	20,718	234	2.7	616,515	80.3	130,990
Plus-3	189,861		722		٨	61	0.4	6,589	23	3.5	172,762	91.0	10,510
ASEAN	578,362		7,836			297	1.4	14,129	211	2.4	443,753	76.7	120,480
China	85,223	61	9	0.0	٨	-3	0.0	4,634	0	5.4	80,446	94.4	143
Hong Kong, China	4,984	653	9	1.2		5	0.2	102	0	2.0	4,663	93.6	219
Japan	76,997	612	551	4.4	_~~	19	0.7	1,481	18	1.9	68,110	88.5	7,406
Korea	22,657	435	153	2.9	_^	40	0.7	372	5	1.6	19,543	86.3	2,742
Indonesia	228,993	849	3,963	14.7		456	1.8	9,100	135	4.0	164,101	71.7	55,792
Malaysia	10,031	302	62	1.9	_ ~~,	39	0.6	128	0	1.3	9,235	92.1	668
Philippines	272,934	2,480	3,527	32.1		8	1.3	4,732	69	1.7	207,858	76.2	60,344
Singapore	57,514	10,087	26	4.6		-8	0.0	27	0	0.0	56,955	99.0	532
Thailand	3,490	51	0	0.0		-15	0.0	58	0	1.7	3,325	95.3	107
Brunei Darussalam	145	322	0	0.0	A.	0	0.0	3	0	2.1	139	95.9	3
	275	16	0	0.0		0	0.0	0	0	0.0	274	99.6	1
Cambodia					/\								
Lao PDR	23 3894	3	0	0.0		0	0.0	0	0 7	0.0	22	95.7	1
Myanmar	3894 1,063	73 11	258 0	4.8 0.0		-183 0	7.1 0.0	46 35	0	1.2 3.3	908 936	23.3 88.1	2,940 92
Vietnam	1,063	- 11	U	0.0		- 0	0.0	35	U	3.3	930	00.1	92
Belgium	95,948	8,331	1,153	100.1	^ ~	664	1.2	9,996	0	10.4	18,810	19.6	67,142
France	421,861	6,491	9,501	146.2		1,705	2.3	30,884	46	7.3	75,921	18.0	315,056
Germany	266,869	3,216	1,855	22.4		63	0.7	9,373	6	3.5	236,623	88.7	20,873
Italy	291,442	4,839	1,452	24.1		223	0.5	35,645	12	12.2	215,265	73.9	40,532
Netherlands	90,425	5,233	1,752	101.4	~~~	273	2.0	6,303	3	7.0	-	75.5	-
Spain	614,360	13,109	11,193	238.8		1,756	1.9	30,243	239	4.9	150,376	24.5	53,521
Switzerland	48,265	5,582	514	59.4		199	1.1	2,039	11	4.2	39,900	82.7	6,326
United Kingdom	380,677	5,660	4,007	59.6		892	1.1	46,791	20	12.3	-	-	-
		2/222	.,	50.0				,					
Brazil	4,419,083	20,906	36,820	174.2		167	0.8	134,106	987	3.0	3,845,464	87.0	439,513
Canada	141,852	3,751	952	25.2	^	150	0.7	9,244	5	6.5	124,412	87.7	8,196
Chile	439,287	22,576	1,304	67.0		-246	0.3	12,058	18	2.7	411,853	93.8	15,376
Mexico	680,931	5,358	4,444	35.0		-327	0.7	71,978	300	10.6	574,203	84.3	34,750
Peru	738,020	22,484	4,160	126.7		-81	0.6	30,927	115	4.2	580,753	78.7	126,340
United States	6,588,461	19,902	24,159	73.0	_~~~	-27,703	0.4	196,144	829	3.0	2,525,573	38.3	3,866,744
Australia	26,813	1,032	35	1.3		-4	0.1	832	8	3.1	23,790	88.7	2,191
India	5,118,253	3,737	97,894	71.5		7,771	1.9	83,198	1,132	1.6	3,942,360	77.0	1,092,695
Iran	410,334	4,876	2,981	35.4		276	0.7	23,632	179	5.8	352,019	85.8	34,683
Russia	1,075,485	7,335	5,612	38.3		177	0.5	18,853	130	1.8	887,457	82.5	169,175
Saudi Arabia	327,551	9,422	621	17.9		-51	0.2	4,369	31	1.3	306,004	93.4	17,178
South Africa	653,444	10,942	1,923	32.2	$\overline{}$	1,151	0.3	15,705	64	2.4	584,195	89.4	53,544

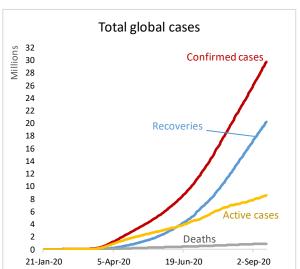
Source: Haver Analytics, sourced from John Hopkins University; AMRO staff calculations.

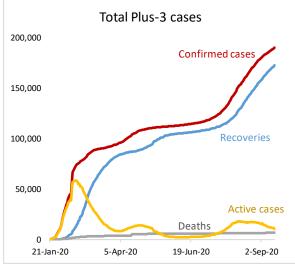
Notes: New cases since previous day. \(\Delta \) refers to percentage change since previous day. Fatality rate measured as deaths per confirmed infections. 1/ Since January 31, 2020. 2/ Recovery rate is a proxy for the stage of the cycle.

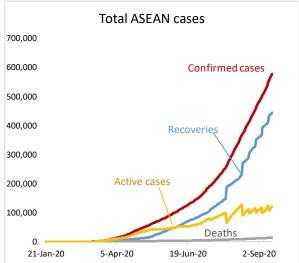


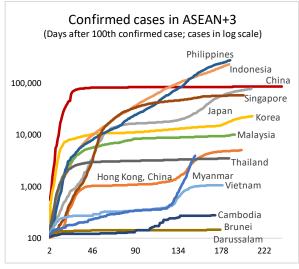
COVID Monitor

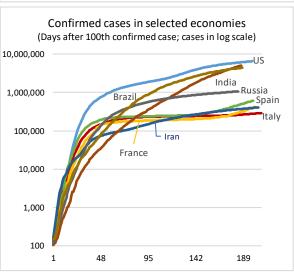












 $Source: Haver\ Analytics, sourced\ from\ John\ Hopkins\ University; AMRO\ staff\ calculations.$