

COVID Monitor

Friday, September 11, 2020

Global Coronavirus Cases							
28,161 Total C							
18,992,383	909,479						
Recovered Cases	Deaths						
(67.4%)	(3.2%)						
8,260							
Active (29.3	Cases						

ASEAN+3 Coronavirus Cases						
	716,034 Total Cases					
571,621 Recovered Cases (79.8%)		19,286 Deaths (2.7%)				
	125,127 Active Cases (17.5%)					

Plus-3 Coronavirus Cases							
	85,916 otal Cases						
167,064	6,499						
Recovered Cases	Deaths						
(89.9%)	(3.5%)						
1	12,353						
Ac	tive Cases						
	(6.6%)						

ASEAN Coronavirus Cases									
	530,118 Total Cases								
404,557 Recovered Cases (76.3%)		12,787 Deaths							
(76.3%)	112,774 Active Cases (21.3%)	(2.770)							

Statistics

- With <u>almost 300,000 new cases</u> recorded yesterday, **worldwide** confirmed cases <u>surpassed</u> 28 million.
- <u>8,776 new cases</u> were reported across the **ASEAN+3 region** yesterday, the <u>highest level in</u> more than two weeks.
- Daily new infections in **Indonesia** reached a <u>new high of 3,861 cases</u>, with 120 new fatalities reported.
- Myanmar reported another <u>elevated daily rise of 141 new cases</u>, for a total of 2,150 cases.
- India confirmed its <u>highest single-day spike with 96,551 new cases</u>. More than 1,200 new deaths were confirmed, bringing the total to 4.56 million cases and 76,271 deaths.
- In **Europe**, cases are growing by two percent and more in **France** and **Spain**. Spain recorded a <u>record of more than 10,000 new cases</u>. In France, the government is discussing new measures to curb rising infections today.

News

- In **Myanmar**, in response to a recent surge in cases, <u>stay-at-home orders were expanded in greater Yangon</u> yesterday. After the virus resurfaced domestically last month, schools had been closed and some restrictions re-imposed such as no domestic traveling other than in an emergency and curbs on entry into Yangon and the capital Naypyitaw.
- In **Hong Kong**, all <u>public services will fully resume</u> by next Tuesday. The government's Universal Community Testing Programme has been extended until September 14. So far, 1.53 million people have been tested for the virus.



COVID Monitor

Overview of Confirmed COVID-19 Cases

Data as of 10/9/2020

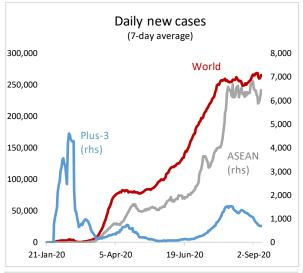
	Total	Cases per 1M	New	New Cases per	New Cases	ΔNew	Δ% New	Total	New	Fatality	Total	Recovery	Active
Economy	Cases	Population	Cases	1M Pop.	(7-day avg) ¹	Cases	Cases	Deaths	Deaths	Rate (%)	Recovered	Rate (%) ²	Cases
Global	28,161,885	· opulation	298,152		(, au, a.g,	5,161	1.1	909,479	5,793	3.2	18,992,383	67.4	8,260,023
ASEAN+3	716,034		8,776		4	1,292	1.2	19,286	208	2.7	571,621	79.8	125,127
Plus-3	185,916		855		A	147	0.5	6,499	8	3.5	167,064	89.9	12,353
ASEAN	530,118		7,921			1.145	1.5	12,787	200	2.4	404,557	76.3	112,774
7.027.11	330,110		7,522			2,2.0	1.5	12,707	200		10 1,557	70.0	112,,,,
China	85,168	61	15	0.0	Λ	8	0.0	4,634	0	5.4	80,377	94.4	157
Hong Kong, China	4,913	643	12	1.6		6	0.2	99	0	2.0	4,582	93.3	232
Japan	73,916	588	652	5.2	_~_^	112	0.9	1,416	4	1.9	64,489	87.2	8,011
Korea	21,919	421	176	3.4	_^	21	0.8	350	4	1.6	17,616	80.4	3,953
Indonesia	207,203	768	3,861	14.3		554	1.9	8,456	120	4.1	147,510	71.2	51,237
Malaysia	9,628	290	45	1.4	_/ ~~	21	0.5	128	0	1.3	9,167	95.2	333
Philippines	248,947	2,262	3,804	34.6		648	1.6	4,066	80	1.6	186,058	74.7	58,823
Singapore	57,229	10,037	63	11.0		-12	0.1	27	0	0.0	56,558	98.8	644
Thailand	3,461	51	7	0.1		0	0.2	58	0	1.7	3,312	95.7	91
Brunei Darussalam	145	322	0	0.0		0	0.0	3	0	2.1	139	95.9	3
Cambodia	274	16	0	0.0		0	0.0	0	0	0.0	274	100.0	0
Lao PDR	22	3	0	0.0		0	0.0	0	0	0.0	21	95.5	1
Myanmar	2150	40	141	2.6		-61	7.0	14	0	0.0	625	29.1	1,511
Vietnam	1,059	11	0	0.0		-01 -5	0.0	35	0	3.3	893	84.3	1,311
Victiani	1,033	11	0	0.0		-5	0.0	33		3.3	893	04.3	131
Belgium	90,568	7,864	877	76.1		327	1.0	9,996	0	11.0	18,659	20.6	61,913
France	372,501	5,731	8,750	134.6		243	2.4	30,732	13	8.3	74,991	20.1	266,854
Germany	258,149	3,111	1,716	20.7		240	0.7	9,345	3	3.6	230,283	89.2	18,521
Italy	283,180	4,701	1,597	26.5		167	0.6	35,587	10	12.6	211,885	74.8	35,708
Netherlands	82,016	4,746	931	53.9		-362	1.1	6,285	4	7.7	-	-	-
Spain	554,143	11,824	10,764	229.7	_~_^	1,898	2.0	29,699	71	5.4	150,376	27.1	53,521
Switzerland	45,711	5,286	405	46.8		-64	0.9	2,020	1	4.4	38,100	83.3	5,591
United Kingdom	360,544	5,361	2,931	43.6	_^	250	0.8	46,791	14	13.0	-	-	-
Brazil	4,238,446	20,052	40,557	191.9		4,741	1.0	129,522	983	3.1	3,657,701	86.3	451,223
Canada	136,956	3,622	821	21.7		443	0.6	9,213	9	6.7	120,848	88.2	6,895
Chile	428,669	22,030	1,642	84.4		156	0.4	11,781	79	2.7	401,356	93.6	15,532
Mexico	652,364	5,133	5,043	39.7		582	0.8	69,649	600	10.7	541,804	83.1	40,911
Peru	702,776	21,410	6,586	200.6		1,971	0.9	30,236	113	4.3	536,959	76.4	135,581
United States	6,357,166	19,203	34,422	104.0	_~~~	220	0.5	191,213	894	3.0	2,403,511	37.8	3,762,442
A	26.56	4.022	40	4.5		4.0	0.2	707		2.0	22.027	06.7	2.726
Australia	26,564	1,023	40	1.5		-19	0.2	797	9	3.0	23,037	86.7	2,730
India	4,562,414	3,331	96,551	70.5	A	816	2.2	76,271	1,209	1.7	3,542,663	77.6	943,480
Iran	395,488	4,700	2,063	24.5		-250	0.5	22,798	129	5.8	340,842	86.2	31,848
Russia	1,042,836	7,113	5,310	36.2		138	0.5	18,207	127	1.7	859,961	82.5	164,668
Saudi Arabia	323,720	9,312	708	20.4	~~~	-67	0.2	4,189	24	1.3	299,998	92.7	19,533
South Africa	644,438	10,791	2,007	33.6		17	0.3	15,265	97	2.4	573,003	88.9	56,170

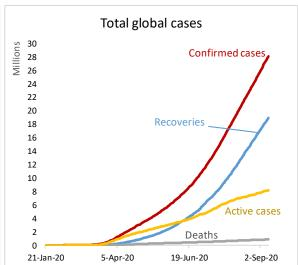
 $Source: Haver\ Analytics,\ sourced\ from\ John\ Hopkins\ University;\ AMRO\ staff\ calculations.$

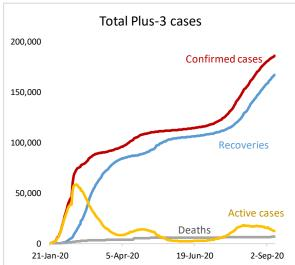
Notes: New cases since previous day. $\Delta\%$ refers to percentage change since previous day. Fatality rate measured as deaths per confirmed infections. 1/ Since January 31, 2020. 2/ Recovery rate is a proxy for the stage of the cycle.

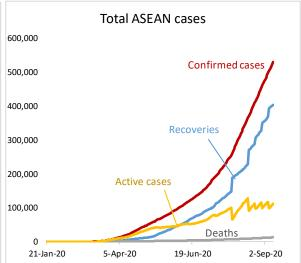


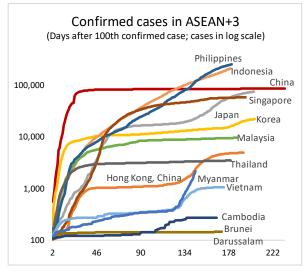
COVID Monitor

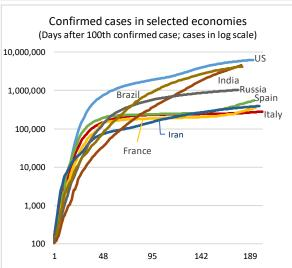












Source: Haver Analytics, sourced from John Hopkins University; AMRO staff calculations.