

COVID Monitor

Thursday, September 03, 2020

Global Coronav	irus Cases					
26,03	1,410					
Total Cases						
17,291,874	863,028					
Recovered Cases	Deaths					
(66.4%)	(3.3%)					
7,870	5,508					
Active	Cases					
(30.	3%)					

ASEAN+3 Coronavirus Cases					
659,384 Total Cases					
516,649	17,878				
Recovered Cases	Deaths				
(78.4%)	(2.7%)				
124,	857				
Active	Cases				
(18.9	9%)				

Plus-3 Coronavirus Cases							
180,170 Total Cases							
158,286		6,383					
Recovered Cases		Deaths					
(87.9%)		(3.5%)					
	15,501						
	Active Cases						
	(8.6%)						

ASEAN Coronavirus Cases									
479,214 Total Cases									
358,363 Recovered Cases (74.8%)		11,495 Deaths (2.4%)							
	109,356 Active Cases (22.8%)								

Statistics

- With over 280,000 new cases reported globally yesterday, **worldwide** <u>confirmed cases</u> <u>breached 26 million</u>. Total deaths increased to at least 863,000.
- Total confirmed cases in **Russia** <u>surpassed the 1-million mark yesterday</u>, joining the United States, India, and Brazil as economies with at least a million infections.
- The **ASEAN+3 region** saw around 6,000 new cases yesterday, easing from the previous day.
- **Korea** reported 195 additional cases yesterday, down from the previous day's figure. This marked the first time since August 16 that the daily new infections fell below 200.
- New cases in **Indonesia** <u>returned to above 3,000 yesterday</u>, bringing its total confirmed tally to at least 180,000. More than 100 new deaths were also recorded.
- **The Philippines** saw around 2,180 new infections yesterday, the lowest daily increase in five weeks, with 26 additional fatalities. Total confirmed cases surpassed 226,000.
- **Turkey** saw nearly 1,600 new cases yesterday, rising to daily levels seen last June. The health minister acknowledged that <u>it is in the "second peak" of its current outbreak</u>. Capital Ankara is seeing the most rapid rise in new infections.

News

- Hong Kong will <u>relax some of its social distancing requirements beginning tomorrow</u>, as daily new infections continue to decline. Businesses such as gyms and amusement centres can reopen tomorrow, while dining in restaurants will be extended by one hour, up to 10 in the evening.
- Korea and Singapore have reached a fast-lane agreement that will allow cross-border travel
 for essential and official purposes by tomorrow, September 4. Eligible travellers are required
 to undergo pre-departure and post-arrival tests, as well as follow controlled itineraries for
 the first two weeks upon arrival.
- The Civil Aviation Administration of China said yesterday that it will allow the resumption of direct flights to Beijing from eight economies including Thailand, Cambodia, Greece,
 Denmark, Sweden and Canada, from today. Restrictions would nonetheless be re-imposed if more than three passengers test positive for COVID-19 upon arrival.
- The United States Centers for Disease Control and Prevention (CDC) has asked public health
 officials in all states to prepare for the local distribution of a potential COVID-19 vaccine as
 soon as November 1. As the vaccine will be in limited quantities, CDC will prioritize high-risk
 groups, including medical workers, national security personnel, and nursing home residents
 and staff.



COVID Monitor

Overview of Confirmed COVID-19 Cases

Data as of 2/9/2020

Economy	Total	Cases per 1M	New	New Cases	New Cases	ΔNew	Δ% New	Total	New	Fatality	Total	Recovery	Active
Economy	Cases	Population	Cases	per 1M Pop.	(7-day avg) ¹	Cases	Cases	Deaths	Deaths	Rate (%)	Recovered	Rate (%) ²	Cases
Global	26,031,410		281,768			16,893	1.1	863,028	6,013	3.3	17,291,874	66.4	7,876,508
ASEAN+3	659,384		6,156		~	-1,076	0.9	17,878	157	2.7	516,649	78.4	124,857
Plus-3	180,170		811		^	-102	0.5	6,383	20	3.5	158,286	87.9	15,501
ASEAN	479,214		5,345			-974	1.1	11,495	137	2.4	358,363	74.8	109,356
China	85,077	61	12	0.0	^	5	0.0	4,634	0	5.4	80,248	94.3	195
Hong Kong, China	4,830	633	8	1.0	~~~	-4	0.2	93	3	1.9	4,401	91.1	336
Japan	69,619	554	596	4.7	_~~	-31	0.9	1,327	14	1.9	58,108	83.5	10,184
Korea	20,644	397	195	3.7		-72	1.0	329	3	1.6	15,529	75.2	4,786
la de a este	400.646	660	2.075	11.4		200	4.7	7.646	444	4.2	420.074	74.0	42.050
Indonesia	180,646	669	3,075 6	0.2	<u> </u>	300 -8	1.7	7,616	111	4.2	129,971	71.9	43,059
Malaysia Philippines	9,360 226,440	282 2,058	2,176	19.8	_ ~~	-8 -1.269	0.1 1.0	128 3.623	0 26	1.4 1.6	9,079 158,610	97.0 70.0	153 64,207
Singapore	56,860	9,972	2,176	19.8		-1,269	0.0	3,623 27	0	0.0	55,891	98.3	942
Thailand	3,427	50	2	0.0	~	-32 -6	0.0	58	0	1.7	3,277	95.6	942
Illalialiu	3,427	30		0.0		-0	0.1	30	U	1.7	3,211	93.0	32
Brunei Darussalam	144	319	0	0.0	.	0	0.0	3	0	2.1	139	96.5	2
Cambodia	274	16	0	0.0	1 -40	0	0.0	0	0	0.0	271	98.9	3
Lao PDR	22	3	Ö	0.0	<u> </u>	0	0.0	0	0	0.0	21	95.5	1
Myanmar	995	19	76	1.4		39	8.3	6	Ö	0.6	358	36.0	631
Vietnam	1,046	11	2	0.0		2	0.2	34	0	3.3	746	71.3	266
Belgium	85,911	7,459	424	36.8		173	0.5	9,996	0	11.6	18,490	21.5	57,425
France	313,730	4,827	6,779	104.3		2,003	2.2	30,539	21	9.7	73,946	23.6	209,245
Germany	247,411	2,982	1,396	16.8		183	0.6	9,322	15	3.8	219,904	88.9	18,185
Italy	271,515	4,508	1,326	22.0		351	0.5	35,497	6	13.1	208,536	76.8	27,482
Netherlands	74,660	4,320	858	49.6	_~~~	288	1.2	6,267	7	8.4	-	-	-
Spain	479,554	10,232	8,581	183.1	_~_~	466	1.8	29,194	42	6.1	150,376	31.4	53,521
Switzerland	42,763	4,945	370	42.8		154	0.9	2,011	0	4.7	36,500	85.4	4,252
United Kingdom	340,929	5,069	1,514	22.5		182	0.4	46,791	10	13.7	-	-	-
	2 207 255	10.011	45.004	222.0				400 700			2 207 200	0.17	400 770
Brazil	3,997,865	18,914	46,934	222.0		4,275	1.2	123,780	1,184	3.1	3,387,309	84.7	486,776
Canada	131,941	3,489	519	13.7		15 175	0.4	9,182	3	7.0	116,866	88.6	5,893
Chile	414,739	21,315	1,594	81.9 38.7	$\overline{}$		0.4	11,344	23 575	2.7	387,683	93.5	15,712
Mexico Peru	610,957 657,129	4,807 20,020	4,921 5,092	155.1		-1,555 221	0.8	65,816 29,068	124	10.8 4.4	504,541 480,177	82.6 73.1	40,600 147,884
United States	6,076,812	18,356	39,040	117.9		-3,929	0.8	185,247	1,048		2,231,757	36.7	3,659,808
omieu states	0,070,012	10,330	33,040	117.9		-3,323	0.0	103,247	1,048	3.0	2,231,737	30.7	3,033,008
Australia	26,049	1,003	126	4.9		22	0.5	678	15	2.6	21,690	83.3	3,681
India	3,853,406	2,814	83,883	61.2		5,526	2.2	67,376	1,043	1.7	2,970,492	77.1	815,538
Iran	378,752	4,501	1,858	22.1		176	0.5	21,797	125	5.8	326,801	86.3	30,154
Russia	1,001,965	6,834	4,893	33.4		223	0.5	17,365	115	1.7	819,043	81.7	165,557
Saudi Arabia	317,486	9,133	816	23.5		-82	0.3	3,956	27	1.2	292,510	92.1	21,020
South Africa	630,595	10,559	2,336	39.1		1,118	0.4	14,389	126	2.3	553,456	87.8	62,750

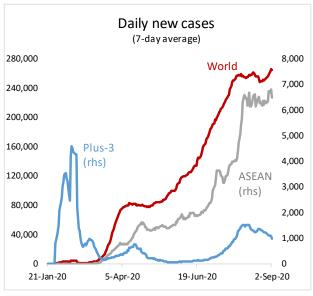
Source: Haver Analytics, sourced from John Hopkins University; AMRO staff calculations.

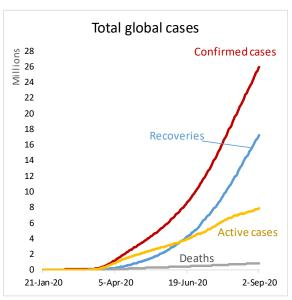
Notes: New cases since previous day. \(\Delta \)% refers to percentage change since previous day. Fatality rate measured as deaths per confirmed infections.

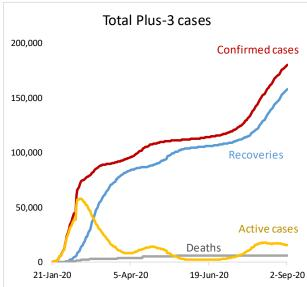
^{1/} Since January 31, 2020.
2/ Recovery rate is a proxy for the stage of the cycle.

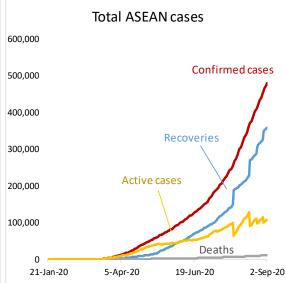


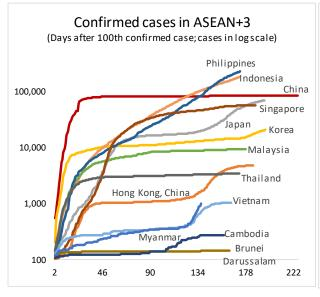
COVID Monitor

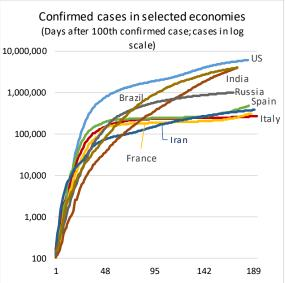












Source: Haver Analytics, sourced from John Hopkins University; AMRO staff calculations.