

COVID Monitor

Thursday, September 24, 2020

Global Coronavirus Cases								
	31,779,835 Total Cases							
21,890,442		975,104						
Recovered Cases		Deaths						
(68.9%)		(3.1%)						
	8,914,289							
	Active Cases							
	(28.1%)							

ASEAN+3 Coronavirus Cases								
826	,691							
Total Cases								
670,728	22,114							
Recovered Cases	Deaths							
(81.1%)	(2.7%)							
133	,849							
Active	Cases							
(16	.2%)							

Plus-3 Coronavirus Cases								
193, Total (
Total	Jases							
177,637	6,656							
Recovered Cases	Deaths							
(91.7%)	(3.4%)							
9,4	20							
Active	Cases							
(4.9	%)							

ASEAN Coronavirus Cases									
	32,978 otal Cases								
493,091 Recovered Cases (77.9%)	15,458 Deaths (2.4%)								
	24,429 ctive Cases (19.7%)								

Statistics

- **Worldwide** confirmed cases <u>stood at 31.8 million as yesterday.</u> Total deaths have surpassed 975,000.
- Across the **ASEAN+3 region**, <u>around 8,700 new infections were reported</u>, <u>higher than the</u> previous day's tally.
- Myanmar continues to see <u>daily new infections at triple digits</u>. New cases yesterday reached at least 300, bringing total confirmed cases to around 7,300. The death toll also increased to 130 after 14 more deaths were recorded.
- Daily new infections in **China** fell slightly to 7 yesterday, lower than the previous day's figure of 10 cases. All of the new reported infections were imported.
- **Korea** saw <u>125 new infections yesterday, higher than the previous day's tally, and the second consecutive day of increase. Total confirmed cases stood above 23,300.</u>
- Indonesia reported a <u>record-high increase in its daily new cases yesterday, after at least</u> 4,400 new infections were found. 140 fatalities were also reported, bringing its total death count to nearly 9,980. Confirmed cases stood at almost 258,000.

News

- Japan is reportedly <u>starting preparations to accept foreign athletes competing in the Tokyo Summer Olympics scheduled for July 2021</u>. Officials from the government, the Japanese Olympic Committee, and host city Tokyo met yesterday to discuss rules for incoming athletes, including immigration control and testing. Japan is reportedly planning <u>to waive the quarantine requirement for athletes</u> to allow them more time to train and prepare.
- **US** multinational Johnson & Johnson announced that it has entered the final stage of a 60,000-person trial for its experimental single-dose vaccine. If effective, the single-dose vaccine can ease the distribution of doses, especially compared to other potential vaccines that require two shots.
- **Singapore** is piloting a new business travel pass for senior executives who have regional or intraregional responsibilities that require them to travel regularly. Travellers on this special pass need to adhere to a strict itinerary. Upon return, they must take a COVID-19 test and self-isolate until the results are released, or be served a Stay-Home notice.
- Vietnam's flag carrier, Vietnam Airlines, <u>yesterday opened bookings for its Seoul-Hanoi route</u>. This inbound flight is its first official scheduled commercial flight, and will depart from **Korea** on September 25. Passengers are required to meet several requirements, which include presenting a negative test result, completion of medical reports, as well as installation of a tracing app in their mobile phones.



COVID Monitor

Overview of Confirmed COVID-19 Cases

Data as of 23/9/2020

Economy	Total	Cases per 1M	New	New Cases	New Cases	ΔNew Cases	Δ% New	Total	New	Fatality	Total	Recovery	Active	Resolved
LCOHOINY	Cases	Population	Cases	per 1M Pop.	(7-day avg) ¹	Milew Cases	Cases	Deaths	Deaths	Rate (%)	Recovered	Rate (%)	Cases	cases (%) ²
Global	31,779,835		262,748			66,541	0.8	975,104	5,563	3.1	21,890,442	68.9	8,914,289	71.9
ASEAN+3	826,691		8,668		<u>م</u> ـــــه	1,965	1.1	22,114	214	2.7	670,728	81.1	133,849	71.9
Plus-3	193,713		371		^	-68	0.2	6,656	12	3.4	177,637	91.7	9,420	83.8
ASEAN	632,978		8,297			2,033	1.3	15,458	202	2.4	493,091	77.9	124,429	82.0
China	85,314	61	7	0.0	۸	-3	0.0	4,634	0	5.4	80,509	94.4	171	99.8
Hong Kong, China	5,049	661	3	0.4		-5	0.1	104	1	2.1	4,749	94.1	196	96.1
Japan	80,009	636	236	1.9	_~~	-75	0.3	1,525	6	1.9	71,547	89.4	6,937	91.3
Korea	23,341	448	125	2.4	<u> </u>	15	0.5	393	5	1.7	20,832	89.3	2,116	90.9
Indonesia	257,388	954	4,465	16.5		394	1.8	9,977	140	3.9	187,958	73.0	59,453	76.9
Malaysia	10,505	316	147	4.4	_^~~	65	1.4	133	3	1.3	9,602	91.4	770	92.7
Philippines	294,591	2,677	2,802	25.5		1,203	1.0	5,091	42	1.7	231,373	78.5	58,127	80.3
Singapore	57,639	10,109	12	2.1	_~~~	-9	0.0	27	0	0.0	57,291	99.4	321	99.4
Thailand	3,516	52	2	0.0		-1	0.1	59	0	1.7	3,353	95.4	104	97.0
2	445	222	0	0.0		0	0.0	3	0	2.4	142	07.0	0	100.0
Brunei Darussalam	145	322	-	0.0			0.0			2.1		97.9		100.0
Cambodia	275	16	0	0.0		0	0.0	0	0	0.0	274	99.6	1	99.6
Lao PDR	23	3	0	0.0	_^\	0	0.0	0	0	0.0	22	95.7	1	95.7
Myanmar	7827	147	868	16.3		380	12.5	133	17	1.7	2085	26.6	5,609	28.3
Vietnam	1,069	11	1	0.0		1	0.1	35	0	3.3	991	92.7	43	96.0
Belgium	106,887	9,281	1,661	144.2	O -1	-173	1.6	9,996	0	9.4	19,079	17.8	77,812	27.2
France	483,956	7,446	1,001	144.2		-1/3	1.0	31,252	0	6.5	77,757	16.1	374,947	22.5
Germany	279,025	3,363	1,613	19.4		-239	0.6	9,423	18	3.4	245,706	88.1	23,896	91.4
Italy	302,537	5,023	1,640	27.2		249	0.5	35,758	20	11.8	220,665	72.9	46,114	84.8
Netherlands	105,304	6,094	2,460	142.4		107	2.4	6,344	6	6.0	220,003	72.9	40,114	04.0
Spain	693,556	14,799	11,289	240.9		490	1.7	31,034	130	4.5	150,376	21.7	53,521	92.3
Switzerland	51,101	5,910	437	50.5		151	0.9	2,060	6	4.0	42,100	82.4	6,941	86.4
				92.0					0		42,100	02.4	0,941	- 00.4
United Kingdom	412,245	6,130	6,187	92.0	_ ~~	1,251	1.5	46,791	0	11.4	-	-		-
Brazil	4,591,364	21,721	0	0.0		-33,324	0.0	138,105	0	3.0	4,046,827	88.1	406,432	91.1
Canada	149,939	3,965	1,084	28.7		-188	0.7	9,294	8	6.2	129,850	86.6	10,795	92.8
Argentina	664,799	14,595	12,625	277.2		598	1.9	14,376	424	2.2	525,486	79.0	124,937	81.2
Mexico	710,049	5,587	4,786	37.7		103	0.7	74,949	601	10.6	601,611	84.7	33,489	95.3
Peru	776,546	23,658	7,651	233.1		7,651	1.0	31,568	199	4.1	636,489	82.0	108,489	86.0
United States	6,887,294	20,804	37,209	112.4		-1,953	0.5	201,209	1,094	2.9	2,670,256	38.8	4,015,829	41.7
Office States	0,007,234	20,004	37,203	112.4		1,555	0.5	201,203	1,034	2.3	2,070,230	38.8	4,013,023	41.7
Australia	26,980	1,039	8	0.3		-22	0.0	861	2	3.2	24,446	90.6	1,673	93.8
India	5,732,518	4,186	86,508	63.2		3,161	1.5	90,020	1,085	1.6	4,587,613	80.0	1,054,885	81.6
Iran	432,798	5,143	3,605	42.8		-107	0.8	24,840	184	5.7	365,846	84.5	42,112	90.3
Russia	1,117,487	7,622	6,330	43.2		221	0.6	19,720	145	1.8	920,602	82.4	177,165	84.1
Saudi Arabia	331,359	9,532	561	16.1		9	0.2	4,569	27	1.4	313,786	94.7	13,004	96.1
South Africa	665,188	11,138	1,906	31.9		560	0.3	16,206	88	2.4	594,229	89.3	54,753	91.8
	000,100	11,130	1,500	51.5		500	0.5	10,200			55.,225	03.3	5.,,55	31.0

Source: Haver Analytics, sourced from John Hopkins University; AMRO staff calculations.

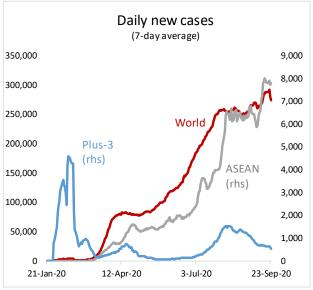
Notes: New cases since previous day. \(\Delta \) feers to percentage change since previous day. Fatality rate measured as deaths per confirmed infections.

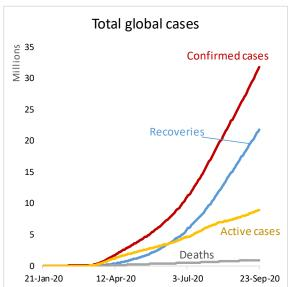
1/ Since January 31, 2020.

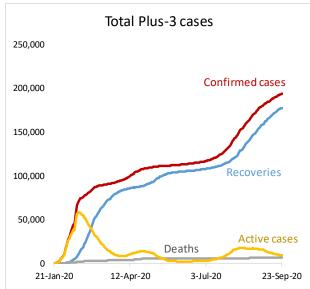
2/ Resolved cases (i.e. non-active cases) to total cases; serves as a proxy for the stage of the cycle.

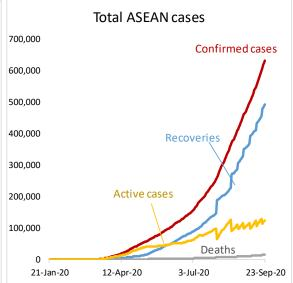


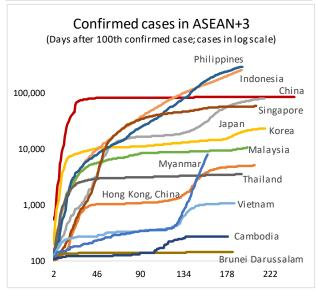
COVID Monitor

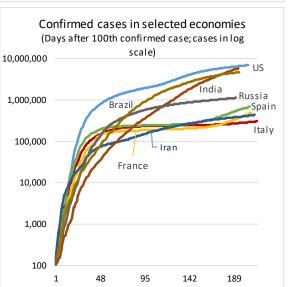












 $Source: Haver\ Analytics, sourced\ from\ John\ Hopkins\ University; AMRO\ staff\ calculations.$