

COVID Monitor

Tuesday, September 15, 2020

Global Coronavirus Cases							
29,190,588 Total Cases							
19,775,100 Recovered Cases (67.7%)	927,245 Deaths (3.2%)						
Active	8,243 Cases 1%)						

ASEAN+3 Coronavirus Cases							
751,465 Total Cases							
608,211 Recovered Cases	20,311 Deaths						
(80.9%)	(2.7%)						
12:	2,943						
Activ	re Cases						
(1	6.4%)						

Plus-3 Coronavirus Cases						
	3,478 I Cases					
170,834	6,557					
Recovered Cases	Deaths					
(90.6%)	(3.5%)					
11	,087					
Activ	e Cases					
(5	.9%)					
(5	.9%)					

ASEAN Coronavirus Cases								
562,987 Total Cases								
437,377 Recovered Cases (77.7%)		13,754 Deaths (2.4%)						
	111,856 Active Cases (19.9%)							

Statistics

- Worldwide confirmed cases <u>surpassed 29 million</u>, with more than 927,000 confirmed deaths.
- <u>Close to 8,500 cases</u> were reported across the **ASEAN+3 region** yesterday.
- The **Philippines** recorded 4,672 new cases <u>and a record 259 new deaths</u> for a total of 4,630 fatalities.
- Myanmar confirmed 180 new cases, an increase of 6%, and 8 new deaths.

News

- Hong Kong has <u>concluded its Universal Community Testing Programme</u>. 1.78 million residents participated, around a quarter of the population, and at least 32 new infections were identified.
- According to an official at China's CDC, a <u>Covid-19 vaccine may be ready for use as early as November</u>. Four Chinese Covid-19 vaccines are currently in Phase 3 trials, of which at least three have already been approved for essential workers under an emergency program.
- A new report studying exposure risk to the coronavirus by the US CDC finds that <u>settings</u> such as restaurants, bars, and cafés seem to pose a higher risk of exposure and transmission, especially when social distancing measures are not or cannot be observed.



COVID Monitor

Overview of Confirmed COVID-19 Cases

Data as of 14/9/2020

	Total	Cases per 1M	New	New Cases per	New Cases	ΔNew	Δ% New	Total	New	Fatality	Total	Recovery	Active
Economy	Cases	Population	Cases	1M Pop.	(7-day avg) ¹	Cases	Cases	Deaths	Deaths	Rate (%)	Recovered	Rate (%) ²	Cases
Global	29,190,588	·	287,835	•		144,118	1.0	927,245	4,508	3.2	19,775,100	67.7	8,488,243
ASEAN+3	751,465		8,468			581	1.1	20,311	397	2.7	608,211	80.9	122,943
Plus-3	188,478		396		A	-182	0.2	6,557	12	3.5	170,834	90.6	11,087
ASEAN	562,987		8,072			763	1.5	13,754	385	2.4	437,377	77.7	111,856
China	85,202	61	8	0.0	۸	-2	0.0	4,634	0	5.4	80,420	94.4	148
Hong Kong, China	4,971	651	14	1.8		-5	0.3	101	1	2.0	4,635	93.2	235
Japan	75,914	604	268	2.1	_~~	-172	0.4	1,455	7	1.9	66,901	88.1	7,558
Korea	22,391	430	106	2.0	_^	-3	0.5	367	4	1.6	18,878	84.3	3,146
Indonesia	221,523	821	3,141	11.6		-495	1.4	8,841	118	4.0	158,405	71.5	54,277
Malaysia	9,946	299	31	0.9		-16	0.3	128	0	1.3	9,203	92.5	615
Philippines	265,888	2,416	4,672	42.5	v	1,319	1.8	4,630	259	1.7	207,504	78.0	53,754
Singapore	57,454	10,076	48	8.4		-1	0.1	27	0	0.0	56,802	98.9	625
Thailand	3,475	51	0	0.0		-2	0.0	58	0	1.7	3,312	95.3	105
Brunei Darussalam	145	322	0	0.0		0	0.0	3	0	2.1	139	95.9	3
Cambodia	275	16	0	0.0		0	0.0	0	0	0.0	274	99.6	1
Lao PDR		3	0	0.0		0		0	0		274		
	23						0.0			0.0		95.7	1
Myanmar	3195 1,063	60 11	180 0	3.4 0.0		-39 -3	6.0 0.0	32 35	8 0	1.0 3.3	790 926	24.7 87.1	2,373 102
Vietnam	1,003	11	U	0.0		-3	0.0	35	U	3.3	920	87.1	102
Belgium	94,306	8,188	851	73.9	^ ~	-126	0.9	9,996	0	10.6	18,737	19.9	65,573
France	404,564	6,225	-		سر <u> </u>	-	-	30,790	55	7.6	72,408	17.9	301,366
Germany	263,222	3,172	1,485	17.9		565	0.6	9,356	2	3.6	234,017	88.9	19,849
Italy	288,761	4,794	1,008	16.7		-448	0.4	35,624	14	12.3	213,950	74.1	39,187
Netherlands	87,194	5,046	1,318	76.3	~~~	151	1.5	6,296	4	7.2	-	-	-
Spain	593,730	12,669	27,404	584.7	_~_~	27.404	4.8	29,848	101	5.0	150,376	25.3	53,521
Switzerland	47,436	5,486	257	29.7		-218	0.5	2,025	4	4.3	39,600	83.5	5,811
United Kingdom	373,555	5,554	2,625	39.0		-713	0.7	46,791	9	12.5	· -	-	· -
	•												
Brazil	4,345,610	20,559	15,155	71.7		387	0.3	132,006	381	3.0	3,770,138	86.8	443,466
Canada	140,098	3,705	1,458	38.6	^	982	1.1	9,229	9	6.6	123,120	87.9	7,749
Chile	436,433	22,429	1,685	86.6		-397	0.4	12,013	64	2.8	407,725	93.4	16,695
Mexico	671,716	5,285	3,335	26.2		-1,073	0.5	71,049	228	10.6	564,053	84.0	36,614
Peru	729,619	22,228	6,787	206.8		625	0.9	30,710	184	4.2	566,796	77.7	132,113
United States	6,512,440	19,672	33,390	100.9		-672	0.5	193,900	412	3.0	2,474,570	38.0	3,843,970
	·												
Australia	26,739	1,029	47	1.8	\sim	6	0.2	816	0	3.1	23,577	88.2	2,346
India	4,846,427	3,539	-	-		-		79,722	1,136	1.6	3,780,107	78.0	986,598
Iran	404,648	4,809	2,619	31.1		530	0.7	23,313	156	5.8	348,013	86.0	33,322
Russia	1,064,438	7,260	5,414	36.9		53	0.5	18,573	56	1.7	876,152	82.3	169,713
Saudi Arabia	326,258	9,385	607	17.5		6	0.2	4,305	37	1.3	303,930	93.2	18,023
South Africa	650,749	10,897	956	16.0	$\overline{}$	-623	0.1	15,499	52	2.4	579,289	89.0	55,961

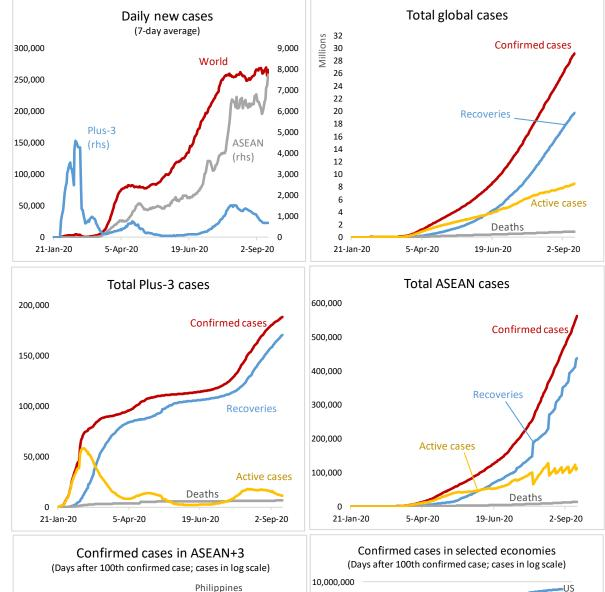
Source: Haver Analytics, sourced from John Hopkins University; AMRO staff calculations.

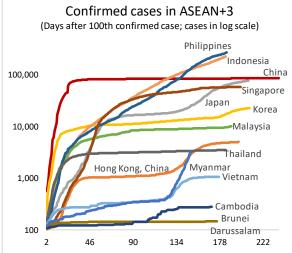
Notes: New cases since previous day. \(\Delta \) wrefers to percentage change since previous day. Fatality rate measured as deaths per confirmed infections. 1/ Since January 31, 2020.

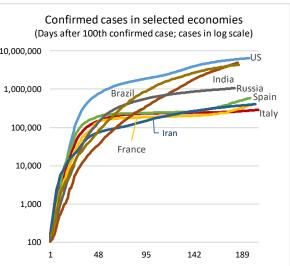
2/ Recovery rate is a proxy for the stage of the cycle.



COVID Monitor







 $Source: Haver \ Analytics, sourced \ from \ John \ Hopkins \ University; AMRO \ staff \ calculations.$