

COVID Monitor

Friday, September 25, 2020

Global Coronavirus Cases							
32,141,225 Total Cases							
22,151,303 Recovered Cases (68.9%)	981,808 Deaths (3.1%)						
9,008 Active (28.	Cases						

ASEAN+3 Coronavirus Cases								
834,								
Total Cases								
676,271	22,317							
Recovered Cases	Deaths							
(81.0%)	(2.7%)							
136,	289							
Active	Cases							
(16.	3%)							

Plus-3 Coronavirus Cases							
194,323 Total Cases							
178,321	6,673						
Recovered Cases	Deaths						
(91.8%)	(3.4%)						
9,32	29						
Active (Cases						
(4.89	%)						

ASEAN Coronavirus Cases							
	640,554 Total Cases						
497,950 Recovered Cases (77.7%)		15,644 Deaths					
(77.778)	126,960 Active Cases (19.8%)	(2.4/0)					

Statistics

- **Worldwide** confirmed cases <u>surpassed 32 million yesterday</u>, while total deaths stood around 981.000.
- Across the **ASEAN+3 region**, at least 8,100 new infections were reported.
- Daily new cases in **Myanmar** continue to increase in triple-digits, pushing <u>its total confirmed</u> <u>case count to at least 8,500</u> as of yesterday. Five additional deaths were also recorded.
- **Korea** saw <u>114 new infections yesterday</u>, slightly easing from the previous day's figure of 125. Of the new cases, 95 cases were community infections while 19 were imported.
- With at least 4,600 new infections yesterday, Indonesia saw a record-high daily increase for the second consecutive day. This brought total confirmed cases to at least 262,000. The death toll also surpassed 10,000 after 128 more fatalities were reported.
- Both France and the United Kingdom reported record-highs in daily new infections
 yesterday, prompting concerns of a new wave sweeping across Europe. The United Kingdom
 reported at least 6,600 new cases yesterday.
- France yesterday recorded at least 16,000 additional infections. This figure came a day after the government announced new restrictions on its major cities, including Paris, in order to slow the spread of the disease.

News

- In **Indonesia**, the Jakarta administration yesterday <u>extended the large-scale social</u> <u>restrictions in the capital to curb virus transmission</u>. The extension will last for another two weeks. Only essential sectors will be allowed to operate at limited capacity.
- China's Sinovac Biotech is reportedly planning to outsource some of the manufacturing of its
 experimental COVID-19 vaccines, in order to make the drug accessible to more economies in
 Latin America. It plans to provide semi-finished products to a partner in Brazil, which will
 complete the rest of the process and supply finished items to the rest of the region.
- Korea will impose tighter social distancing rules during the autumn holidays commencing next week. The new restrictions will apply to at least 11 "high-risk" facilities in the Seoul metropolitan area, including nightclubs and bars. The curbs will be put in place from September 28 until October 11.
- US company Novavax began a late-stage trial of its experimental vaccine today in the United Kingdom. The trials are expected to enrol up to 10,000 participants between the ages of 18 and 84. Early-stage trials of the potential vaccine showed promising results, with subjects producing high levels of antibodies.



COVID Monitor

Overview of Confirmed COVID-19 Cases Data as of 24/9/2020

Economy	Total	Cases per 1M	New	New Cases	New Cases	ΔNew Cases	Δ% New	Total	New	Fatality	Total	Recovery	Active	Resolved
	Cases	Population	Cases	per 1M Pop.	(7-day avg) ¹		Cases	Deaths	Deaths	Rate (%)	Recovered	Rate (%)	Cases	cases (%) ²
Global	32,141,225		361,390			98,642	1.1	981,808	6,704	3.1	22,151,303	68.9	9,008,114	72.0
ASEAN+3	834,877		8,186		مسب	-482	1.0	22,317	203	2.7	676,271	81.0	136,289	71.9
Plus-3	194,323		610		٨	. 239	0.3	6,673	17	3.4	178,321	91.8	9,329	83.7
ASEAN	640,554		7,576			-721	1.2	15,644	186	2.4	497,950	77.7	126,960	81.8
China	85,322	61	8	0.0		. 1	0.0	4,634	0	5.4	80,519	94.4	169	99.8
		662	7	0.0		. 4	0.0	104	0	2.1		94.4	194	
Hong Kong, China	5,056		481								4,758			96.2
Japan	80,490	640		3.8	_~_~	245	0.6	1,540	15	1.9	72,066	89.5	6,884	91.4
Korea	23,455	451	114	2.2	_/	-11	0.5	395	2	1.7	20,978	89.4	2,082	91.1
Indonesia	262,022	971	4,634	17.2		169	1.8	10,105	128	3.9	191,853	73.2	60,064	77.1
Malaysia	10,576	318	71	2.1	<u></u>	-76	0.7	133	0	1.3	9,666	91.4	777	92.7
Philippines	296,755	2,697	2,164	19.7		-638	0.7	5,127	36	1.7	231,928	78.2	59,700	79.9
Singapore	57,654	10,111	15	2.6	<u></u>	. 3	0.0	27	0	0.0	57,333	99.4	294	99.5
Thailand	3,519	52	3	0.0		1	0.1	59	0	1.7	3,360	95.5	100	97.2
mananu	3,313	32		0.0			0.1	33		1.7	3,300	93.3	100	31.2
Brunei Darussalam	146	324	1	2.2		. 1	0.7	3	0	2.1	142	97.3	1	99.3
Cambodia	275	16	0	0.0	1	0	0.0	0	0	0.0	274	99.6	1	99.6
Lao PDR	23	3	0	0.0	*	. 0	0.0	0	0	0.0	22	95.7	1	95.7
Myanmar	8515	160	688	12.9		-180	8.8	155	22	1.8	2381	28.0	5,979	29.8
Vietnam	1,069	11	0	0.0	- A	1	0.0	35	0	3.3	991	92.7	43	96.0
riculani	2,003			0.0		-	0.0			5.5	331	32.,		30.0
Belgium	108,768	9,444	1,881	163.3	_~_/	220	1.8	9,996	0	9.2	19,123	17.6	79,649	26.8
France	511,757	7,874	27,801	427.7		27,801	5.7	31,333	81	6.1	72,408	14.1	408,016	20.3
Germany	281,346	3,391	2,321	28.0		708	0.8	9,436	13	3.4	247,766	88.1	24,144	91.4
Italy	304,323	5,052	1,786	29.7		146	0.6	35,781	23	11.8	221,762	72.9	46,780	84.6
Netherlands	107,899	6,244	2,595	150.2	_~	135	2.5	6,361	17	5.9	-	-	-	-
Spain	704,209	15,026	10,653	227.3		-636	1.5	31,118	84	4.4	150,376	21.4	53,521	92.4
Switzerland	51,492	5,955	391	45.2		-46	0.8	2,061	1	4.0	42,600	82.7	6,831	86.7
United Kingdom	418,889	6,228	6,644	98.8	_~~_	457	1.6	46,791	40	11.2	· -	-		-
Brazil	4,657,702	22,035	66,338	313.8		66,338	1.4	139,808	1,703	3.0	4,102,954	88.1	414,940	91.1
Canada	151,087	3,996	1,148	30.4	^	64	0.8	9,297	3	6.2	130,576	86.4	11,214	92.6
Argentina	678,266	14,890	13,467	295.6		842	2.0	14,766	390	2.2	536,589	79.1	126,911	81.3
Mexico	715,457	5,629	5,408	42.6		622	0.8	75,439	490	10.5	605,796	84.7	34,222	95.2
Peru	782,695	23,845	6,149	187.3		-1,502	0.8	31,870	302	4.1	636,489	81.3	114,336	85.4
United States	6,930,194	20,934	42,900	129.6	_~~~	5,691	0.6	202,112	903	2.9	2,710,183	39.1	4,017,899	42.0
Australia	27,000	1,039	20	0.8		12	0.1	869	8	3.2	24,521	90.8	1,610	94.0
India	5,815,374	4,246	82,856	60.5		-3,652	1.4	91,149	1,129	1.6	4,674,987	80.4	1,049,238	82.0
Iran	436,319	5,185	3,521	41.8	_~~~	-84	0.8	25,015	175	5.7	367,829	84.3	43,475	90.0
Russia	1,123,976	7,666	6,489	44.3		159	0.6	19,867	147	1.8	926,663	82.4	177,446	84.2
Saudi Arabia	331,857	9,546	498	14.3		-63	0.2	4,599	30	1.4	314,793	94.9	12,465	96.2
South Africa	667,049	11.170	1.861	31.2	\sim	-45	0.3	16,283	77	2.4	595,916	89.3	54,850	91.8

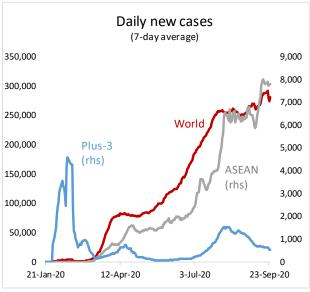
Source: Haver Analytics, sourced from John Hopkins University; AMRO staff calculations.

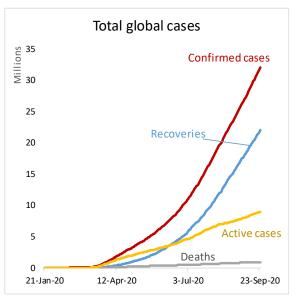
Notes: New cases since previous day. \(\Delta \) feffers to percentage change since previous day. Fatality rate measured as deaths per confirmed infections. 1/ Since January 31, 2020.

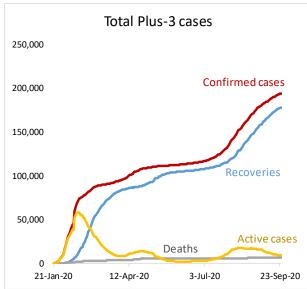
2/ Resolved cases (i.e. non-active cases) to total cases; serves as a proxy for the stage of the cycle.

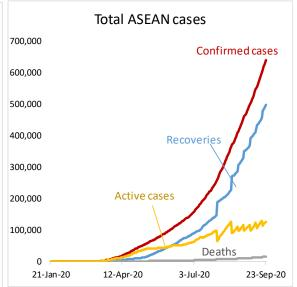


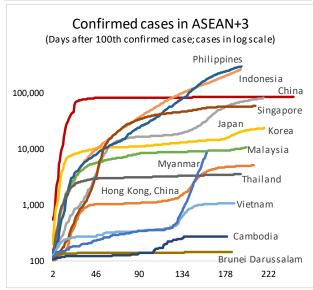
COVID Monitor

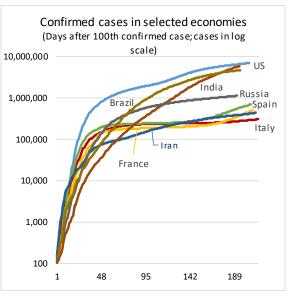












Source: Haver Analytics, sourced from John Hopkins University; AMRO staff calculations.