

COVID Monitor

Thursday, October 01, 2020

Global Coronavirus Cases

33,881,272
Total Cases

23,551,788
Recovered Cases
(69.5%)

9,316,504
Active Cases
(27.5%)

ASEAN+3 Coronavirus Cases							
884,152 Total Cases							
727,075 Recovered Cases (82.2%)	23,543 Deaths (2.7%)						
	33,534 ctive Cases (15.1%)						

Plus-3 Coronavirus Cases							
	197,979 Total Cases						
182,602	6,729 Deaths						
(92.2%)	(3.4%)						
	8,648						
A	ctive Cases						
	(4.4%)						

ASEAN Coronavirus Cases							
686, Total							
544,473 Recovered Cases (79.3%)	16,814 Deaths (2.5%)						
124, Active (18.	Cases						

Statistics

- Worldwide confirmed cases stood at 33.9 million yesterday.
- Across the **ASEAN+3 region**, <u>around 8,400 new cases were reported yesterday</u>, higher than the previous day's tally.
- Daily new infections in **Myanmar** <u>reached nearly 950 yesterday</u>. Total confirmed cases have surpassed 13,000, along with 310 total fatalities after 26 new deaths were reported.
- Indonesia's daily new cases went above 4,000 for the second-straight day yesterday. Total cases reached above 287,000. At least 130 new deaths were also reported yesterday, slightly higher than the previous day's figure.
- The Philippines saw around 2,400 new infections yesterday, slightly higher than the previous day's tally, but still the second day of seeing less than 3,000 cases. Total confirmed cases stood close to 312,000. It also saw at least 50 additional deaths.
- Total confirmed cases in India <u>surpassed 6.3 million yesterday</u>, after more than 86,000 new <u>infections</u> were reported. The death toll also increased to nearly 99,000, after at least 1,000 new deaths were recorded.

News

- **US** biotech firm Moderna yesterday said that <u>it is unlikely to seek emergency use</u> <u>authorisation for its COVID-19 vaccine candidate before the US presidential elections</u>, and that it can only provide enough safety data by the 25th of November. Moderna's candidate is one of the 11 experimental vaccines in the world that are in final-stage trials.
- In Japan, the government's plan to offer free COVID-19 vaccinations to all citizens appears to be well underway. The new policy of free COVID-19 vaccinations will reportedly be unveiled at a meeting of the health ministry advisory panel, as early as next week.
- **Singapore** will be <u>relaxing travel rules on some visitors</u> from **Australia**—excluding from the state of Victoria—as well as from **Vietnam**, <u>beginning the 8th of October</u>. Starting today, short-term visitors from both sources may apply for an Air Travel Pass to seek entry into Singapore. This follows similar arrangements with Brunei Darussalam and New Zealand.
- Despite the high level of daily new cases, India's federal government today <u>allowed states to</u> reopen schools and other educational institutions in a phased manner beginning the 15th of October. It also issued guidelines allowing cinemas and movie theatres to reopen by the same date, although these must operate at 50 percent capacity.



COVID Monitor

Overview of Confirmed COVID-19 Cases

Data as of 30/9/2020

	Total	C 414	Nev	Nam Caraa	Nam Casas		Δ% New	Tatal	Mann	Fatality	Total	Deservery	Active	Resolved
Economy	Cases	Cases per 1M Population	New Cases	New Cases per 1M Pop.	New Cases (7-day avg) ¹	ΔNew Cases	Δ% New Cases	Total Deaths	New Deaths	Fatality Rate (%)	Total Recovered	Recovery Rate (%)	Cases	cases (%) ²
Global	33,881,272		239,719			-48,219	0.7	1,012,980	5,225	3.0	23,551,788	69.5	9,316,504	72.5
ASEAN+3	884,152		8,403			768	1.0	23,543	232	2.7	727,075	82.2	133,534	72.4
Plus-3	197,979		663		A	-11	0.3	6,729	9	3.4	182,602	92.2	8,648	84.9
ASEAN	686,173		7,740		-	779	1.1	16,814	223	2.5	544,473	79.3	124,886	83.3
China	85,412	61	9	0.0	٨	-10	0.0	4,634	0	5.4	80,587	94.4	191	99.8
Hong Kong, China	5,087	666	8	1.0		. 4	0.2	105	0	2.1	4,827	94.9	155	97.0
Japan	83,591	665	569	4.5	~~~	31	0.7	1,575	7	1.9	75,522	90.3	6,494	92.2
Korea	23,889	459	77	1.5	<u> </u>	-36	0.3	415	2	1.7	21,666	90.7	1,808	92.4
Indonesia	287,008	1,064	4,284	15.9		282	1.5	10,740	139	3.7	214,947	74.9	61,321	78.6
Malaysia	11,224	338	89	2.7		-12	0.8	136	2	1.2	9,967	88.8	1,121	90.0
Philippines	311,694	2,833	2,391	21.7		376	0.8	5,504	56	1.8	253,488	81.3	52,702	83.1
Singapore	57,765	10,131	23	4.0	~~_	4	0.0	27	0	0.0	57,488	99.5	250	99.6
Thailand	3,569	52	5	0.1	_	. 0	0.1	59	0	1.7	3,379	94.7	131	96.3
Brunei Darussalam	146	324	0	0.0		. 0	0.0	3	0	2.1	142	97.3	1	99.3
Cambodia	277	17	0	0.0	1 4	. 0	0.0	0	0	0.0	275	99.3	2	99.3
Lao PDR	277	3	0	0.0		. 0	0.0	0	0	0.0	2/3	95.7	1	95.7
Myanmar	13373	251	948	17.8		154	7.6	310	26	2.3	3755	28.1	9,308	30.4
Vietnam	1,094	11	0	0.0		-17	0.0	35	0	3.2	1,010	92.3	9,506 49	95.5
vietilalli	1,094	- 11	0	0.0		-1/	0.0	33	0	5.2	1,010	92.5	49	95.5
Belgium	118,452	10,285	1,337	116.1	_~_/	-425	1.1	10,016	15	8.5	19,454	16.4	88,982	24.9
France	576,907	8,876	12,217	188.0		359	2.2	31,769	58	5.5	79,128	13.7	466,010	19.2
Germany	292,913	3,530	2,442	29.4		602	0.8	9,495	12	3.2	256,861	87.7	26,557	90.9
Italy	314,861	5,227	1,850	30.7		203	0.6	35,894	19	11.4	227,704	72.3	51,263	83.7
Netherlands	125,988	7,291	3,368	194.9		-3,612	2.7	6,457	14	5.1	4,019	-	29,404	76.7
Spain	769,188	16,412	20,922	446.4	I_^^	20,922	2.8	31,791	380	4.1	150,376	19.5	53,521	93.0
Switzerland	53,282	6,162	411	47.5		186	0.8	2,074	5	3.9	42,700	80.1	8,508	84.0
United Kingdom	455,846	6,778	7,117	105.8	_~	-39	1.6	46,791	71	10.3	-	-	-	-
Brazil	4,810,935	22,760	33,413	158.1		1,355	0.7	143,952	1,031	3.0	4,274,774	88.9	392,209	91.8
Canada	161,107	4,261	2,116	56.0	_^_	344	1.3	9,346	6	5.8	137,181	85.1	14,580	91.0
Argentina	751,001	16,487	14,392	316.0		915	2.0	16,937	418	2.3	594,645	79.2	139,419	81.4
Mexico	743,216	5,848	5,053	39.8		607	0.7	77,646	483	10.4	628,007	84.5	37,563	94.9
Peru	811,768	24,731	3,054	93.0		-358	0.4	32,396	72	4.0	676,925	83.4	102,447	87.4
United States	7,180,411	21,690	42,479	128.3		1,496	0.6	206,200	937	2.9	2,840,688	39.6	4,133,523	42.4
Australia	27,096	1,043	18	0.7		-5	0.1	888	2	3.3	24,782	91.5	1,426	94.7
India	6,312,584	4,609	86,821	63.4		6,349	1.4	98,678	1,181	1.6	5,187,825	82.2	1,027,262	83.7
Iran	457,219	5,433	3,582	42.6		-95	0.8	26,169	183	5.7	380,956	83.3	50,094	89.0
Russia	1,170,799	7,985	8,371	57.1		242	0.7	20,630	174	1.8	954,788	81.6	195,381	83.3
Saudi Arabia	334,605	9,625	418	12.0		-121	0.1	4,768	29	1.4	319,154	95.4	10,683	96.8
South Africa	674,339	11,292	1,767	29.6		864	0.3	16,734	67	2.5	608,112	90.2	49,493	92.7

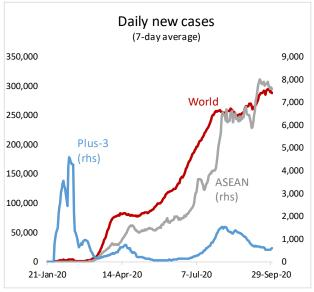
Source: Haver Analytics, sourced from John Hopkins University; AMRO staff calculations.

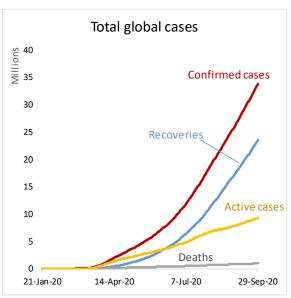
Notes: New cases since previous day. \(\Delta \rightarrow \text{refers to percentage change since previous day. Fatality rate measured as deaths per confirmed infections. \(\text{1/ Since January 31, 2020.} \)

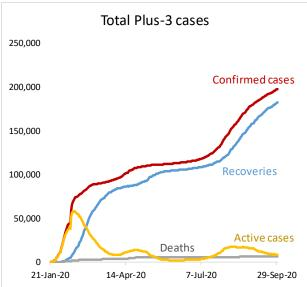
^{2/} Resolved cases (i.e. non-active cases) to total cases; serves as a proxy for the stage of the cycle.

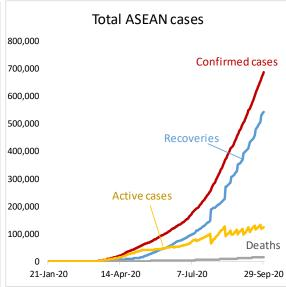


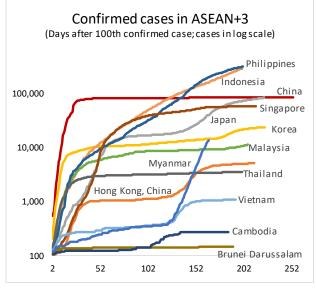
COVID Monitor

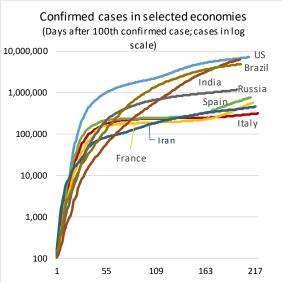












Source: Haver Analytics, sourced from John Hopkins University; AMRO staff calculations.