

COVID Monitor

Thursday, October 15, 2020

38,442,524
Total Cases

26,596,591
Recovered Cases
(69.2%)
10,754,469
Active Cases
(28.0%)

ASEAN+3 Coronavirus Cases

1,009,771
Total Cases

841,195
Recovered Cases
(83.3%)
26,453
Deaths
(2.6%)
142,123
Active Cases
(14.1%)

Plus-3 Coronavirus Cases

206,505
Total Cases

191,332
Recovered Cases
(92.7%)

8,349
Active Cases
(4.0%)

ASEAN Coronavirus Cases

803,266
Total Cases

649,863
Recovered Cases
(80.9%)
133,774
Active Cases
(16.7%)

Statistics

- More than 1 million cases have been confirmed in total across the ASEAN+3 region.
- Hong Kong reported <u>no new cases</u> yesterday, the first time since mid-July.
- Indonesia confirmed more than 4,000 new cases and 129 new deaths.
- The **Philippines** reported <u>less than 1,900 cases for the second straight day</u> for the first time since end-July.
- **Myanmar's** new cases continue to fall, with <u>888 new cases</u> reported yesterday. It is the first daily tally below 1,000 new cases in nine days.
- The second wave across Europe continues to spread. Both Germany and Italy reported <u>a</u>
 record of more than 7,000 new cases yesterday, surpassing their respective previous daily
 records set in March.

News

- China and the Philippines have agreed to set up a <u>fast-track lane for urgently needed</u> <u>personnel exchanges</u>. The fast lane will help the movement of personnel involved in business and trade, infrastructure, logistics, production and technical services, with due safeguards in place.
- Singapore and Hong Kong have reportedly reached a <u>preliminary agreement on a travel</u> <u>bubble</u> which could include leisure travel. No details have been announced yet, but the agreement might start later this year.
- To contain its second wave, **France** has declared a <u>public health state of emergency</u> and implemented a curfew from 9pm to 6am in several cities, starting on Saturday.
- In **Germany**, <u>tighter measures have been announced in hard-hit regions</u>, including the closure of bars and restaurants past 11pm, restricting social gatherings, and extending the use of mask.



COVID Monitor

Overview of Confirmed COVID-19 Cases Data as of 14/10/2020

	Total	Cases per 1M	New	N G	N Court		Δ% New	Total 1		Fatality	Total	Recovery	Active	Resolved cases
Economy	Cases	Population	New Cases	New Cases per 1M Pop.	New Cases (7-day avg) ¹	ΔNew Cases	Cases	Total Deaths	New Deaths	Rate (%)	Total Recovered	Rate (%)	Cases	(%) ²
Global	38,442,524	, opulation	312,718	2	(, au, a, a,	-15,562	0.8	1,091,464	5,323	2.8	26,596,591	69.2	10,754,469	72.0
ASEAN+3	1,009,771		8,164			-51	0.8	26,453	261	2.6	841,195	83.3	142,123	72.0
Plus-3	206,505		651		Λ -	. 38	0.3	6,824	12	3.3	191,332	92.7	8,349	85.9
ASEAN	803,266		7,513			-89	0.9	19,629	249	2.4	649,863	80.9	133,774	84.6
100000	555,255		1,020								0.0,000			50
China	85,622	61	11	0.0	Λ	9	0.0	4,634	0	5.4	80,742	94.3	246	99.7
Hong Kong, China	5,201	681	0	0.0		8	0.0	105	0	2.0	4,932	94.8	164	96.8
Japan	90,694	721	541	4.3	_~~~	40	0.6	1,646	11	1.8	82,576	91.0	6,472	92.9
Korea	24,988	480	99	1.9		. 15	0.4	439	1	1.8	23,082	92.4	1,467	94.1
Indonesia	344,749	1,277	4,127	15.3		221	1.2	12,156	129	3.5	267,851	77.7	64,742	81.2
Malaysia	17,540	528	660	19.9		0	3.9	167	4	1.0	11,605	66.2	5,768	67.1
Philippines	346,536	3,149	1,823	16.6		-74	0.5	6,449	77	1.9	293,860	84.8	46,227	86.7
Singapore	57,889	10,152 54	5 0	0.9		. 1	0.0	28	0	0.0	57,752	99.8	109	99.8
Thailand	3,652	54	0	0.0		9	0.0	59	0	1.6	3,457	94.7	136	96.3
Brunei Darussalam	147	326	1	2.2	Å	. 1	0.7	3	0	2.0	143	97.3	1	99.3
Cambodia	283	17	0	0.0	,	. 0	0.0	0	0	0.0	278	98.2	5	98.2
Lao PDR	23	3	0	0.0	M	. 0	0.0	0	0	0.0	22	95.7	1	95.7
Myanmar	31,325	587	888	16.6		-235	2.9	732	39	2.3	13866	44.3	16,727	46.6
Vietnam	1,122	12	9	0.1	- A	. 6	0.8	35	0	3.1	1,029	91.7	58	94.8
											,			
Belgium	181,511	15,760	8,271	718.2		911	4.8	10,278	34	5.7	-	-	-	-
France	788,117	12,126	21,696	333.8		379	2.8	32,788	74	4.2	-	-	-	-
Germany	344,487	4,152	7,173	86.4		2,709	2.1	9,716	34	2.8	283,656	82.3	51,115	85.2
Italy	372,799	6,189	7,332	121.7	\sim	1,434	2.0	36,289	43	9.7	244,065	65.5	92,445	75.2
Netherlands	201,942	11,686	7,351	425.4		-102	3.8	6,720	31	3.3	-	-	-	-
Spain	908,056	19,376	11,970	255.4		4,852	1.3	33,413	209	3.7	150,376	16.6	53,521	94.1
Switzerland	68,704	7,945	2,823	326.5	_^_	1,378	4.3	2,109	6	3.1	49,800	72.5	16,795	75.6
United Kingdom	657,459	9,776	19,751	293.7		2,501	3.1	46,791	137	7.1	-	-	-	-
- "														
Brazil	5,140,863	24,321	27,235	128.8		17,015	0.5	151,747	749	3.0	4,526,393	88.0	462,723	91.0
Canada	192,064	5,079	2,575	68.1		-1,536	1.4	9,719	12	5.1	162,064	84.4	20,281	89.4
Argentina	931,967	20,460	14,932	327.8		1,627	1.6	24,921	349	2.7	751,146	80.6	155,900	83.3
Mexico	829,396	6,526	4,056	31.9		-239	0.5	84,898	478	10.2	703,489	84.8	41,009	95.1
Peru	853,974	26,017	58,443	176.5		-2,803 6,442	0.7	33,419	0 981	3.9 2.8	753,959	88.3 40.2	66,596	92.2 42.9
United States	7,855,837	23,730	58,443	1/6.5	_~	0,442	0.7	216,047	981	2.8	3,155,794	40.2	4,483,996	42.9
Australia	27,357	1,053	20	0.8	^ _	7	0.1	904	0	3.3	25,047	91.6	1,406	94.9
India	7,307,097	5,335	67,708	49.4		4,199	0.9	110,586	0	1.5	6,301,927	86.2	894,584	87.8
Iran	513,219	6,099	4,830	57.4		722	1.0	29,349	279	5.7	414,831	80.8	69,039	86.5
Russia	1,332,824	9,090	14,041	95.8	_	351	1.1	23,069	235	1.7	1,035,141	77.7	274,614	79.4
Saudi Arabia	340,590	9,797	501	14.4		. 27	0.1	5,108	21	1.5	326,820	96.0	8,662	97.5
South Africa	696,414	11,661	1,877	31.4		. 699	0.3	18,151	123	2.6	626,898	90.0	51,365	92.6

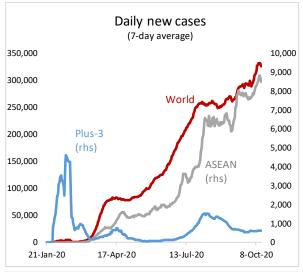
Source: Haver Analytics, sourced from John Hopkins University; AMRO staff calculations.

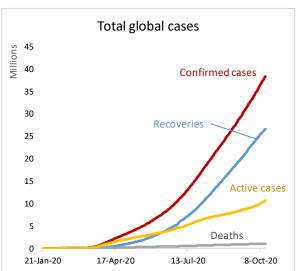
Notes: New cases since previous day. \(\Delta \) fefers to percentage change since previous day. Fatality rate measured as deaths per confirmed infections. 1/ Since January 31, 2020.

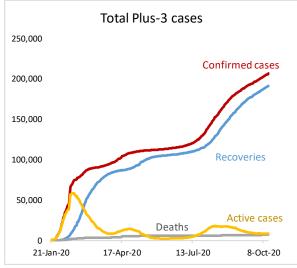
2/ Resolved cases (i.e. non-active cases) to total cases; serves as a proxy for the stage of the cycle.

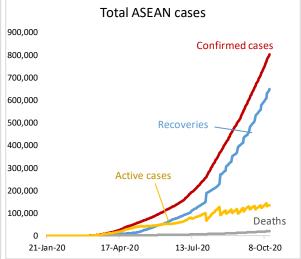


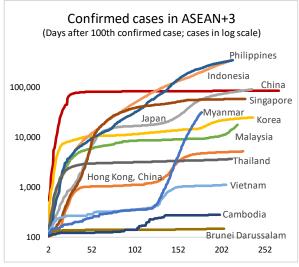
COVID Monitor

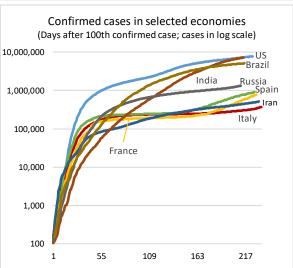












 $Source: Haver\ Analytics, sourced\ from\ John\ Hopkins\ University; AMRO\ staff\ calculations.$