

COVID Monitor

Tuesday, October 06, 2020

Global Coronavirus Cases							
35,414,612 Total Cases							
24,668,788 Recovered Cases (69.7%)	1,043,061 Deaths (2.9%)						
9,702 Active (27.	Cases						

ASEAN+3 Coronavirus Cases							
927,313 Total Cases							
769,701 Recovered Cases (83.0%)	24,561 Deaths (2.6%)						
133, Active (14.3	Cases						

Plus-3 Coronavirus Cases						
200,872 Total Cases						
185,648 Recovered Cases (92.4%)	6,763 Deaths (3.4%)					
8,461 Active Cases (4.2%)						

ASEAN Coronavirus Cases							
	726,441 Total Cases						
584,053 Recovered Cases (80.4%)		17,798 Deaths (2.5%)					
	124,590 Active Cases (17.2%)						

Statistics

- Worldwide confirmed cases stood at 35.4 million yesterday.
- Across the **ASEAN+3 region**, around <u>7,700 new cases were reported yesterday</u>, slightly lower than the previous day.
- New infections in Myanmar reached 987 yesterday, easing slightly from the previous day. Its
 confirmed cases stood around 18,780, while total deaths increased to 444, after 32 more
 fatalities were reported.
- Malaysia reported <u>432 new infections yesterday</u>, a record daily high, pushing its total cases to above 12,800. Of the new cases, only three were imported. The state of Kedah reported more than half of the new cases, followed by Sabah.
- **Indonesia** saw around <u>3,600 new cases yesterday</u>, slightly lower than the previous day's tally. Total cases stood above 307,000, while the death toll increased to more than 11,250.
- Daily new infections in **Russia** rose to nearly 10,800 yesterday, an increase from the previous day, and the highest since the middle of May. Of the new cases, at least 3,500 were from capital Moscow. Total confirmed cases stood at 1.22 million.
- India's daily new infections fell below 70,000 yesterday, the lowest since the last week of August. Total confirmed cases stood at 6.7 million.

News

- The United States' Centers for Disease Control and Prevention (CDC) in a guidance yesterday acknowledged that <u>COVID-19 can spread via airborne transmission</u>. This comes a few weeks after the CDC initially published a similar warning in its website, which was taken down after two days. According to the agency, there was evidence that those sick with the virus may have infected other people <u>as far as 6 feet away</u>, especially in poorly ventilated, enclosed spaces that keep the virus lingering in the air.
- **US** President Trump returned to the White House yesterday, after three nights of staying in a military hospital for COVID-19. The president, who still has not fully recovered from the infection, urged Americans to "get out there" and to not be afraid of the virus.
- Russia is <u>fast-tracking the approval of its second COVID-19 vaccine</u>, <u>called EpiVacCorona</u>. The health ministry is expecting <u>to approve the vaccine</u> being developed by the State Research Center of Virology and Biotechnology VECTOR—formerly known for biological warfare research—<u>by the middle of this month</u>. Authorities are reportedly reviewing the vaccine now for "safety and quality." Russia's first vaccine, Sputnik V, was approved last August.



COVID Monitor

Overview of Confirmed COVID-19 Cases Data as of 5/10/2020

Economy	Total	Cases per 1M	New	New Cases	New Cases	ΔNew	Δ% New	Total	New	Fatality	Total	Recovery	Active	Resolved
Loonomy	Cases	Population	Cases	per 1M Pop.	(7-day avg) ¹	Cases	Cases	Deaths	Deaths	Rate (%)	Recovered	Rate (%)	Cases	cases (%) ²
Global	35,414,612		264,144			16,323	0.8	1,043,061	6,120	2.9	24,668,788	69.7	9,702,763	72.6
ASEAN+3	927,313		7,705		سرسب	-1,554	0.8	24,561	202	2.6	769,701	83.0	133,051	72.5
Plus-3	200,872		379		٠	-120	0.2	6,763	4	3.4	185,648	92.4	8,461	85.7
ASEAN	726,441		7,326			-1,434	1.0	17,798	198	2.5	584,053	80.4	124,590	84.2
China	85,482	61	12	0.0	^	-8	0.0	4,634	0	5.4	80,630	94.3	218	99.7
Hong Kong, China	5,124	671	11	1.4		6	0.2	105	0	2.0	4,864	94.9	155	97.0
Japan	86,027	684	281	2.2	<u>~~~</u>	-120	0.3	1,602	4	1.9	78,071	90.8	6,354	92.6
Korea	24,239	466	75	1.4	<u>ــــــــــــــــــــــــــــــــــــ</u>	2	0.3	422	0	1.7	22,083	91.1	1,734	92.8
Indonesia	307,120	1,138	3,622	13.4		-370	1.2	11,253	102	3.7	232,593	75.7	63,274	79.4
Malaysia	12,813	386	432	13.0		139	3.5	137	0	1.1	10,340	80.7	2,336	81.8
Philippines	324,762	2,951	2,265	20.6		-902	0.7	5,840	64	1.8	273,123	84.1	45,799	85.9
Singapore	57,819	10,140	7	1.2		-5	0.0	27	0	0.0	57,597	99.6	195	99.7
Thailand	3,600	53	10	0.1		5	0.3	59	0	1.6	3,390	94.2	151	95.8
	-,										.,			
Brunei Darussalam	146	324	0	0.0		0	0.0	3	0	2.1	142	97.3	1	99.3
Cambodia	280	17	2	0.1	_11_	2	0.7	0	0	0.0	276	98.6	4	98.6
Lao PDR	23	3	0	0.0		0	0.0	0	0	0.0	22	95.7	1	95.7
Myanmar	18,781	352	987	18.5		-304	5.5	444	32	2.4	5548	29.5	12,789	31.9
Vietnam	1,097	11	1	0.0		1	0.1	35	0	3.2	1,022	93.2	40	96.4
Belgium	132,203	11,479	1,968	170.9	_~_~	-644	1.5	10,078	14	7.6	19,712	14.9	102,413	22.5
France	636,196	9,789	34,225	526.6		34,225	5.7	32,096	144	5.0	80,394	12.6	523,706	17.7
Germany	304,673	3,672	3,100	37.4		1,554	1.0	9,554	21	3.1	265,624	87.2	29,495	90.3
Italy	327,586	5,439	2,257	37.5	_~	-321	0.7	36,002	16	11.0	232,681	71.0	58,903	82.0
Netherlands	141,258	8,174	32	1.9	بــــــــــــــــــــــــــــــــــــــ	-4,000	0.0	6,509	1	4.6	4,492	-	29,404	79.2
Spain	813,412	17,356	23,480	501.0		23,480	3.0	32,225	139	4.0	150,376	18.5	53,521	93.4
Switzerland	55,932	6,468	1,548	179.0		1,548	2.8	2,078	1	3.7	45,800	81.9	8,054	85.6
United Kingdom	518,222	7,705	12,603	187.4	_~	-10,362	2.5	46,791	19	9.0	-	-	-	-
Brazil	4,927,235	23,310	11,946	56.5		3,490	0.2	146,675	323	3.0	4,397,882	89.3	382,678	92.2
Canada	4,927,235 171,384	4,532	2,883	76.2	~ · ·	3,490 742	1.7	9,560	323 27	5.6	144,653	84.4	382,678 17,171	90.0
Argentina	809,728	17,776	11,242	246.8		3,574	1.4	21,468	450	2.7	649,017	80.2	139,243	82.8
Mexico	789,780	6,214	28,115	221.2	-	24,403	3.7	81,877	2,789	10.4	670,034	84.8	37,869	95.2
Peru	828,169	25,231	6,605	201.2		6,605	0.8	32,742	133	4.0	706,223	85.3	89,204	89.2
United States	7,401,947	22,359	35,668	107.7		-2,809	0.5	209,410	373	2.8	2,935,142	39.7	4,257,395	42.5
Office States	7,401,547	22,333	33,000	107.7		2,003	0.5	203,410	373	2.0	2,333,142	33.7	4,237,333	72.3
Australia	27,173	1,046	25	1.0		12	0.1	895	1	3.3	24,890	91.6	1,388	94.9
India	6,685,082	4,881	61,267	44.7		-13,175	0.9	102,685	884	1.5	5,586,703	83.6	995,694	85.1
Iran	475,674	5,653	3,902	46.4	_~~~~	249	0.8	27,192	235	5.7	392,293	82.5	56,189	88.2
Russia	1,219,796	8,320	10,757	73.4		381	0.9	21,375	115	1.8	978,610	80.2	219,811	82.0
Saudi Arabia	336,766	9,687	379	10.9		-11	0.1	4,898	23	1.5	322,055	95.6	9,813	97.1
South Africa	682,215	11,424	926	15.5		-647	0.1	17,016	40	2.5	615,684	90.2	49,515	92.7

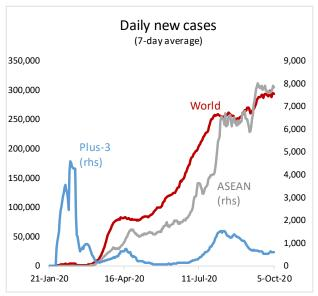
Source: Haver Analytics, sourced from John Hopkins University; AMRO staff calculations.

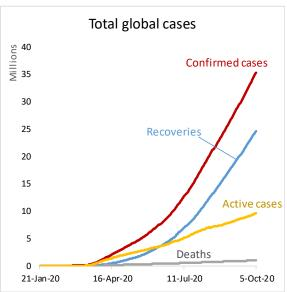
Notes: New cases since previous day. \(\Delta \) feers to percentage change since previous day. Fatality rate measured as deaths per confirmed infections. 1/ Since January 31, 2020.

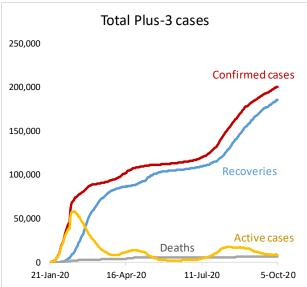
2/ Resolved cases (i.e. non-active cases) to total cases; serves as a proxy for the stage of the cycle.

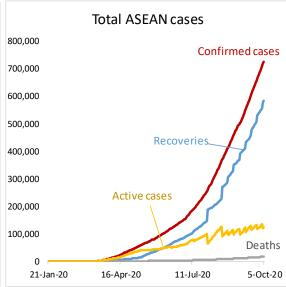


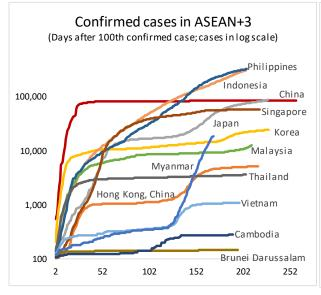
COVID Monitor

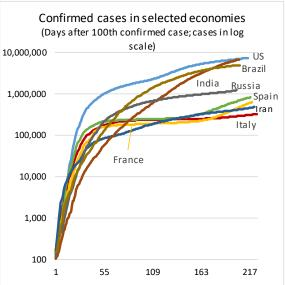












 $Source: Haver\ Analytics, sourced\ from\ John\ Hopkins\ University; AMRO\ staff\ calculations.$