

COVID Monitor

Friday, October 09, 2020

Global Coronavirus Cases

36,445,067
Total Cases

25,377,776
1,060,913
Recovered Cases
(69.6%)
10,006,378
Active Cases
(27.5%)

ASEAN+3 Coronavirus Cases							
955,110 Total Cases							
785,645	25,238						
Recovered Cases	Deaths						
(82.3%)	(2.6%)						
144,	227						
Active	Cases						
(15.:	1%)						

Plus-3 Coronavirus Cases								
202,837 Total Cases								
187,809	6,784							
Recovered Cases	Deaths							
(92.6%)	(3.3%)							
8,244	4							
Active Ca	ses							
(4.1%)								

ASEAN Coronavirus Cases							
752,273 Total Cases							
	18,454 Deaths (2.5%)						
135,983 Active Cases (18.1%)							
	752,273 Total Cases 135,983 Active Cases						

Statistics

- **Worldwide** confirmed cases <u>stood at 36.4 million yesterday</u>, while total fatalities increased to 1.06 million.
- Across the **ASEAN+3 region**, around <u>9,200 new cases were reported yesterday</u>, marking the second-straight day of the region reporting at least 9,000 daily new cases.
- Daily new infections in **Myanmar** <u>remained above 1,000 for the third-straight day.</u> It saw 1,012 new infections yesterday, with 25 additional deaths. The death toll increased 535.
- Malaysia saw <u>daily new infections ease for the second-straight day, after it reported 375 new cases yesterday</u>. Of the new cases, only four were imported. Its total confirmed cases has surpassed 14,000, and total deaths increased to nearly 150.
- Indonesia saw another daily high in its new infections yesterday, after reporting 4,850 new cases. This pushed total confirmed cases to above 320,000. New deaths reached 108 yesterday, higher than the previous day's tally, and taking the death toll to nearly 11,600.
- Russia yesterday saw nearly 11,500 new cases, almost breaching the all-time daily high
 reported in early May. Total confirmed cases stood at 1.3 million, while total fatalities
 increased to around 22,000 after more than 180 new deaths.

News

- China has formally joined today the World Health Organization-led COVAX facility. Its foreign ministry in a statement affirmed that it has sufficient vaccine manufacturing capabilities, and will prioritize the distribution of the vaccines to developing economies when these are ready. The COVAX facility aims to supply at least 2 billion doses of vaccines to low- and middle-income economies by the end of next year.
- The physician for **US** President Trump has confirmed that the president has completed his course of COVID-19 treatments, and had remained stable since returning to the White House last Monday. The president is likely to return to attending public events as soon as tomorrow.
- In the **United States**, drugmaker Regeneron has submitted an application to the US Food and Drug Administration for emergency approval of its experimental antibody cocktail, which had been administered to President Trump. The company said that the initial access to the treatment, if approved, is extremely limited—with only enough doses for 50,000 patients—until production is ramped up.



COVID Monitor

Overview of Confirmed COVID-19 Cases Data as of 8/10/2020

	Total	Cases per 1M	New	New Cases	New Cases	ΔNew	Δ% New	Total	New	Fatality	Total	Recovery	Active	Resolved
Economy	Cases	Population	Cases	per 1M Pop.	(7-day avg) ¹	Cases	Cases	Deaths	Deaths	Rate (%)	Recovered	Rate (%)	Cases	cases (%) ²
Global	36,445,067		288,841			-63,619	0.8	1,060,913	5,230	2.9	25,377,776	69.6	10,006,378	72.5
ASEAN+3	955,110		9,220		A	-618	1.0	25,238	286	2.6	785,645	82.3	144,227	72.5
Plus-3	202,837		735		A	147	0.4	6,784	4	3.3	187,809	92.6	8,244	84.9
ASEAN	752,273		8,485			-765	1.1	18,454	282	2.5	597,836	79.5	135,983	83.4
China	85,521	61	23	0.0	A	14	0.0	4,634	0	5.4	80,676	94.3	211	99.8
Hong Kong, China	5,161	676	18	2.4		7	0.3	105	0	2.0	4,890	94.7	166	96.8
Japan	87,679	697	640	5.1	_~~	141	0.7	1,617	3	1.8	79,674	90.9	6,388	92.7
Korea	24,476	470	54	1.0	л	-15	0.2	428	1	1.7	22,569	92.2	1,479	94.0
Indonesia	320,564	1,188	4,850	18.0		312	1.5	11,580	108	3.6	244,060	76.1	64,924	79.7
Malaysia	14,368	432	375	11.3	ر	-114	2.7	146	5	1.0	10,519	73.2	3,703	74.2
Philippines	331,869	3,016	2,232	20.3		-572	0.7	6,069	144	1.8	274,318	82.7	51,482	84.5
Singapore	57,849	10,145	9	1.6	_~~_	-1	0.0	27	0	0.0	57,668	99.7	154	99.7
Thailand	3,628	53	6	0.1		-1	0.2	59	0	1.6	3,441	94.8	128	96.5
2	446	224		0.0	•		0.0			2.4	442	07.0		100.0
Brunei Darussalam	146	324	0	0.0		0	0.0	3	0	2.1	143	97.9	0	100.0
Cambodia	281	17	0	0.0		-1	0.0	0	0	0.0	276	98.2	5	98.2
Lao PDR	23	3	0	0.0		0	0.0	0	0	0.0	22	95.7	1	95.7
Myanmar	22,445	420	1,012	19.0		-388	4.7	535	25	2.4	6366	28.4	15,544	30.7
Vietnam	1,100	11	1	0.0	~~~	0	0.1	35	0	3.2	1,023	93.0	42	96.2
Belgium	143,596	12,468	5,728	497.4	_ ,	2,151	4.2	10,126	18	7.1	19,981	13.9	113,489	21.0
France	682,192	10,496	18,014	277.2		367	2.7	32,295	76	4.7	81,886	12.0	568,011	16.7
Germany	315,941	3,808	4,804	57.9		794	1.5	9,582	0	3.0	271,960	86.1	34,436	89.1
Italy	338,398	5,618	4,458	74.0		794	1.3	36,083	22	10.7	236,363	69.8	65,952	80.5
Netherlands	161,332	9,336	5,867	339.5		815	3.8	6,587	13	4.1	4,686	09.0	29,404	81.8
Spain	848,324	18,101	12,423	265.1		1,932	1.5	32,688	126	3.9	150,376	17.7	53,521	93.7
Switzerland	58,881	6,809	1,172	135.5		95	2.0	2,087	5	3.5	48,400	82.2	8,394	85.7
United Kingdom	564,502	8,393	17,550	260.9		3,377	3.2	46,791	77	8.3	40,400	02.2	0,394	65.7
Officed Kingdom	364,302	0,393	17,550	260.9		3,377	5.2	40,791	- //	0.5				-
Brazil	5,028,444	23,789	27,750	131.3		-3,803	0.6	148,957	729	3.0	4,488,092	89.3	391,395	92.2
Canada	177,730	4,700	2,350	62.1		726	1.3	9,609	16	5.4	149,692	84.2	18,429	89.6
Argentina	856,369	18,800	15,454	339.3		-993	1.8	22,710	484	2.7	684,844	80.0	148,815	82.6
Mexico	804,488	6,330	5,300	41.7		720	0.7	83,096	370	10.3	682,604	84.8	38,788	95.2
Peru	835,662	25,459	2,733	83.3		-197	0.3	33,009	95	4.0	728,216	87.1	74,437	91.1
United States	7,549,246	22,804	55,597	167.9		6,961	0.7	211,968	951	2.8	3,021,252	40.0	4,316,026	42.8
	,,	,	,			-,		,			-,- , -		,,-	-
Australia	27,226	1,048	20	0.8		-5	0.1	897	0	3.3	24,969	91.7	1,360	95.0
India	6,906,151	5,043	70,496	51.5		-8,028	1.0	106,490	964	1.5	5,827,704	84.4	971,957	85.9
Iran	488,236	5,802	4,392	52.2	_~_~	373	0.9	27,888	230	5.7	399,300	81.8	61,048	87.5
Russia	1,253,603	8,550	11,345	77.4		364	0.9	21,939	184	1.8	998,197	79.6	233,467	81.4
Saudi Arabia	338,132	9,726	421	12.1		-47	0.1	4,972	25	1.5	323,769	95.8	9,391	97.2
South Africa	686,891	11,502	1,736	29.1		-177	0.3	17,408	160	2.5	618,771	90.1	50,712	92.6

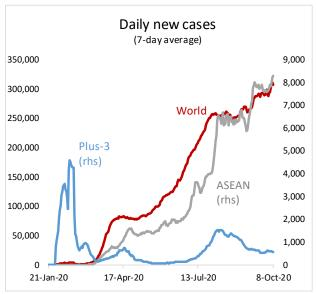
Source: Haver Analytics, sourced from John Hopkins University; AMRO staff calculations.

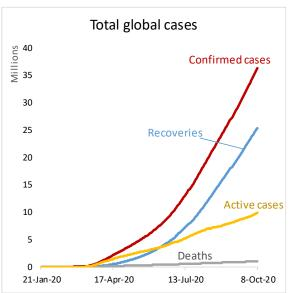
Notes: New cases since previous day. \(\Delta \) refers to percentage change since previous day. Fatality rate measured as deaths per confirmed infections. 1/ Since January 31, 2020.

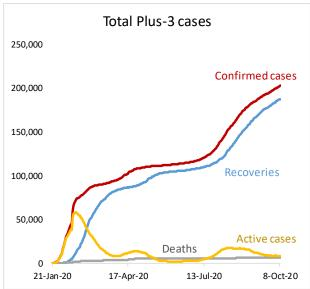
2/ Resolved cases (i.e. non-active cases) to total cases; serves as a proxy for the stage of the cycle.

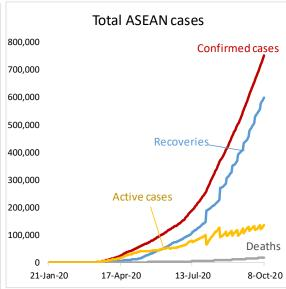


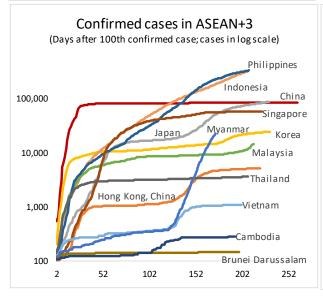
COVID Monitor

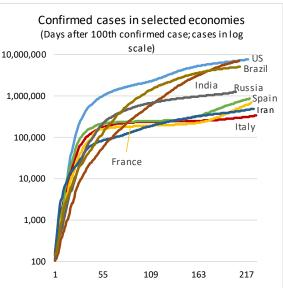












 $Source: Haver\ Analytics, sourced\ from\ John\ Hopkins\ University; AMRO\ staff\ calculations.$