

COVID Monitor

Friday, October 02, 2020

Global Coronavirus Cases						
34,205,755 Total Cases						
23,778,779 Recovered Cases (69.5%)	1,021,763 Deaths (3.0%)					
Active	5,213 e Cases .5%)					

ASEAN+3 Coronavirus Cases							
892,746 Total Cases							
732,472 Recovered Cases (82.0%)	23,734 Deaths (2.7%)						
136, Active (15.	Cases						

Plus-3 Coronavirus Cases						
198,717 Total Cases						
183,247	6,735					
Recovered Cases	Deaths					
(92.2%)	(3.4%)					
8,73	35					
Active (Cases					
(4.49	6)					

ASEAN Coronavirus Cases							
694,029 Total Cases							
549,225 Recovered Cases (79.1%)	3	16,999 Deaths (2.4%)					
	127,805 Active Cases (18.4%)						

Statistics

- **Worldwide** confirmed cases <u>surpassed 34 million yesterday</u>, <u>taking only six days to increase from 33 million</u>. Total fatalities stood at 1.02 million.
- Across the **ASEAN+3 region**, <u>around 8,600 new cases</u> were reported yesterday.
- Total confirmed cases in **Myanmar** surpassed 14,000 yesterday, after it recorded at least 1,000 new infections. It also saw 11 additional deaths, pushing its death toll to 321.
- Indonesia saw <u>around 4,180 daily new infections yesterday</u>, marking the third-straight day of more than 4,000 cases. Another 116 deaths were also reported.
- Total confirmed cases in **the Philippines** <u>surpassed 314,000 yesterday, after it saw close to 2,400 new infections</u>. Total fatalities stood near 5,600.
- Malaysia reported its biggest spike in daily new infections yesterday, when it saw 260 new cases. This was the highest one-day increase since early June. Authorities link these to an outbreak in Sabah, on the island of Borneo. Of the new infections, only 1 was imported.
- Italy recorded <u>nearly 2,550 new infections yesterday</u>, <u>breaching the 2,000-mark for the first</u> time since the end of April. It also saw 24 new deaths, pushing its death toll to nearly 36,000.
- France saw more than 12,000 new infections yesterday, pushing total confirmed cases to above 580,000. The health minister in a speech described the virus transmission as "too fast," and that the situation is still "worsening" in Paris and five other cities.

News

- **US** President <u>Donald Trump</u>, along with his wife, tested positive for the virus, and are now in quarantine. The couple were tested yesterday, after a close aide of the president was confirmed positive for the virus earlier in the day.
- A <u>second vaccine from Russia proved successful in early-stage trials</u>, according to its developer yesterday. The experimental vaccine, called EpiVacCorona, is being developed by Vektor, a state virology research centre based in Siberia.
- In **France**, capital Paris is likely to be moved to the "maximum alert" level as soon as Monday next week, according to its health minister. Two other cities, Marseille and Aix, are already at "maximum alert," the second to the last level before a declaration of state of emergency.
- Indonesia's Kalbe Farma will be distributing in the next few months the antiviral drug remdesivir, which reportedly helps increase the recovery rate from COVID-19. It will be sold locally as Covofir, and each vial will be priced at IDR 3 million (around USD 202).



COVID Monitor

Overview of Confirmed COVID-19 Cases Data as of 1/10/2020

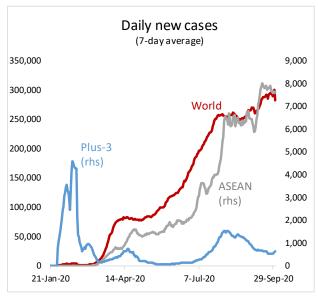
Economy	Total	Cases per 1M	New	New Cases	New Cases	ΔNew Cases	Δ% New	Total	New	Fatality	Total	Recovery	Active	Resolved
Economy	Cases	Population	Cases	per 1M Pop.	(7-day avg) ¹	Minem Cases	Cases	Deaths	Deaths	Rate (%)	Recovered	Rate (%)	Cases	cases (%) ²
Global	34,205,755		237,662			-88,878	0.7	1,021,763	7,602	3.0	23,778,779	69.5	9,405,213	72.5
ASEAN+3	892,746		8,594		~	191	1.0	23,734	191	2.7	732,472	82.0	136,540	72.4
Plus-3	198,717		738		A	. 75	0.4	6,735	6	3.4	183,247	92.2	8,735	84.7
ASEAN	694,029		7,856			116	1.1	16,999	185	2.4	549,225	79.1	127,805	83.1
China	85,424	61	12	0.0	٨	. 3	0.0	4,634	0	5.4	80,596	94.3	194	99.8
Hong Kong, China	5,097	668	10	1.3		. 2	0.2	105	0	2.1	4,837	94.9	155	97.0
Japan	84,244	670	653	5.2	_~~	84	0.8	1,580	5	1.9	76,081	90.3	6,583	92.2
Korea	23,952	460	63	1.2	<u> </u>	-14	0.3	416	1	1.7	21,733	90.7	1,803	92.5
Indonesia	291,182	1,079	4,174	15.5		-110	1.5	10,856	116	3.7	218,487	75.0	61,839	78.8
Malaysia	11,484	346	260	7.8	_^~~~	171	2.3	136	0	1.2	10,014	87.2	1,334	88.4
Philippines	314,079	2,854	2,385	21.7		-6	0.8	5,562	58	1.8	254,223	80.9	54,294	82.7
Singapore	57,784	10,134	19	3.3	~~_	4	0.0	27	0	0.0	57,512	99.5	245	99.6
Thailand	3,575	53	6	0.1		. 1	0.2	59	0	1.7	3,384	94.7	132	96.3
	146	324	0	0.0		. 0	0.0	3	0	2.4	142	07.0	1	00.3
Brunei Darussalam										2.1		97.3		99.3
Cambodia	278	17	1	0.1		. 1	0.4	0	0	0.0	275	98.9	3	98.9
Lao PDR	23	3	0	0.0	~	0	0.0	-	0	0.0	22	95.7	1	95.7
Myanmar	14,383	269	1,010	18.9		62	7.6	321	11	2.2	4156	28.9	9,906	31.1
Vietnam	1,095	11	1	0.0		. 1	0.1	35	0	3.2	1,010	92.2	50	95.4
Belgium	121,059	10,511	2,607	226.4	^ ~/	1,270	2.2	10,023	7	8.3	19,521	16.1	91,515	24.4
France	589,825	9,075	12,918	198.8		701	2.2	31,816	47	5.4	79,578	13.5	478,431	18.9
Germany	295,539	3,562	2,626	31.6		184	0.9	9,509	14	3.2	258,220	87.4	27,810	90.6
Italy	317,409	5,270	2,548	42.3		698	0.9	35,918	24	11.3	228,844	72.1	52,647	83.4
Netherlands	129,283	7,481	3,295	190.7		-73	2.6	6,470	13	5.0	4,111	72.1	29,404	77.3
Spain	778,607	16,613	9,419	201.0	~	-11,503	1.2	31,973	182	4.1	150,376	19.3	53,521	93.1
Switzerland	53,832	6,226	550	63.6		139	1.0	2,074	0	3.9	45,300	84.2	6,458	88.0
United Kingdom	462,775	6,881	6,929	103.0		-188	1.5	46,791	59	10.1	+3,300	04.2	-	-
OTHECO KINGOOTI	.02,773	0,001	0,525	103.0		100	1.5	10,731		10.1				
Brazil	4,847,092	22,931	36,157	171.1		2,744	0.8	144,680	728	3.0	4,299,659	88.7	402,753	91.7
Canada	162,930	4,309	1,823	48.2	_^_	-293	1.1	9,368	22	5.7	138,548	85.0	15,014	90.8
Argentina	765,002	16,794	14,001	307.4		-391	1.9	20,288	3,351	2.7	603,140	78.8	141,574	81.5
Mexico	748,315	5,888	5,099	40.1		46	0.7	78,078	432	10.4	629,630	84.1	40,607	94.6
Peru	814,829	24,824	3,061	93.3		7	0.4	32,463	67	4.0	690,528	84.7	91,838	88.7
United States	7,224,805	21,824	44,394	134.1		1,915	0.6	207,053	853	2.9	2,860,650	39.6	4,157,102	42.5
Australia	27,109	1,044	13	0.5		5	0.0	890	2	3.3	24,786	91.4	1,433	94.7
India	6,394,068	4,669	81,484	59.5		-5,337	1.3	99,773	1,095	1.6	5,273,201	82.5	1,021,094	84.0
Iran	461,044	5,479	3,825	45.5		243	0.8	26,380	211	5.7	383,368	83.2	51,296	88.9
Russia	1,179,634	8,046	8,835	60.3		464	0.8	20,796	166	1.8	960,729	81.4	198,109	83.2
Saudi Arabia	335,097	9,639	492	14.2		. 74	0.1	4,794	26	1.4	319,746	95.4	10,557	96.8
South Africa	676,084	11,321	1,745	29.2		-22	0.3	16,866	132	2.5	609,584	90.2	49,634	92.7

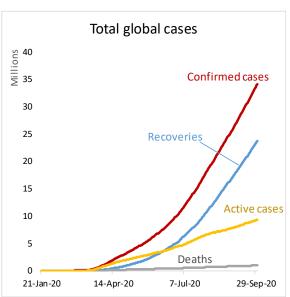
 $Source: Haver\ Analytics, sourced\ from\ John\ Hopkins\ University; AMRO\ staff\ calculations.$

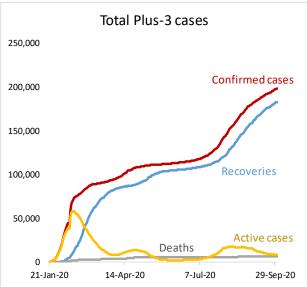
Notes: New cases since previous day. \(\Delta \) refers to percentage change since previous day. Fatality rate measured as deaths per confirmed infections. \(1 \) Since January 31, 2020. \(2 \) Resolved cases (i.e. non-active cases) to total cases; serves as a proxy for the stage of the cycle.

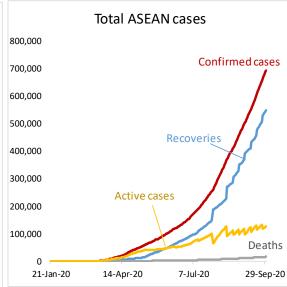


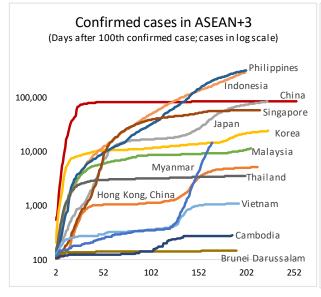
COVID Monitor

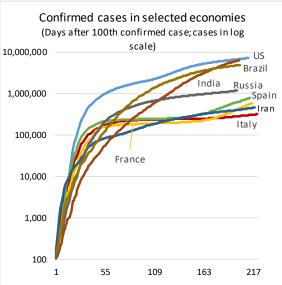












Source: Haver Analytics, sourced from John Hopkins University; AMRO staff calculations.