

COVID Monitor

Wednesday, November 18, 2020

Global Coronavirus Cases							
55,624,562 Total Cases							
35,784,056 Recovered Cases (64.3%)		1,338,106 Deaths (2.4%)					
	18,502,400 Active Cases (33.3%)						

32,457
Deaths
(2.5%)

Plus-3 Coronavirus Cases							
	242,397 Total Cases						
216,372 Recovered Cases (89.3%)		7,133 Deaths (2.9%)					
	18,892 Active Cases (7.8%)						

ASEAN Coronavirus Cases						
	1,070,408 Total Cases					
927,428 Recovered Cases (86.6%)		25,324 Deaths (2.4%)				
	117,656 Active Cases (11.0%)					

Statistics

- **Worldwide** confirmed cases <u>surpassed 55.6 million</u>, with another 600,000 confirmed cases added in a day.
- 9,761 new <u>cases</u> were reported across the **ASEAN+3 region** yesterday, including more than 1,000 each in **Malaysia** and the **Philippines** and more than 1,500 in **Myanmar**.
- Following a weekend slump, **Japan** reported 1,690 new cases, a level similar to the previous week.
- **Korea** confirmed another <u>increase in cases and reported a three-month high of 313 new</u> infections. Total confirmed cases stand at 29,311.
- France reported an increase of close to 45,500 cases yesterday. The number of <u>confirmed</u> <u>cases in total passed the 2 million mark</u>, surpassing Russia as the country with the 4th highest number of confirmed cases worldwide. It also added 1,215 new deaths, the highest increase since April.

News

- In Japan, the <u>coronavirus alert level for Hokkaido's capital Sapporo has been raised</u> to level 4 out of 5. Residents will be encouraged to go out only for essential tasks. <u>Tokyo metro region</u> is likely to raise its alert level tomorrow.
- To contain a new cluster of Covid-19 cases, the **Australian** state of <u>South Australia has</u> announced a six-day lockdown, closing schools, restaurants and cafes, and enforcing a stayhome order. The cluster of at least 22 cases is linked to a cleaner at a quarantine hotel.
- The <u>Dolly Parton COVID-19 Research Fund partly funded Moderna's Covid-19 vaccine mRNA-1273</u>. The country music legend donated US\$ 1 million in April to the Vanderbilt University Medical Center toward coronavirus research efforts.



COVID Monitor

Overview of Confirmed COVID-19 Cases Data as of 17/11/2020

	Total	Cases per 1M	New	New Cases per	New Cases		Δ% New	Total	New	Fatality	Total	Recovery	Active	Resolved cases
Economy	Cases	Population	Cases	1M Pop.	(7-day avg) ¹	ΔNew Cases	Cases	Deaths	Deaths	Rate (%)	Recovered	Rate (%)	Cases	(%) ²
Global	55,624,562	Гораластоп	602,624	2	(7 du) dig/	66,631	1.1	1,338,106	10,878	2.4	35,784,056	64.3	18,502,400	66.7
ASEAN+3	1,312,805		9,761			1,012	0.7	32,457	165	2.5	1,143,800	87.1	136,548	66.7
Plus-3	242,397		2,016		1	819	0.8	7.133	14	2.9	216,372	89.3	18,892	89.6
ASEAN	1,070,408		7,745			193	0.7	25,324	151	2.4	927,428	86.6	117,656	88.9
7.02.11	1,070,100		,,, .5			133	0.7	25,52 1	131		327,120	00.0	117,050	00.5
China	86,369	61	9	0.0	A	5	0.0	4,634	0	5.4	81,409	94.3	326	99.6
Hong Kong, China	5,470	716	4	0.5	-	4	0.1	108	0	2.0	5,212	95.3	150	97.3
Japan	121,247	964	1,690	13.4	بحب	744	1.4	1,895	12	1.6	103,778	85.6	15,574	87.2
Korea	29,311	563	313	6.0		84	1.1	496	2	1.7	25,973	88.6	2,842	90.3
					-	,								
Indonesia	474,455	1,758	3,807	14.1		272	0.8	15,393	97	3.2	398,636	84.0	60,426	87.3
Malaysia	49,730	1,497	1,210	36.4		107	2.5	318	5	0.6	36,624	73.6	12,788	74.3
Philippines	410,718	3,732	1,144	10.4		-592	0.3	7,862	23	1.9	374,543	91.2	28,313	93.1
Singapore	58,130	10,195	6	1.1		. 1	0.0	28	0	0.0	58,039	99.8	63	99.9
Thailand	3,880	57	2	0.0		1	0.1	60	0	1.5	3,729	96.1	91	97.7
Brunei Darussalam	148	328	0	0.0	٨	. 0	0.0	3	0	2.0	145	98.0	0	100.0
Cambodia	304	18	1	0.1	, de	. 0	0.3	0	0	0.0	291	95.7	13	95.7
Lao PDR	25	3	1	0.1	M -	. 1	4.2	0	0	0.0	23	92.0	2	92.0
Myanmar	71,730	1,344	1,569	29.4		402	2.2	1625	26	2.3	54274	75.7	15,831	77.9
Vietnam	1,288	13	5	0.1	~ · · · · · ·	. 3	0.4	35	0	2.7	1,124	87.3	129	90.0
Belgium	540,605	46,940	2,734	237.4	^	802	0.5	14,839	223	2.7	-	-	-	-
France	2,038,050	31,358	45,498	700.0	^	36,426	2.3	45,946	1,215	2.3	-	-	-	-
Germany	843,757	10,169	26,231	316.1	_~	11,651	3.2	13,138	305	1.6	537,347	63.7	293,272	65.2
Italy	1,238,072	20,555	32,191	534.4		4,839	2.7	46,464	731	3.8	457,798	37.0	733,810	40.7
Netherlands	464,205	26,862	11,504	665.7	^	6,674	2.5	8,689	159	1.9	-	-	-	-
Spain	1,510,023	32,220	13,159	280.8	_~^	-25,114	0.9	41,688	435	2.8	150,376	10.0	53,521	96.5
Switzerland	274,534	31,749	4,560	527.4		-8,279	1.7	3,664	128	1.3	169,100	61.6	101,770	62.9
United Kingdom	1,414,359	21,030	23,678	352.1		2,315	1.7	52,839	692	3.7	-	-	-	-
p 1	5 044 750	27.050	25 204	467.0	, more	24.022	0.5	155 500	505	2.0	5 250 200	20.5	205 750	02.5
Brazil	5,911,758	27,968	35,294	167.0		21,923 -1,599	0.6	166,699	685	2.8 3.6	5,358,299	90.6	386,760	93.5
Canada	309,877 1,329,005	8,195	4,428	117.1			1.4 0.8	11,136	61 379		248,859	80.3	49,882	83.9
Argentina Mexico		29,176	10,621 1,757	233.2 13.8		2,728	0.8	36,106 99,026	165	2.7 9.8	1,148,833 824,355	86.4 81.5	144,066 154,176	89.2 84.8
Peru	1,011,153 938,268	7,956 28,585	1,757	38.3		-1,117	0.2	35,271	40	3.8	867,306	92.4	35,691	96.2
United States	11,306,260	34,153	1,257	464.4		-11,750	1.4	247,604	1,461	2.2	4,293,640	38.0	6,765,016	40.2
United States	11,500,200	54,155	155,757	404.4		-11,/30	1.4	247,604	1,401	2.2	4,293,040	36.0	6,765,016	40.2
Australia	27,777	1,069	19	0.7	۸ ۸	. 10	0.1	907	0	3.3	25,505	91.8	1,365	95.1
India	8,912,907	6,508	39,366	28.7		10,952	0.4	130,993	490	1.5	8,335,109	93.5	446,805	95.0
Iran	788,473	9,370	13,352	158.7		299	1.7	42,461	482	5.4	570,774	72.4	175,238	77.8
Russia	1,954,912	13,333	22,201	151.4		-361	1.1	33,619	435	1.7	1,465,051	74.9	456,242	76.7
Saudi Arabia	353,918	10,181	362	10.4		61	0.1	5,692	16	1.6	341,104	96.4	7,122	98.0
South Africa	754,256	12,630	1,987	33.3		742	0.3	20,432	118	2.7	696,820	92.4	37,004	95.1

Source: Haver Analytics, sourced from Johns Hopkins University; AMRO staff calculations.

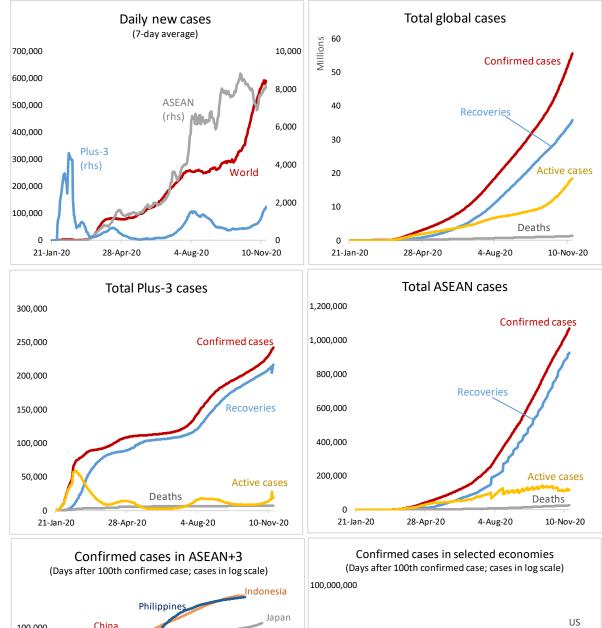
Notes: New cases since previous day. \(\Delta \) refers to percentage change since previous day. Fatality rate measured as deaths per confirmed infections.

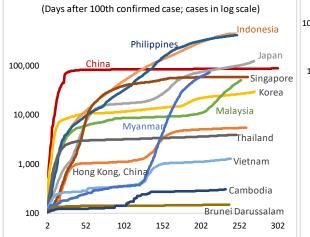
1/ Since January 31, 2020.

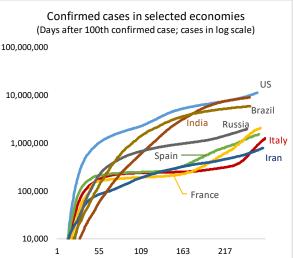
2/ Resolved cases (i.e. non-active cases) to total cases; serves as a proxy for the stage of the cycle.



COVID Monitor







 $Source: Haver\ Analytics, sourced\ from\ Johns\ Hopkins\ University; AMRO\ staff\ calculations.$