

COVID Monitor

Wednesday, November 04, 2020

Global Coronavirus Cases							
47,405,395 Total Cases							
31,609,242	1,213,735						
Recovered Cases	Deaths						
(66.7%)	(2.6%)						
14,582	,418						
Active 0	ases						

ASEAN+3 Coronavirus Cases							
1,180 Total	•						
1,028,504 Recovered Cases (87.1%)	30,166 Deaths (2.6%)						
122, Active (10.	Cases						

Plus-3 Coronavirus Cases								
	,666 Cases							
203,915 Recovered Cases (92.0%)	7,007 Deaths (3.2%)							
Active	744 e Cases 8%)							

ASEAN Coronavirus Cases							
959,232 Total Cases							
824,589 Recovered Cases (86.0%)	23,159 Deaths (2.4%)						
111,484 Active Cases (11.6%)							

Statistics

- **Worldwide** confirmed cases <u>surpassed 47 million yesterday</u>, with the latest million cases added after three days. Global deaths climbed above 1.21 million.
- In the **ASEAN+3** region, <u>around 8,000 new infections were reported, slightly higher</u> than the previous day's figure.
- New infections in **Myanmar** <u>reached around 1,200 yesterday, declining slightly</u> from the previous day. Total confirmed cases have surpassed 55,500.
- Korea saw 118 new infections yesterday, up from the previous day's figure of 75, and breaking a two-day streak of daily new cases below 100. Of the new cases, 20 were imported.
- Indonesia reported <u>nearly 3,000 new infections yesterday</u>, an uptick from the previous day, and pushing total confirmed cases to above 418,000. It also saw at least 100 additional deaths, taking the death toll to nearly 14,150.
- New infections in Malaysia <u>surpassed 1,000 yesterday</u>, an increase from the previous day, and <u>taking its total confirmed tally to above 34,000</u>. Of the new cases, fourteen were imported. The state of Sabah accounted for more than half of yesterday's new infections.
- France saw a new spike in COVID-19 deaths yesterday, with at least 850 new fatalities. This was the highest daily death count since the middle of April. Its death toll reached above 38,200—the seventh highest in the world.

News

- **Germany** is reportedly starting to scout <u>trade fair halls</u>, <u>exhibition centres</u>, <u>and airport terminals to be used as potential mass vaccination centres</u>. Authorities have given its states until November 10 to provide the addresses of 60 proposed facilities that could be central vaccination centres. Germany is expecting the first vaccine to be available early next year.
- European economies are <u>strengthening their COVID-19 restrictions</u>. Netherlands imposed new measures yesterday, including <u>a ban on public meetings</u> of more than two people. Italy is reportedly designing tougher measures, including a <u>nationwide nightly curfew and the closure of museums and exhibitions</u>. Greece has also expanded its nightly curfew, and yesterday <u>shut its restaurants</u>, <u>bars</u>, and <u>museums for one month</u>.
- **Brazil**'s health regulator yesterday <u>authorized the resumption</u> of **US** company Johnson & Johnson's <u>trials for its experimental COVID-19 vaccine</u>. The US company's trial has been suspended since October 12, so that a safety panel could investigate the unexplained illness of one participant involved in its 60,000-person Phase Three study.



COVID Monitor

Overview of Confirmed COVID-19 Cases Data as of 3/11/2020

-	Total	Cases per 1M	New	New Cases	New Cases	ΔNew	Δ% New	Total	New	Fatality	Total	Recovery	Active	Resolved
Economy	Cases	Population	Cases	per 1M Pop.	(7-day avg) ¹	Cases	Cases	Deaths	Deaths	Rate (%)	Recovered	Rate (%)	Cases	cases (%) ²
Global	47,405,395		535,001			173,839	1.1	1,213,735	7,554	2.6	31,609,242	66.7	14,582,418	69.2
ASEAN+3	1,180,898		8,033		*****	451	0.7	30,166	197	2.6	1,028,504	87.1	122,228	69.2
Plus-3	221,666		1,022		A	404	0.5	7,007	9	3.2	203,915	92.0	10,744	89.6
ASEAN	959,232		7,011			47	0.7	23,159	188	2.4	824,589	86.0	111,484	88.9
China	86,087	61	17	0.0	^	-32	0.0	4,634	0	5.4	81,057	94.2	396	99.5
Hong Kong, China	5,345	700	9	1.2		3	0.2	105	0	2.0	5,109	95.6	131	97.5
Japan	103,309	821	878	7.0	_~~	390	0.9	1,794	7	1.7	93,133	90.1	8,382	91.9
Korea	26,925	517	118	2.3	1	43	0.4	474	2	1.8	24,616	91.4	1,835	93.2
					-									
Indonesia	418,375	1,550	2,973	11.0		355	0.7	14,146	102	3.4	349,497	83.5	54,732	86.9
Malaysia	34,393	1,035	1,054	31.7		220	3.2	263	12	0.8	23,995	69.8	10,135	70.5
Philippines	387,161	3,518	1,761	16.0		-526	0.5	7,318	49	1.9	348,967	90.1	30,876	92.0
Singapore	58,029	10,177	9	1.6	_~~_	8	0.0	28	0	0.0	57,937	99.8	64	99.9
Thailand	3,804	56	7	0.1		-3	0.2	59	0	1.6	3,612	95.0	133	96.5
Brunei Darussalam	148	328	0	0.0		0	0.0	3	0	2.0	143	96.6	2	98.6
Cambodia	292	17	0	0.0		0	0.0	0	0	0.0	283	96.9	9	96.9
Lao PDR	292	3	0	0.0		0	0.0	0	0	0.0	283	95.8	1	95.8
Myanmar	55,804	1,045	1,197	22.4		-5	2.2	1307	25	2.3	39063	70.0	15,434	72.3
Vietnam	1,202	1,043	1,197	0.1	1	-3 -2	0.8	35	0	2.5	1,069	88.9	15,434	91.8
vietilalli	1,202	12	10	0.1		-2	0.0	33	U	2.9	1,009	00.3	30	91.0
Belgium	452,541	39,293	5,186	450.3		-1,151	1.2	12,126	268	2.7	-	-	-	_
France	1,461,391	22,485	42,065	647.2		42,065	3.0	37,141	-	2.5	-	-	-	_
Germany	577,131	6,955	7,533	90.8		-10,005	1.3	10,717	48	1.9	373,391	64.7	193,023	66.6
Italy	759,829	12,615	28,241	468.9		5,988	3.9	39,412	353	5.2	302,275	39.8	418,142	45.0
Netherlands	382,440	22,131	14,293	827.1		12,497	3.9	7,640	177	2.0	-	-	-	-
Spain	1,259,366	26,872	18,669	398.3		-36,350	1.5	36,495	238	2.9	150,376	11.9	53,521	95.8
Switzerland	182,303	21,083	6,126	708.5		-15,800	3.5	2,471	67	1.4	83,400	45.7	96,432	47.1
United Kingdom	1,077,099	16,015	23,235	345.5	^	7,425	2.2	47,340	487	4.4		-		-
_														
Brazil	5,566,049	26,332	11,843	56.0		3,342	0.2	160,496	243	2.9	5,060,697	90.9	344,856	93.8
Canada	247,916	6,556	4,738	125.3	_~_^	1,209	1.9	10,334	72	4.2	206,691	83.4	30,891	87.5
Argentina	1,195,276	26,240	12,145	266.6		2,547	1.0	32,052	429	2.7	1,009,278	84.4	153,946	87.1
Mexico	938,405	7,384	5,250	41.3		1,487	0.6	92,593	493	9.9	803,086	85.6	42,726	95.4
Peru	902,503	27,495	0	0.0		0	0.0	34,476	0	3.8	830,612	92.0	37,415	95.9
United States	9,307,381	28,115	90,589	273.6	_~~	8,011	1.0	231,674	1,063	2.5	3,705,130	39.8	5,370,577	42.3
Australia	27,622	1,063	12	0.5	~~~	3	0.0	907	0	3.3	25,407	92.0	1,308	95.3
India	8,313,876	6,070	46,253	33.8		7,943	0.6	123,611	514	1.5	7,656,478	92.1	533,787	93.6
Iran	637,712	7,578	8,932	106.1	بمسمد	643	1.4	36,160	422	5.7	495,473	77.7	106,079	83.4
Russia	1,661,096	11,329	18,431	125.7		414	1.1	28,611	347	1.7	1,244,012	74.9	388,473	76.6
Saudi Arabia	348,510	10,025	473	13.6		92	0.1	5,456	19	1.6	335,153	96.2	7,901	97.7
South Africa	728,836	12,204	1,241	20.8	$\overline{}$	469	0.2	19,539	74	2.7	659,259	90.5	50,038	93.1

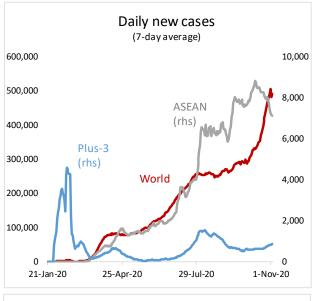
Source: Haver Analytics, sourced from Johns Hopkins University; AMRO staff calculations.

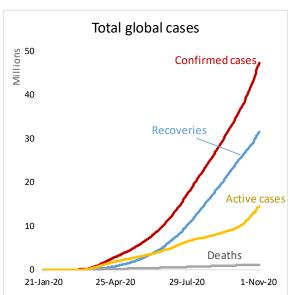
Notes: New cases since previous day. A% refers to percentage change since previous day. Fatality rate measured as deaths per confirmed infections.

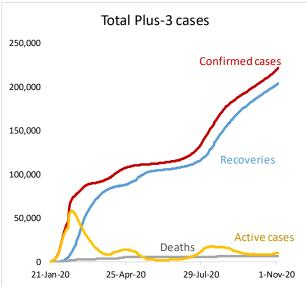
^{2/} Resolved cases (i.e. non-active cases) to total cases; serves as a proxy for the stage of the cycle.

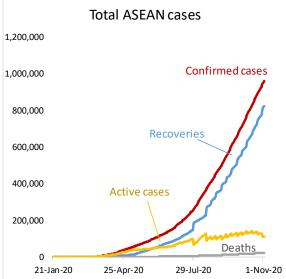


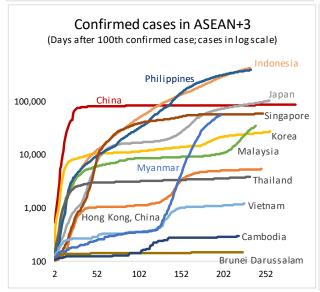
COVID Monitor

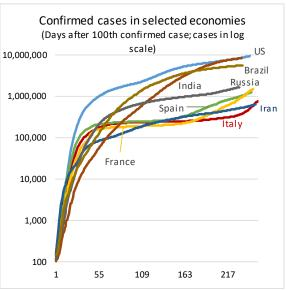












 $Source: Haver\ Analytics, sourced\ from\ Johns\ Hopkins\ University; AMRO\ staff\ calculations.$