

### **COVID Monitor**

#### Thursday, November 12, 2020

Global Coronavirus Cases									
52,127,695 Total Cases									
33,926,351 Recovered Cases (65.1%)	1,284,457 Deaths (2.5%)								
Activ	L6,888 e Cases 5%)								

ASEAN+3 Coronavirus Cases								
1,252,186 Total Cases								
1,094,326 Recovered Cases (87.4%)	31,530 Deaths (2.5%)							
Active	,330 : Cases .1%)							

Plus-3 Coronavirus Cases									
231,659 Total Cases									
210,296 Recovered Cases (90.8%)	7,076 Deaths (3.1%)								
14,2 Active ( (6.2)	Cases								

ASEAN Coronavirus Cases							
1,020,527 Total Cases							
884,030 Recovered Cases (86.6%)	24,454 Deaths (2.4%)						
112, Active (11.0	Cases						

#### **Statistics**

- Worldwide confirmed cases <u>surpassed 52 million yesterday</u>, after more than 670,000 new cases were reported globally. Total deaths reached 1.28 million.
- In the **ASEAN+3 region**, more than 9,200 new infections were reported yesterday.
- China saw 15 new infections yesterday, down from the previous day's figure of 17. Of the new cases, one was a local infection in Tianjin. The rest of the new cases were imported.
- New cases in **Korea** <u>reached 143</u> <u>yesterday, marking the fifth-straight day of new infections</u> above 100. Of the new cases, 15 were imported. Total confirmed cases neared 28,000.
- <u>Total confirmed cases</u> in **Myanmar** <u>surpassed 64,000 yesterday</u>, after it reported around 1,200 new infections. The death toll also reached 1,480 after 19 new fatalities.
- New infections in Malaysia <u>eased for the second day yesterday, when it reported 822 new</u> infections. Total confirmed cases increased to more than 42,800, while deaths reached 302.
- <u>Total infections</u> in **Italy** <u>topped 1 million yesterday</u>, when it reported nearly 33,000 new cases. It also saw more than 600 new deaths, the highest single-day increase since April.
- Iran <u>set record-highs for both new cases and new deaths yesterday</u>, when it saw 11,780 new infections, along with 462 new deaths. This pushed its total confirmed cases to more than 715,000, while deaths have breached 39,600.

#### News

- **Brazil**'s health regulator yesterday <u>allowed the resumption of late-stage trials for **China**'s Sinovac vaccine</u>, after initially suspending these last Monday, November 9. The death of one study subject was found to be unrelated to the trials.
- The <u>vaccine candidate</u> of **US** biotech company Moderna is expected to <u>show "a similar</u> <u>degree of efficacy" to the one being developed by BioNTech and Pfizer</u>, according to top US infectious diseases expert Dr. Anthony Fauci. Early data on the BioNTech-Pfizer vaccine showed a 90 percent efficacy. Moderna is expected to announce its results soon.
- Russia yesterday reported that <u>its Sputnik V vaccine is 92 percent effective</u>, according to the <u>results of interim trials</u>. This came after 20 confirmed cases in its first 16,000 trial participants were observed. Sputnik V trials are expected to continue for six months. On the other hand, trials of Russia's second vaccine, developed by the Vector Institute, are expected to commence on Sunday, November 15.

Due to a holiday tomorrow, the Covid Monitor will resume on Monday, November 16.



# **COVID Monitor**

Overview of Confirmed COVID-19 Cases Data as of 11/11/2020

Economy	Total	Cases per 1M	New	New Cases	New Cases	ΔNew	Δ% New	Total	New	Fatality	Total	Recovery	Active	Resolved
	Cases	Population	Cases	per 1M Pop.	(7-day avg) <sup>1</sup>	Cases	Cases	Deaths	Deaths	Rate (%)	Recovered	Rate (%)	Cases	cases (%) <sup>2</sup>
Global	52,127,695		670,920			132,848	1.3	1,284,457	12,363	2.5	33,926,351	65.1	16,916,888	67.5
ASEAN+3	1,252,186		9,221			516	0.7	31,530	152	2.5	1,094,326	87.4	126,330	67.5
Plus-3	231,659		1,700		٠	232	0.7	7,076	7	3.1	210,296	90.8	14,287	89.9
ASEAN	1,020,527		7,521			284	0.7	24,454	145	2.4	884,030	86.6	112,043	89.2
China	86,299	61	15	0.0	A	-2	0.0	4,634	0	5.4	81,246	94.1	419	99.5
Hong Kong, China	5,407	708	18	2.4		9	0.3	108	0	2.0	5,159	95.4	140	97.4
Japan	112,011	891	1,524	12.1		228	1.4	1,847	7	1.6	98,487	87.9	11,677	89.6
Korea	27,942	537	143	2.7	<u></u>	-3	0.5	487	0	1.7	25,404	90.9	2,051	92.7
nores	27,512	33,	2.10	2			0.5			2.7	23, 10 1	30.3	2,001	32.7
Indonesia	448,118	1,661	3,770	14.0		-9	0.8	14,836	75	3.3	378,982	84.6	54,300	87.9
Malaysia	42,872	1,291	822	24.7		-47	2.0	302	2	0.7	31,073	72.5	11,497	73.2
Philippines	401,416	3,648	1,667	15.1		367	0.4	7,710	49	1.9	362,217	90.2	31,489	92.2
Singapore	58,091	10,188	18	3.2	_^~_	9	0.0	28	0	0.0	57,990	99.8	73	99.9
Thailand	3,852	57	5	0.1		2	0.1	60	0	1.6	3,693	95.9	99	97.4
Brunei Darussalam	148	328	0	0.0		0	0.0	3	0	2.0	145	98.0	0	100.0
Cambodia	301	18	1	0.1		1	0.3	0	0	0.0	288	95.7	13	95.7
Lao PDR	24	3	0	0.0		0	0.0	0	0	0.0	23	95.8	1	95.8
Myanmar	64,453	1,207	1,212	22.7		-54	1.9	1480	19	2.3	48532	75.3	14,441	77.6
Vietnam	1,252	13	26	0.3		15	2.1	35	0	2.8	1,087	86.8	130	89.6
Belgium	515,391	44,750	7,916	687.3	^	3,623	1.6	13,758	197	2.7	-	-	-	-
France	1,867,721	28,737	57,068	878.1		57,068	3.2	42,215	1,537	2.3	-	-	-	-
Germany	738,094	8,895	22,401	270.0		-4,146	3.1	11,994	213	1.6	460,504	62.4	265,596	64.0
Italy	1,028,424	17,074	32,961	547.2		-2,129	3.3	42,953	623	4.2	372,113	36.2	613,358	40.4
Netherlands	431,696	24,981	12,284	710.8	^	7,617	2.9	8,286	145	1.9	-	-	-	-
Spain	1,417,709	30,250	36,491	778.6		36,491	2.6	40,105	760	2.8	150,376	10.6	53,521	96.2
Switzerland	243,472	28,157	8,270	956.4		2,290	3.5	3,113	100	1.3	130,000	53.4	110,359	54.7
United Kingdom	1,260,198	18,738	26,423	392.9	^	6,011	2.1	50,457	687	4.0	-	-	-	-
Brazil	5,747,660	27,192	48,655	230.2		24,682	0.9	163,368	566	2.8	5,222,937	90.9	361,355	93.7
Canada	280,462	7,417	3,983	105.3		-462	1.4	10,748	55	3.8	226,826	80.9	42,888	84.7
Argentina	1,273,356	27,955	10,880	238.9		-1,097	0.9	34,531	348	2.7	1,081,897	85.0	156,928	87.7
Mexico	986,177	7,760	7,646	60.2		-3,060	0.8	96,430	588	9.8	824,355	83.6	65,392	93.4
Peru	925,431	28,194	1,904	58.0		710	0.2	34,992	49	3.8	850,670	91.9	39,769	95.7
United States	10,353,940	31,276	147,834	446.6	<u></u>	7,246	1.4	240,781	2,115	2.3	3,997,175	38.6	6,115,984	40.9
Australia	27,675	1,065	4	0.2	~~	2	0.0	907	0	3.3	25,455	92.0	1,313	95.3
India	8,683,916	6,341	47,905	35.0		3,624	0.6	128,121	550	1.5	8,066,501	92.9	489,294	94.4
Iran	715,068	8,498	11,780	140.0		1,441	1.7	39,664	462	5.5	536,105	75.0	139,299	80.5
Russia	1,822,345	12,429	19,583	133.6		-1,182	1.1	31,326	427	1.7	1,360,049	74.6	430,970	76.4
Saudi Arabia	351,849	10,121	394	11.3		-77	0.1	5,590	14	1.6	338,702	96.3	7,557	97.9
South Africa	742.394	12.431	2.140	35.8		411	0.3	20.011	60	2.7	686,458	92.5	35.925	95.2

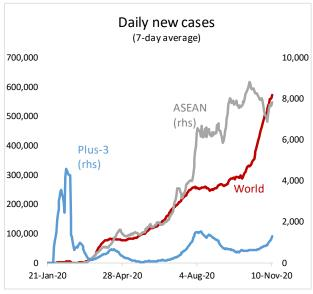
Source: Haver Analytics, sourced from Johns Hopkins University; AMRO staff calculations.

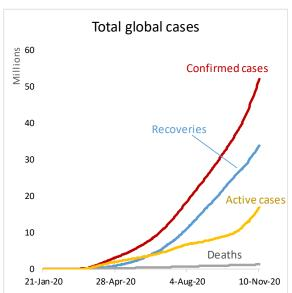
Notes: New cases since previous day. \( \Delta \), frefers to percentage change since previous day. Fatality rate measured as deaths per confirmed infections. 1/ Since January 31, 2020.

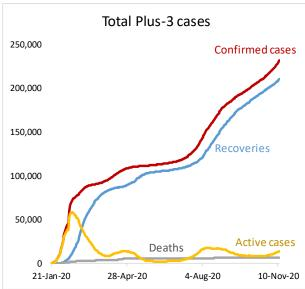
2/ Resolved cases (i.e. non-active cases) to total cases; serves as a proxy for the stage of the cycle.

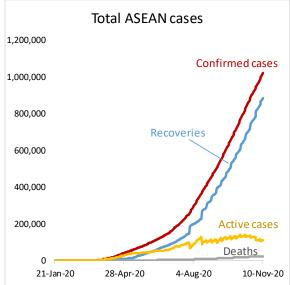


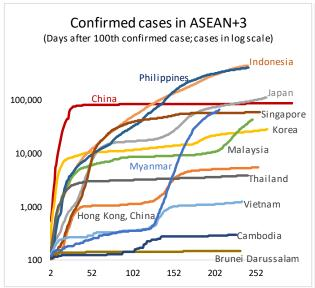
## **COVID Monitor**

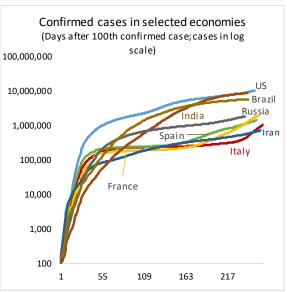












 $Source: Haver\ Analytics, sourced\ from\ Johns\ Hopkins\ University; AMRO\ staff\ calculations.$